Integrating the Healthcare Enterprise



IHE Laboratory (LAB) Technical Framework

Volume 2x LAB TF-2x Appendices

10

5

15

20

Revision 5.0 - Final Text November 08, 2013

Copyright © 2013: IHE International, Inc.

CONTENTS

25

 Appendix A: Relationship between Transactions, Messages, Events Appendix B: Implementation Notes for POCT1-A DML B.1 IHE usages for DML B.2 Conversations and Topics B.3 Characteristics of DML Messages B.4 Main Data Types in DML for Transactions LAB-30 and LAB-31 	
 B.1 IHE usages for DML. B.2 Conversations and Topics	
 B.3 Characteristics of DML Messages B.4 Main Data Types in DML for Transactions LAB-30 and LAB-31 	
B.4 Main Data Types in DML for Transactions LAB-30 and LAB-31	
B.4 Main Data Types in DML for Transactions LAB-30 and LAB-31	
Appendix C: Common HL7 Message Segments for IHE LAB TF	
C.1 MSH – Message Header Segment	
C.2 NTE – Notes and Comment Segment	21
35 C.3 PID – Patient Identification Segment	<i>L</i> I
C.4 PV1 – Patient Visit Segment	
C.5 ORC – Common Order Segment	
C.6 TQ1 – Timing Quantity Segment	
C.7 SPM – Specimen Segment	
40 C.8 SAC – Container Detail Segment	
C.9 OBX - Observation/Result Segment	
C.10 Correlations of Status between ORC, OBR, OBX	
C.10.1 Semantics of the Main Status Code Associations	
C.10.2 Status Transition Diagrams	
45 C.10.2.1 ORC-5: Order Status	
C.10.2.2 OBR-25: Order Result Status	
C.10.2.3 OBX-11: Observation Result Status	
C.10.3 Relationship between the 3 Status Fields	55
C.11 Microbiology Reporting Rules	
50 C.11.1 Principle	
C.11.2 Culture Results	
C.11.2.1 Definition	
C.11.2.2 An Example	
C.11.2.3 OBX-3 Observation Identifier	
55 C.11.2.4 OBX-4 Observation Sub-ID	
C.11.2.5 OBX-5 Observation Value	
C.11.3 Antimicrobial Sensitivities Results	60
C.11.3.1 Definition	60
C.11.3.2 An Example	60
60 C.11.3.3 OBR-26 Parent Result	
C.11.3.4 OBR-29 Parent	
C.11.3.5 OBX-3 Observation Identifier	63
C.11.3.6 OBX-5 Observation Value	63
C.11.3.7 OBX-8 Abnormal Flags	63
65 C.12 QAK – Query Acknowledgment Segment	
C.13 MFI – Master File Identification Segment	
C.14 MFE – Master File Entry Segment	66

Appendix A: Relationship between Transactions, Messages, Events

70 The following tables list all the combinations of message types and trigger events that can be used by each Transaction in the IHE Laboratory Framework.

OML, ORL, ORU and OUL message types use a primary trigger event stored in second component of MSH-9, which describes the message structure (O21, O22, O33, O34, O35, O36, R01, R22, R23), and a secondary trigger event stored in ORC-1 (Order Control), which actually is the real world trigger event. The "Event type" solumn is formatted "mimory uppt/secondary.

75 is the real world trigger event. The "Event type" column is formatted "primary event/secondary event". For these, the "Event type" column is formatted: primary event/secondary event.

For ORU and OUL message types the content of the field OBR-25 (Results Status) gives a precision on the global status of the results of the order. The values of this field are shown in an additional column in the tables for transaction LAB-3 and LAB-5.

80

Transaction definition	Message type	Trigger event	Event type	HL-7 Ver2.5
Placing a new order (OP -> OF)	OML	Laboratory Order Message (Battery Centric)	O21/NW	Chapter 4
		Laboratory Order for multiple orders related to a single specimen	O33/NW	
		Laboratory Order for multiple orders related to a single container of a specimen	O35/NW	
Application response to a new order	ORL	General laboratory order response message to any OML	O22/OK O22/UA	
message (OF -> OP)		Laboratory order response message to a multiple order related to a single specimen OML	O34/OK O34/UA	
		Laboratory order response message to a single container of a specimen OML	O36/OK O36/UA	
Order or battery canceled by Order	OML	Laboratory Order Message (Battery Centric)	O21/OC	
Filler (OF -> OP)		Laboratory Order for multiple orders related to a single specimen	O33/OC	
		Laboratory Order for multiple orders related to a single container of a specimen	O35/OC	
Order Placer application response	ORL	General laboratory order response message to any OML	O22/OK O22/UA	
to order or battery canceled by Order Filler		Laboratory order response message to a multiple order related to a single specimen OML	O34/OK O34/UA	
(OP -> OF)		Laboratory order response message to a single container of a specimen OML	O36/OK O36/UA	
Status Changed (OF -> OP)	OML	Laboratory Order Message (Battery Centric)	O21/SC	
		Laboratory Order for multiple orders related to a single specimen	O33/SC	
		Laboratory Order for multiple orders related to a single container of a specimen	O35/SC	

Transaction LAB-1: Placer Order Management

Transaction definition	Message type	Trigger event	Event type	HL-7 Ver2.5
Application response to a status changes	ORL	General laboratory order response message to any OML	O22/OK O22/UA	
(OP -> OF)		Laboratory order response message to a multiple order related to a single specimen OML	O34/OK O34/UA	
		Laboratory order response message to a single container of a specimen OML	O36/OK O36/UA	
Order service replace request by Order	OML	Laboratory Order Message (Battery Centric)	O21/RP	
Placer (OP -> OF)		Laboratory Order for multiple orders related to a single specimen	O33/RP	
		Laboratory Order for multiple orders related to a single container of a specimen	O35/RP	
Order Filler application response	ORL	General laboratory order response message to any OML	O22/RQ O22/UM	
to order service replace request by Order Placer (OF ->		Laboratory order response message to a multiple order related to a single specimen OML	O34/RQ O34/UM	
OP)		Laboratory order response message to a single container of a specimen OML	O36/RQ O36/UM	
Order replaced by Order Filler	OML	Laboratory Order Message (Battery Centric)	O21/RU	
(OF -> OP)		Laboratory Order for multiple orders related to a single specimen	O33/RU	
		Laboratory Order for multiple orders related to a single container of a specimen	O35/RU	
Order placer application response	ORL	General laboratory order response message to any OML	O22/RQ O22/UM	
to order replaced by Order Filler (OP -> OF)		Laboratory order response message to a multiple order related to a single specimen OML	O34/RQ O34/UM	
		Laboratory order response message to a single container of a specimen OML	O36/RQ O36/UM	
Cancel order request by Order Placer (OP -	OML	Laboratory Order Message (Battery Centric)	O21/CA	
> OF)		Laboratory Order for multiple orders related to a single specimen	O33/CA	
		Laboratory Order for multiple orders related to a single container of a specimen	O35/CA	
Order Filler application response	ORL	General laboratory order response message to any OML	O22/CR O22/UC	
to cancel request by Order Placer (OF ->		Laboratory order response message to a multiple order related to a single specimen OML	O34/CR O34/UC	
OP)		Laboratory order response message to a single container of a specimen OML	O36/CR O36/UC	

Transaction definition	Message type	Trigger event	Event type	HL-7 Ver2.5
Send order / service number request	OML	Laboratory Order Message (Battery Centric)	O21/SN	Chapter 4
(OF -> OP)		Laboratory Order for multiple orders related to a single specimen	O33/SN	
		Laboratory Order for multiple orders related to a single container of a specimen	O35/SN	
Acknowledgement to order / service number	ORL	General laboratory order response message to any OML	O22/NA or O22/UA	
request (OP -> OF)		Laboratory order response message to a multiple order related to a single specimen OML	O34/NA or O34/UA	
		Laboratory order response message to a single container of a specimen OML	O36/NA or O36/UA	

Transaction LAB-2: Filler Order Management

85 Transaction LAB-3: Order Results Management

Transaction definition	Message type	Trigger event	Event type	OBR- 25 status	HL-7 Ver2.5
Reception of specimen(s)	OUL	Unsolicited specimen centered observation message	R22/SC	Ι	Chapter 7
(no results available, procedure incomplete)	ORU	Unsolicited order centered observation message	R01/SC	Ι	
Some or all of the results available	OUL	Unsolicited specimen centered observation message	R22/SC	R	
Not validated yet.	ORU	Unsolicited order centered observation message	R01/SC	R	
Preliminary: Some of results available,	OUL	Unsolicited specimen centered observation message	R22/SC	Р	
validated.	ORU	Unsolicited order centered observation message	R01/SC	Р	
Final: All results available, validated	OUL	Unsolicited specimen centered observation message	R22/SC	F	
	ORU	Unsolicited order centered observation message	R01/SC	F	
Correction of final results, results final	OUL	Unsolicited specimen centered observation message	R22/SC	С	
	ORU	Unsolicited order centered observation message	R01/SC	С	
Deletion of battery/test in a filler order	OUL	Unsolicited specimen centered observation message	R22/SC	Х	
(no results available)	ORU	Unsolicited order centered observation message	R01/SC	Х	
Addition of a battery/test in an order	OUL	Unsolicited specimen centered observation message	R22/SC	S	
(but not done)	ORU	Unsolicited order centered observation message	R01/SC	S	

Transaction definition	Message type	Trigger event	Event type	HL-7 Ver2.5
Order Filler issues the	OML	Laboratory order message	O21/NW	Chapter
new order (test request)		Laboratory order for multiple orders related to a single specimen	O33/NW	4
(OF -> AM)		Laboratory order for multiple orders related to a single container of a specimen	O35/NW	
Automation Manager responds to new order	ORL	General laboratory order response message to any OML	O22/OK O22/UA	
(AM -> OF)		Laboratory order response message to a multiple order related to single specimen OML	O34/OK O34/UA	
		Laboratory order response message to a single container of a specimen OML	O36/OK O36/UA	
Order Filler replaces OML the order (test request) (OF -> AM)	OML	Laboratory order message	O21/RP	
		Laboratory order for multiple orders related to a single specimen	O33/RP	
		Laboratory order for multiple orders related to a single container of a specimen	O35/RP	
Automation Manager responds to replace order	ORL	General laboratory order response message to any OML	O22/RQ O22/UM	
(AM -> OF)		Laboratory order response message to a multiple order related to single specimen OML	O34/RQ O34/UM	
		Laboratory order response message to a single container of a specimen OML	O36RQ O36UM	
Order Filler cancels	OML	Laboratory order message	O21/CA	
the order (test request) (OF -> AM)		Laboratory order for multiple orders related to a single specimen	O33/CA	
		Laboratory order for multiple orders related to a single container of a specimen	O35/CA	
Automation Manager responds to cancel	ORL	General laboratory order response message to any OML	O22/CR O22/UC	
order (AM -> OF)		Laboratory order response message to a multiple order related to single specimen OML	O34/CR O34/UC	
		Laboratory order response message to a single container of a specimen OML	O36/CR O36/UC	

Transaction LAB-4: Work Order Management

Transaction LAB-5: Test Results Management

Transaction definition	Message type	Trigger event	Event type	OBR- 25 status	HL-7 Ver2.5
Automation Manager transmits the reception of specimen(s) / container(s)	OUL	Unsolicited Specimen Oriented Observation Message	R22/SC	Ι	Chapter 7
(no results available, procedure incomplete)		Unsolicited Specimen Container Oriented Observation Message	R23/SC	Ι	

Transaction definition	Message type	Trigger event	Event type	OBR- 25 status	HL-7 Ver2.5
Automation Manager transmits some (or all) of the results	OUL	Unsolicited Specimen Oriented Observation Message	R22/SC	R	
not yet validated		Unsolicited Specimen Container Oriented Observation Message	R23/SC	R	
Automation Manager transmits the preliminary results	OUL	Unsolicited Specimen Oriented Observation Message	R22/SC	Р	
(some of results available, validated) (AM -> OF)		Unsolicited Specimen Container Oriented Observation Message	R23/SC	Р	
Automation Manager transmits the final results	OUL	Unsolicited Specimen Oriented Observation Message	R22/SC	F	
(all results available, validated)		Unsolicited Specimen Container Oriented Observation Message	R23/SC	F	
Automation Manager transmits the correction of final results	OUL	Unsolicited Specimen Oriented Observation Message	R22/SC	С	
		Unsolicited Specimen Container Oriented Observation Message	R23/SC	С	

90 Appendix B: Implementation Notes for POCT1-A DML

The transactions LAB-30 and LAB-31 between the actors POCRG and POCDM rely on *Device Messaging Level* interface defined in Appendix B of the standard POCT1-A.. In this *DML* interface the POCRG actor is called the "*Device*" and the POCDM actor is called "*Observation Reviewer*".

95 All messages of DML are encoded in XML (eXtended Markup Language). The syntax of each of these messages is defined by a DTD (Document Type Definition).

The *Device* communicates with the *Observation Reviewer* through an *Access Point*, which can be part of a *Device* persistently connected to the network, or be a subsystem that consolidates data from one or more *Devices* onto an established communication link with the *Observation Reviewer* (POCDM).

Access Point LAN Cobservation Device Cabled or Infrared Link

Figure B-1: Excerpt from POCT1-A

The IHE LPOCT profile does not describe the protocol between the *Device* and the *Access* 105 *Point*, and recommends that manufacturers refer to and adopt the standard POCT1-A specification for this layer.

The IHE LPOCT profile describes the use of the DML, which is the top layer of the interface between the *Device* (POCRG actor) and the *Observation Reviewer* (POCDM actor). The lower layer protocols are not described in this IHE profile. IHE recommends the use of the MLLP

110 transport protocol between the Device Access Point and the POCDM, as this protocol is used by all profiles of IHE Laboratory Technical Framework.

B.1 IHE usages for DML

100

The conventions of usage in the DML interface from POCT1-A are the same as those defined for HL7 messages in section 2.2.1 of this volume (R, RE, O, C, X).

B.2 Conversations and Topics

Appendix B of POCT1-A defines two terms:

Conversation: A prescribed flow of messages between the Device and Observation Reviewer, having both an initialization and a termination phase. A Conversation is made up of a series of 'Topics.'

120 **Topic**: The flow of messages to exchange a complete set of data within a Conversation (e.g., Observations, Device Events). A Topic is composed of a series of 'Messages.'

The IHE LPOCT Profile describes only the Topic *Observations* which is used by Transactions LAB-30 and LAB-31. It is assumed that the systems implementing a POCRG actor or a POCDM actor support the other Topics listed below, according to the standard POCT1-A.

POCT1-A "basic profile" for transaction LAB-31

To support Transaction LAB-31 of LPOCT Integration profile, a *Device* (POCRG actor) and an *Observation Reviewer* (POCDM actor) must support at least the "*Basic Profile*", as defined in Appendix B section 4.1 of POCT1-A.. This "*Basic Profile*" specifies a minimum set of "*Topics*" that Devices and Observation Reviewers must support. These Topics are:

• Hello

125

130

- Device Status
- Observations
- Terminate

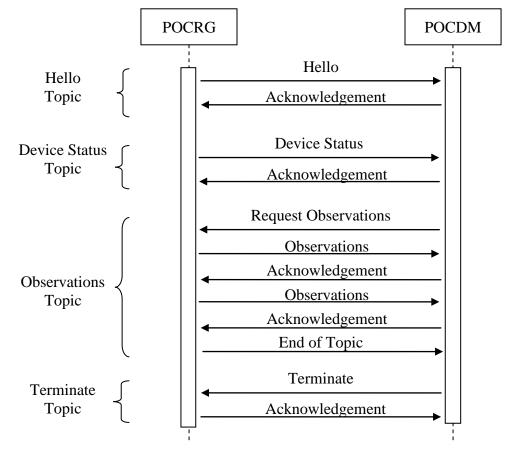




Figure B.2-1: Error-Free Basic Profile Flow, POCT1-A – Appendix B

The "Terminate" topic can also be performed in reverse, with the POCRG sending a Terminate message and the POCDM acknowledging it. This termination can occur at any time.

Continuous Mode to support Transactions LAB-30 and LAB-31

- 140 To support the "Patient Identity Checking" option of this Profile (i.e., the transaction LAB-30 between POCRG and POCDM) the *Device* (POCRG) and the *Observation Reviewer* (POCDM) must support the "*Continuous Mode*", as defined in Appendix B of POCT1-A.. This *Continuous Mode* requires that Devices and Observation Reviewers support a more complete set of *Topics*:
- 145 Hello
 - Device Status
 - Directives (with at least START_CONTINUOUS Directive)
 - Observations
 - Keep Alive
- 150 Termination

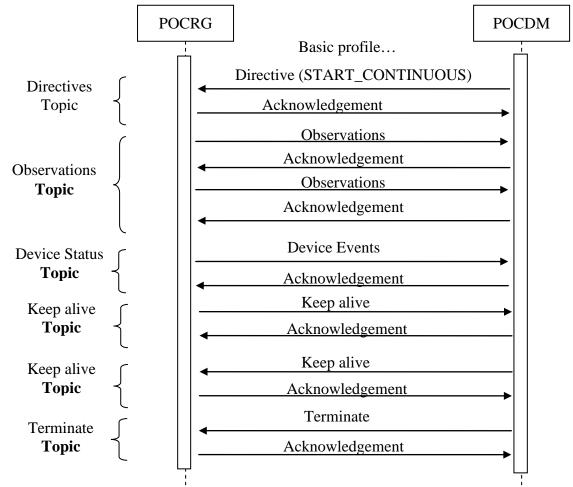


Figure B.2-2: Ideal Continuous Mode Message Flow, POCT1-A – Appendix B

B.3 Characteristics of DML Messages

155 Notation

DML messages are encoded in XML. As any XML document, a DML message is a hierarchic tree. The POCT1-A standard uses the following representation for this hierarchic structure:

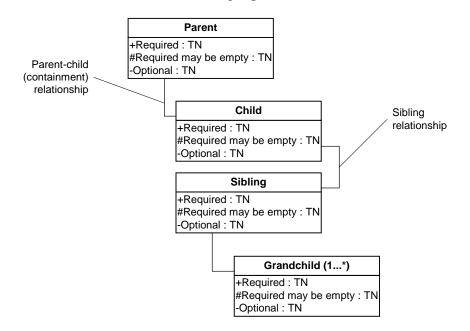


Figure B.3-1: Message Model Example, excerpt from POCT1-A – Appendix B

- 160 Each element is represented as an object. Object cardinality is noted as part of the object name:
 - (0...1) zero or one instance
 - (0...*) zero or more instances
 - (1...*) one or more instances
 - The absence of a cardinality notation indicates one, and only one, instance
- 165 The components of the object are sub-elements of the XML element.
 - sub-elements preceded by '+' are Required
 - sub-elements preceded by a '-' are Optional
 - sub-elements preceded by '#' are Required if available (may be empty if there is no relevant data (which corresponds to the "RE" usage code)

Use of the Header Object in DML Messages 170

Every message of the DML starts with a mandatory Header object encoded with the XML **<HDR>** element. This IHE profile defines the following usage for this object:

Attribute	Data Type	IHE Usage	IHE Cardinalities	Description
message_type	CV	Х	[00]	A code made up of the message name and trigger value. Examples: "OBS.R01", "ACK.R01". This field is redundant with the root element of the message. It is not supported by IHE.
control_id	ST	R	[11]	A string guaranteed to uniquely identify this message instance throughout the conversation
version_id	ST	R	[11]	Set to "POCT1" for all messages that adhere to this standard
creation_dttm	TS	R	[11]	The sender's time when the message was sent.
encoding_chars	ST	Х	[00]	Not used by IHE

Example of the beginning of a message of the Hello Topic:

	<hel.r01></hel.r01>
175	<hdr></hdr>
	<hdr.control_id v="10001"></hdr.control_id>
	<hdr.version_id v="POCT1"></hdr.version_id>
	<hdr.creation_dttm v="2001-11-01T16:30:00-08:00"></hdr.creation_dttm>
180	

180

190

Hello Topic in DML

The Hello Topic contains two messages: The Hello message sent by the Device (POCRG) and the acknowledgement message sent by the Observation Reviewer (POCDM).

- 185 A Device sends the Hello message only once as the first message in a Conversation. This message identifies the *Device*, its capabilities, its status, and the *Access Point* with its unique network address and port number.
 - The root element of this message is <HEL.R01>
 - The header element of this message, is mike in any message <HDR>
 - The element representing the Device (POCRG) is <DEV> •
 - The element representing the Device capabilities is <DCP> •
 - The element representing the Device static capabilities is <DSP> •
 - The element representing the Access Point is <AP> •

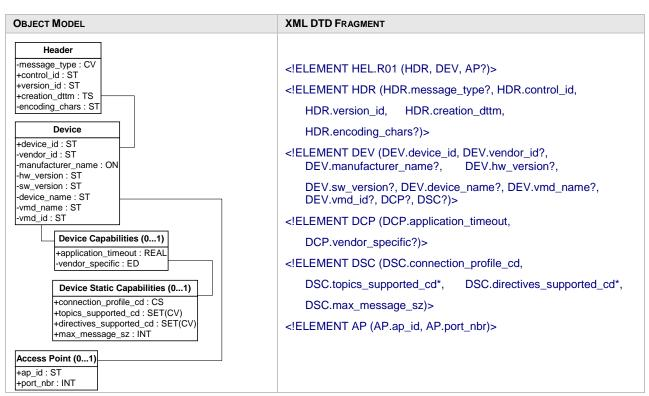


Figure B.3-2: Hello Message Model, excerpt from POCT1-A – Appendix B

195

Example of Hello message taken from POCT1-A – appendix B:

	<hel.r01></hel.r01>
	<hdr></hdr>
	<hdr.control_id v="10001"></hdr.control_id>
200	<hr/> HDR.version_id V="POCT1"/>
	<hdr.creation_dttm v="2001-11-01T16:30:00-08:00"></hdr.creation_dttm>
	<dev></dev>
	<dev.device id="" v="0A-00-19-00-00-023-84"></dev.device>
205	<dev.vendor id="" v="BCHMX"></dev.vendor>
	<dev.model_id_v="8000a"></dev.model_id_v="8000a">
	<dev.serial id="" v="42367C"></dev.serial>
	<pre><dev.manufacturer name="" v="Biochemtronix"></dev.manufacturer></pre>
	<dev.hw v="8000A-C" version=""></dev.hw>
210	<dev.sw v="2001-10-04" version=""></dev.sw>
	<dev.device name="" v="ICU-4 Glucose"></dev.device>
	<dcp></dcp>
	<dcp.application_timeout v="60"></dcp.application_timeout>
215	<dsc></dsc>
	<pre><dsc.connection_profile_cd v="SA"></dsc.connection_profile_cd></pre>
	<dsc.topics_supported_cd v="DTV"></dsc.topics_supported_cd>
	<pre><dsc.topics_supported_cd v="OP_LST"></dsc.topics_supported_cd></pre>
•••	<dsc.directives_supported_cd v="SET_TIME"></dsc.directives_supported_cd>
220	<dsc.directives_supported_cd v="LOCK"></dsc.directives_supported_cd>
	<dsc.directives_supported_cd v="UNLOCK"></dsc.directives_supported_cd>
	<dsc.max_message_sz v="800"></dsc.max_message_sz>
225	
225	<ap></ap>
	< <u>AP.ap_id V="00-10-9D-FF-FF-23-45-67"/></u>
	<ap.port_nbr v="0"></ap.port_nbr>

</AP> </HEL.R01>

230

B.4 Main Data Types in DML for Transactions LAB-30 and LAB-31

PN – Person name

The PN data type is used to communicate the elements of a person's name. This data type may carry:

- 235
- One single attribute "V" that contains a formatted for display version of the name.
 - Any of the child elements described below:

Element	Use
GIV	The given name component
MID	The middle name component
FAM	The family name component
PFX	A prefix component (e.g., "Dr.")
SFX	A suffix component (e.g., "Ph.D")
DEL	A delimiter character used to separate components

Example: The following XML fragment illustrates how the **OPR.name** field can be used to encode the operator "Dr. John Ebert."

240

<OPR.name V="Dr. John Ebert"> <FAM V="Ebert"/> <GIV V="John"/> <PFX V="Dr."/> <SFX V="MD"/> </OPR.name>

245

<u> PQ – Physical Quantity</u>

The PQ data type is used to communicate a measured value, with the units of measure. The attributes this data type may use are described in the following table. Either the 'V' and the 'U' attributes or the 'NULL' attribute must be specified.

250

255

Table 72: PQ Data Type Attributes

Field	Required	Use	
V	No	Contains the string representation of the value (1)	
U	No	Indicates the units of measure for the value (2)	
NULL	No	Indicates one of the values from Table 70	

Note 1: Trailing zeros may be used in the 'V' attribute to indicate precision.

Note 2: The HL7 "ISO+" units code set, defined in a section of the HL7 v2.5 specification, comprises the default values for the PQ units attribute. This specification defines an abbreviation for a single case unit (ISO 2955-83) plus extensions, which do not collide with ISO abbreviations.

Example of a pCO2 value of 71.1 mmHg:

<OBS.value V="71.1" U="mmHg"/>

Example of a patient's height value of 1.85 m:

<PT.height V="1.85" U="m"/>

TS – Point in time

This data type is used to communicate a point in time. This data type may use one and only one 260 of these two alternative attributes:

'V' String representation of a point in time: YYYY-MM-DDTHH:MM:SS.SSxOH:OM

	YYYY = four-digit year;
265	MM = two-digit month of the year;
	DD = two-digit day of the month;
	HH = 24-hour representation of the hour;
	MM = minute;
	SS.SS = second (optional decimal digits may follow the '.' separator);
270	x = '+' if time is GMT <i>plus</i> offset; '-' if time is GMT <i>minus</i> offset;
	OH = hours offset from GMT; and
	OM = minutes offset from GMT.

'NULL': One of the values from Table 70:

Example: The following XML fragment illustrates how a device could communicate that an 275 observation was made on June 1, 2005 at 5:09:10 PM, in the time zone of Tokyo that is nine hours prior to GMT: <SVC.observation_dttm V="2005-06-01T17:09:10+09:00"/>

Value	Use
NI	No Information
NA	Not Applicable
UNK	Unknown
NASK	Not Asked
ASKU	Asked But Unknown
NAV	Not Available
OTH Other	
PINF	Positive Infinity
NINF	Negative Infinity

Table 70: Null Code Values

Appendix C: Common HL7 Message Segments for IHE LAB TF 280

This section describes the common message segments used by IHE transactions.

Each table represents a segment. Below the table are commented only the fields for which IHE Laboratory Technical Framework brings some precision on usage. The optional fields are not shown in the table, unless they require a particular comment within the context of the IHE Framework.

285

C.1 MSH – Message Header Segment

HL7 v2.5: chapter 2 (2.15 Message control)

This segment defines the intent, source, destination, and some specifics of the syntax of a message.

290

SEQ	LEN	DT	Usage	Card. TBL# ITEM Element name			Element name
						#	
1	1	SI	R	[11]		00001	Field Separator
2	4	ST	R	[11]		00002	Encoding Characters
3	227	HD	R	[11]		00003	Sending Application
4	227	HD	R	[11]		00004	Sending Facility
5	227	HD	R	[11]		00005	Receiving Application
6	227	HD	R	[11]		00006	Receiving Facility
7	26	TS	R	[11]		00007	Date/Time of Message
8	40	ST	Х	[00]		00008	Security
9	15	MSG	R	[11]		00009	Message Type
10	20	ST	R	[11]		00010	Message Control Id
11	3	PT	R	[11]		00011	Processing Id
12	60	VID	R	[11]		00012	Version ID
14	180	ST	Х	[00]		00014	Continuation Pointer
15	2	ID	Х	[00]	0155	00015	Accept Acknowledgement Type
16	2	ID	Х	[00]	0155	00016	Application Acknowledgement Type
17	3	ID	RE	[11]	0399	00017	Country Code
18	16	ID	С	[01]	0211	00692	Character Set
19	250	CE	RE	[11]		00693	Principal Language of Message
20	20	ID	С	[01]	0356	01317	Alternate Character Set Handling Scheme
21	427	EI	RE	[0*]		01598	Message Profile Identifier

Table C.1-1: MSH - Message Header

MSH-1 Field Separator (SI), required.

The IHE Laboratory Technical Framework requires that applications support HL7-recommended value that is | (ASCII 124).

295 MSH-2 Encoding Characters (ST), required.

This field contains the four characters in the following order: the component separator, repetition separator, escape character, and subcomponent separator. The IHE Laboratory Technical Framework requires that applications support HL7-recommended values ^~\& (ASCII 94, 126, 92, and 38, respectively).

300 MSH-4 Sending Facility (HD), required.

Components: <Namespace ID (IS)> ^ <Universal ID (ST)> ^ <Universal ID Type (ID)>

The IHE Laboratory Technical Framework requires that this field be populated with:

First component (required): Namespace ID. The name of the organizational entity responsible for the sending application.

305 Second component (optional): The URI (OID) of the organizational entity responsible for the sending application.

Third component (optional): The type of identification URI provided in the second component of this field. The codification of these three components is entirely site-defined. It may be detailed in the national extensions of this framework.

310 MSH-6 Receiving Facility (HD), required.

Components: <Namespace ID (IS)> ^ <Universal ID (ST)> ^ <Universal ID Type (ID)>

The IHE Laboratory Technical Framework requires that this field be populated with:

First component (required): Namespace ID. The name of the organizational entity responsible for the receiving application.

Second component (optional): The URI (e.g., OID) of the organizational entity responsible for 315 the receiving application.

Third component (optional): The type of identification URI provided in the second component of this field. The codification of these three components is entirely site-defined. It may be detailed in the national extensions of this framework.

320 MSH-9 Message Type (MSG), required.

Components: <Message Code (ID)> ^ <Trigger Event (ID)> ^ <Message Structure (ID)>

Definition: This field contains the message type, trigger event, and the message structure ID for the message. All three components are required.

Its content is defined within each transaction-specific section of this document.

325 MSH-10 Message Control Id (ST), required.

Definition: This field contains a number or other identifier that uniquely identifies the message. Each message should be given a unique identifier by the sending system. The receiving system will echo this ID back to the sending system in the Message Acknowledgment segment (MSA). The combination of this identifier and the name of the sending application (MSH-3) should be unique across the Healthcare Enterprise.

330

MSH-11 Processing ID (PT), required.

Components: <Processing ID (ID)> ^ <Processing Mode (ID)>

HL7 definition: This field indicates whether to process a message as defined in HL7 Application (level 7) Processing rules.

This IHE Laboratory Technical Framework mandates only the first component, with permitted 335 values listed in HL7 table 0103 – Processing ID:

Value	Meaning	Comment
D	Debugging	
Р	Production	
Т	Training	

HL7	Table	0103 -	Processing	ID
	I GIOIO	0.00	110000001119	

340

360

MSH-12 Version ID (VID), required.

Components: <Version ID (ID)> ^ <Internationalisation Code (CE)> ^ <International Version ID (CE)>

Definition: This field is matched by the receiving system to its own version to be sure the message will be interpreted correctly.

The IHE Laboratory Technical framework requires the first component to be populated with a value starting with the character string "2.5" representing HL7 major release 2.5. Later minor releases of this 2.5, like the current release 2.5.1, are also supported by the Laboratory Technical Framework.

350 Valid examples: |2.5| |2.5.1|

MSH-15 Accept Acknowledgment Type (ID), not supported.

IHE uses only the HL7 original acknowledgement mode.

MSH-16 Application Acknowledgment Type (ID), not supported for the same reason.

MSH-17 Country Code (ID), required if available.

355 Definition: This field contains the country of origin for the message. The values to be used are those of ISO 3166, with the 3-character (alphabetic form). Refer to HL7 Table 0399 - Country code

Examples of valid values:

JPN = Japan, USA = United States, GBR = United Kingdom, ITA = Italy, FRA = France, NLD = Netherlands.

MSH-18 Character Set (ID), conditional.

Definition: This field contains the character set for the entire message. Refer to HL7 table 0211 - Alternate character sets for valid values.

Examples of valid values:

365 ASCII: The printable 7-bit ASCII character set.

8859/1: The printable characters from the ISO 8859/1 Character set used by Western Europe. This character set can still be used, but 8859/15 should be used by preference. This character set is the forward-compatible version of 8859/1 and includes new characters such as the Euro currency symbol.

370 ISO IR87: Code for the Japanese Graphic Character set for information interchange (JIS X 0208-1990). UNICODE UTF-8: UCS Transformation Format, 8-bit form.

Condition predicate: This field shall only be valued if the message uses a character set other than the 7-bit ASCII character set. Though the field is repeatable in HL7, IHE authorizes only one

375 occurrence (i.e., one character set). The character set specified in this field is used for the encoding of all of the characters within the message.

MSH-19 Principal Language of Message (CE), required if available.

Coded from ISO 639.

380

Examples: DE = German, EN = English, ES=Spanish, JA = Japanese, FR = French, NL = Dutch, IT = Italian

MSH-20 Alternate Character Set Handling Scheme (ID), conditional.

HL7 definition: When any alternative character sets are used (as specified in the second or later iterations of MSH-18 character sets), and if any special handling scheme is needed, this component is to specify the scheme used, according to HL7 Table 0356- Alternate character set

handling scheme as defined below: 385

Value	Description	Comment
ISO 2022- 1994	This standard is titled "Information Technology - Character Code Structure and Extension Technique"	This standard specifies an escape sequence from basic one byte character set to specified other character set, and vice versa. The escape sequence explicitly specifies what alternate character set to be evoked. Note that in this mode, the actual ASCII escape character is used as defined in the referenced ISO document. As noted in 1.7.1, escape sequences to/from alternate character set should occur within HL7 delimiters. In other words, HL7 delimiters are basic one byte characters only, and just before and just after delimiters, character encoding status should be the basic one byte set.
2.3	The character set switching mode specified in HL7 2.5, section2.7.2, "Escape sequences supporting multiple character sets" and section 2.A.46, "XPN – extended person name".	Note that the escape sequences used in this mode do not use the ASCII "esc" character, as defined in ISO 2022-1994. They are "HL7 escape sequences" as first defined in HL7 2.3, sec. 2.9.2. (Also, note that sections 2.8.28.6.1 and 2.9.2 in HL7 2.3 correspond to sections 2.16.93 and 2.7.2 in HL7 2. 5.)
<null></null>	This is the default, indicating that there is no character set switching occurring in this message.	This is the default.

HL7 Table 0356 - Alternate Character Set Handling Scheme

Condition predicate: This field shall be valued for messages using more than one character set.

Example of HL7 messages in Japan:

390 MSH-21 Message Profile Identifier (EI), required if available.

For IHE Laboratory Technical Framework, this field shall only be valued in the messages for which a Message Profile has been officially defined and identified. When multiple message profiles are listed in this field they should be (vendor specific, country specific) constraints of the IHE Laboratory Profile. Note that the overriding of IHE Laboratory Profile constraints is only

395 allowed in national extensions to this framework.

C.2 NTE – Notes and Comment Segment

HL7 v2.5 : chapter 2 (2.15 Message control)

This segment is used for sending notes and comments.

The IHE Laboratory Technical Framework limits the use of this segment to only one purpose: To
 comment the observations and the orders. Therefore, in the messages of this Integration Profile,
 NTE segments appear only below OBR or OBX segments.

Information that can be coded in OBX segments or OBR segments shall not be sent in a NTE segment.

SEQ	LEN	DT	Usage	Card.	TBL#	ITEM#	Element name	
1	4	SI	R	[11]		00096	Set ID – NTE	
2	8	ID	RE	[01]		00097	Source of Comment	
3	65536	FT	RE	[01]		00098	Comment	
4	250	CE	RE	[01]		01318	Comment Type	

Table C.2-1: NTE - Notes and Comment Segment

405 NTE-1 Set ID - NTE (SI), required.

NTE-2 Source of Comment (ID), required but may be empty.

IHE Laboratory Technical Framework populates this field with one of these values:

Table C.	2-2: Source	of Comment
----------	-------------	------------

Value	Meaning	Comment
L	Order Filler is the source of the comment	
Р	Order Placer is the source of the comment	
А	Automation Manager is the source of the comment	
0	Other system is the source of the comment	

410 **NTE-3 Comment (FT)**, required but may be empty:

This field contains the text of the comment. This text may be formatted. In order to delete an existing comment, the field shall contain empty quotation marks: """.

Comment text of identical type and source shall be included in the same occurrence of an NTE segment, and not be split over multiple segments.

415 **NTE-4 Comment Type (CE)**, required if known.

The IHE Laboratory Technical Framework populates this field with one of these values:

Value	Meaning	Comment
Ι	Internal remark, that shall not be sent outside of the laboratory	Used between Automation Manager and Order Filler. Shall not be sent to the Order Result Tracker
С	Comment addressed to medical staff and physician,	Should be sent to the Order Result Tracker or the Order Placer, but should not be showed to the patient

Table C.2-3: Comment Type

Value	Meaning	Comment
Р	Comment addressed to medical staff and physician, may be showed to the patient	Should be sent to the Order Result Tracker or the Order Placer, and may appear on the result report addressed to the patient.

C.3 PID – Patient Identification Segment

420 HL7 v2.5: chapter 3 (3.4.2)

The PID segment is used by all applications as the primary means of communicating patient identification information. This segment contains permanent patient identifying and demographic information that, for the most part, is not likely to change frequently.

425

Table C.3-1: PID - Patient Identification Segment

SEQ	LEN	DT	Usage	Card.	TBL#	ITEM#	Element name
1	4	SI	0	[11]		00104	Set ID - PID
2	20	CX	Х	[01]		00105	Patient ID
3	250	CX	R	[1*]		00106	Patient Identifier List
4	20	CX	Х	[01]		00107	Alternate Patient ID - PID
5	250	XPN	R	[1*]		00108	Patient Name
6	250	XPN	0	[01]		00109	Mother's Maiden Name
7	26	TS	RE	[01]		00110	Date/Time of Birth
8	1	IS	R	[11]	0001	00111	Administrative Sex
9	250	XPN	Х	[01]		00112	Patient Alias
10	250	CE	RE	[01]	0005	00113	Race
11	250	XAD	RE	[0*]		00114	Patient Address
12	4	IS	Х	[01]	0289	00115	County Code
13	250	XTN	0	[0*]		00116	Phone Number - Home
14	250	XTN	0	[0*]		00117	Phone Number - Business
15	250	CE	0	[01]	0296	00118	Primary Language
16	250	CE	0	[01]	0002	00119	Marital Status
17	250	CE	0	[01]	0006	00120	Religion
18	250	CX	RE	[01]		00121	Patient Account Number
19	16	ST	Х	[01]		00122	SSN Number - Patient
20	25	DLN	Х	[01]		00123	Driver's License Number - Patient
21	250	CX	0	[0*]		00124	Mother's Identifier
22	250	CE	0	[01]	0189	00125	Ethnic Group
23	250	ST	0	[01]		00126	Birth Place
24	1	ID	0	[01]	0136	00127	Multiple Birth Indicator
25	2	NM	0	[01]		00128	Birth Order
26	250	CE	0	[01]	0171	00129	Citizenship
27	250	CE	0	[01]	0172	00130	Veterans Military Status
28	250	CE	Х	[00]	0212	00739	Nationality
29	26	TS	0	[01]		00740	Patient Death Date and Time
30	1	ID	0	[01]	0136	00741	Patient Death Indicator

SEQ	LEN	DT	Usage	Card.	TBL#	ITEM#	Element name
31	1	ID	RE	[01]	0136	01535	Identity Unknown Indicator
32	20	IS	RE	[01]	0445	01536	Identity Reliability Code
35	250	CE	С	[01]	0446	01539	Species Code
36	250	CE	С	[01]	0447	01540	Breed Code

The specific usage of these fields, especially those fields with usage "O" (optional) in the table above, is explained in the national extensions.

PID-7 Date/Time of Birth (TS), required if known.

If the exact date of birth is not known, the second component of this field can be used to describe the degree of precision of the information entered in the first component.

PID-18 Patient Account Number (CX), required if known.

The use of the Patient Account Number may be related to the Visit Number (PV1-19). Generally, one of both fields will be filled. Additional requirements for these fields may be documented in Regional or National appendices to the IHE Laboratory Technical Framework.

435 PID-35 Species Code (CE), PID-36 Breed Code (CE), conditional.

Condition predicate: shall be used if the test subject is a non-human living subject.

C.4 PV1 – Patient Visit Segment

HL7 v2.5: chapter 3 (3.4.3)

430

The PV1 segment is used by Registration/Patient Administration applications to communicateinformation on an account or visit-specific basis.

						5	
SEQ	LEN	DT	Usage	Card.	TBL#	ITEM#	Element name
2	1	IS	R	[11]	0004	00132	Patient Class
3	80	PL	RE	[01]		00133	Assigned Patient Location
9	250	XCN	Х	[00]	0010	00139	Consulting Doctor
19	250	CX	RE	[01]		00149	Visit Number
40	1	IS	Х	[00]	<u>0116</u>	00170	Bed Status
51	1	IS	С	[01]	0326	01226	Visit Indicator
52	250	XCN	Х	[00]	0010	01274	Other Healthcare Provider

Table C.4-1: PV1 - Patient Visit Segment

The specific usage of these fields may be elaborated upon in the national extensions.

The use of the Visit Number (PV1-19) may be related to the Patient Account Number (PID-18).
Generally, one of both fields will be filled. Additional requirements for these fields may be documented in Regional or National appendices to the IHE Laboratory Technical Framework.

Field PV1-51 shall be valued with value 'V' if the field PV1-19 is present. The field may be omitted otherwise.

The PV1 segment doesn't entirely cover the data model as defined in this framework. In some
 countries (especially in Europe), national extensions will define new segment to manage issues
 like 'functional units'.

The use of the PV1 segment shall be clarified in each national extension.

C.5 ORC – Common Order Segment

HL7 v2.5: chapter 4 (4.5.1). The ORC and OBR segments contain a number of duplicate fields.
The Laboratory Technical Framework is defined in such a way that fields in the OBR segment will be used in prevalence over their equivalents in ORC. If a field is listed as being optional in ORC, its equivalent in OBR may well be mandatory.

SEQ	LEN	DT	Usage	Card.	TBL #	ITEM#	Element name
1	2	ID	R	[11]	0119	00215	Order Control
2	22	EI	С	[01]		00216	Placer Order Number
3	22	EI	С	[01]		00217	Filler Order Number
4		EIP	RE	[01]		00218	Placer Group Number
5	2	ID	С	[01]	0038	00219	Order Status
6	1	ID	0	[01]	0121	00220	Response Flag
7	200	TQ	Х	[00]		00221	Quantity/Timing
8	200	EIP	С	[01]		00222	Parent
9	26	TS	R	[11]		00223	Date/Time of Transaction
10	250	XCN	RE	[0*]		00224	Entered By
11	250	XCN	RE	[0*]		00225	Verified By
12	250	XCN	0	[01]		00226	Ordering Provider
13	80	PL	0	[01]		00227	Enterer's Location
14	250	XTN	0	[02]		00228	Call Back Phone Number
15	26	TS	0	[01]		00229	Order Effective Date/Time
16	250	CE	0	[01]		00230	Order Control Code Reason
17	250	CE	С	[01]		00231	Entering Organization
18	250	CE	0	[01]		00232	Entering Device
19	250	XCN	0	[0*]		00233	Action By
20	250	CE	Х	[00]	0339	01310	Advanced Beneficiary Notice Code
21	250	XON	0	[01]		01311	Ordering Facility Name
22	250	XAD	0	[01]		01312	Ordering Facility Address
23	250	XTN	0	[01]		01313	Ordering Facility Telephone Number
24	250	XAD	0	[01]		01314	Ordering Provider Address
25	250	CWE	Х	[00]		01473	Order Status Modifier
26	60	CWE	X	[00]	0552	01641	Advanced Beneficiary Notice Override Reason
27	26	TS	С	[01]		01642	Filler's Expected Availability Date/Time

Table C.5-1: ORC Segment

SEQ	LEN	DT	Usage	Card.	TBL #	ITEM#	Element name
28	250	CWE	0	[01]		00615	Confidentiality Code
29	250	CWE	RE	[01]		01643	Order Type
30	250	CNE	0	[01]		01644	Enterer Authorization Mode
31	250	CWE	Х	[01]		02286	Parent Universal Service Identifier

460

ORC-1 Order Control (ID), required.

This field may be considered the "trigger event" identifier for orders. Many order control codes are defined in the *HL7 table 0119 – Order Control Codes*. The IHE Laboratory Technical Framework allows only the following subset:

465

Subset of HL7 table 0119 – Order Control Codes Supported by IHE

Value	Description of use
NW	"New Order". Event request in OML message sent by the Order Placer in transaction LAB-1 or in OML message sent by the Order Filler in transaction LAB-4.
OK	"Notification or request accepted". Event notification in OML message. Event acknowledgement in ORL message
UA	"Unable to accept order/service". Event notification in OML message. Event acknowledgement in ORL message sent by the Order Filler in transaction LAB-1 or in ORL message sent by the Automation Manager in transaction LAB-4.
SC	"Status changed". Event notification in OML, ORU and OUL messages
CA	"Cancel order/ service request". Event request in OML message sent by the Order Placer in LAB-1, or by the Order Filler in LAB-4.
CR	"Canceled as requested". Event acknowledgement in ORL message responding to OML (CA)
UC	"Unable to cancel". Event acknowledgement in ORL message responding to OML (CA)
OC	"Order service canceled". Event notification in OML message sent by the Order Filler in transactions LAB-1 and LAB-3.
SN	"Send order/service number". Event request in OML message sent by the Order Filler in transaction LAB-2
NA	"Number assigned". Event acknowledgement in ORL message sent by the Order Placer in LAB-2, responding to OML (SN)
RP	"Order/service replace request". Event request in OML message sent by the Order Placer in transaction LAB-1 or in OML message sent by the Order Filler in transaction LAB-4.
RQ	"Replaced as requested". Event acknowledgement in ORL message responding to OML (RQ)
UM	"Unable to replace". Event acknowledgement in ORL message responding to OML (RQ)
RU	"Replaced unsolicited". Event notification in OML message (LAB-1) and OUL message (LAB-3) sent by the Order Filler.
XO	"Change order/service request". Used by the Order Placer in LAB-1
XR	"Changed as requested". Used by the Order Filler in LAB-1 in response to XO
UX	"Unable to change" Used by the Order Filler in LAB-1 in response to XO
PR	"Previous results with new order/service". Used in LAB-1, LAB-4, LAB-21 and LAB-22 to provide some previous results with the order or work order or work order step that is requested by the sender.

ORC-2 Placer Order Number (EI), conditional.

The Placer Order Number (ORC-2, OBR-2) is local to the transaction: In transactions LAB-1, LAB-2, LAB-3 it is a number assigned to the Order by the Order Placer Actor. In transactions

LAB-4, LAB-5 it is a number assigned to the Work Order by the Order Filler Actor. In 470 transactions LAB-21, LAB-22, LAB-23 it is a number assigned to the WOS (Work Order Step) by the Automation Manager.

Condition predicate: if the field is valued then its value shall match the value of the required field OBR-2. Please refer to section 2.4.6.1 for the details of the data type.

475 **ORC-3 Filler Order Number (EI)**, conditional.

Condition predicate: if the field is valued then its value shall match the value of the required field OBR-3. Please refer to section 2.4.6.1 for the details of the data type.

ORC-4 Placer Group Number (EIP), required if known to the sender.

The data type of ORC-4 is upgraded from EI to EIP, in pre-adoption of HL7 2.8.

- 480 The Placer Group Number represents an identification of a set of closely related orders, i.e., a list of batteries and tests ordered together by the placer to the laboratory for one subject, known as an Order Group. This field carries the Order Group identification, which is a pair of identifiers. The first identifier, if present, is assigned by the Order Placer application. The second identifier, if present, is assigned by the Order Filler application.
- 485 Refer to section LAB TF-2a: 2.4.6.1 for the details of data type EIP.

An Order Group may be identified by the order placer or by the order filler or by both applications. The Order Group consists of all the ORCs and order detail segments sharing the same Order Group identification.

In cases laboratory orders are not grouped under a common Order Group this field is empty.

- 490 The Order Group identification is constant throughout the laboratory workflow once the Order Group has been accepted and registered in the Order Filler application. From that point the content of this field (one or two identifiers) should be constant across all messages related to an Order Group, circulating between Order Placer, Order Filler, Order Result Tracker, Automation Manager, Pre/post-processor, Analyzer Manager, Analyzer, Label Broker, Label Information 495 Provider.

ORC-5 Order Status (ID), conditional.

Condition predicate: This field shall be valued in all OML messages sent by the Order Filler. It represents the status of the order. This field shall not be valued in OML messages sent by the Order Placer.

500 The allowed values for this field within IHE Laboratory Technical Framework are a subset of HL7 table 0038 - Order Status:

V	/alue	Description	Comment
А	1	Some, but not all, results available	

Value	Description	Comment
CA	Order was canceled	
СМ	Order is completed	
IP	In process, unspecified	
SC	In process, scheduled	

505

515

Note: For the conditions of use of these values, please read section 3.10 "Correlations of status between ORC, OBR and OBX".

ORC-6 Response Flag (ID), optional.

The Laboratory Technical Framework does not constrain the usage of this field.

ORC-7 Quantity/Timing (TQ), not supported.

510 The Laboratory Technical Framework does not support this field.

ORC-8 Parent (EIP), conditional.

HL7 definition: This field relates a child to its parent when a parent-child relationship exists.

In this Laboratory Technical Framework this field is used in the context of microbiology orders, in transactions LAB-2 and LAB-3. The Order Filler Actor uses this field to specify the parent order from which a child order was generated on the laboratory side.

Condition predicate: If this field is valued, its content must be the same as the content of OBR-29.

ORC-9 Date/Time of Transaction (TS), required.

HL7 Definition: This field contains the date and time of the event that initiated the current
 transaction as reflected in ORC-1 Order Control Code. This field is not equivalent to MSH-7
 Date and Time of Message that reflects the date/time of the creation of the physical message.

In OML messages "Status changed", this field contains the date/time of the last status change of the unit of work (ORC-5).

ORC-10 Entered By (XCN), optional.

- 525 HL7 definition: This field contains the identity of the person who actually keyed the request into the application. Note that this refers to the current transaction as reflected in ORC-1 Order Control Code. It provides an audit trail in case the request is entered incorrectly and the ancillary department needs to clarify the request. By local agreement, either the ID number or name component may be omitted.
- 530 The Laboratory Technical Framework does not constrain the usage of this field.

For a new order placed (ORC-1="NW"), the field specifies the person who typed the order on the Order Placer application.

ORC-11 Verified By (XCN), optional.

HL7 definition: This field contains the identity of the person who verified the accuracy of the
 entered request. Note that this refers to the current transaction as reflected in ORC-1 Order
 Control Code. It is used in cases where the request is entered by a technician and needs to be

verified by a higher authority (e.g., a nurse). By local agreement, either the ID number or name component may be omitted.

The Laboratory Technical Framework does not constrain the usage of this field.

ORC-12 Ordering Provider (XCN), optional. 540

HL7 definition: This field contains the identity of the person who is responsible for creating the request (i.e., the ordering physician).

If the field is valued then its value has to match the value of the required field OBR-16.

ORC-13 Enterer's Location (PL), optional.

545 HL7 definition: This field specifies the location (e.g., nurse station, ancillary service location, clinic, floor) where the person who entered the request was physically located when the order was entered. Note that this refers to the current transaction as reflected in ORC-1 Order Control Code. Only those subcomponents relevant to enterer's location should be valued (commonly nursing unit; facility; building; floor). The person who entered the request is defined in ORC-10entered by. 550

The Laboratory Technical Framework does not further constrain the usage of this field, which contains location that is geographic data, not organizational data, as opposed to ORC-17.

For a new order placed (ORC-1="NW"), the field specifies the location where this order was typed on the Order Placer application.

555 **ORC-14 Callback Phone Number (XTN)**, optional.

HL7 definition: This field contains the telephone number to call for clarification of a request or other information regarding the order.

Up to two phone numbers can be stored in this field. If the field is valued then its value has to match the value of field OBR-17.

560 **ORC-15 Order Effective Date/Time (TS)**, optional.

HL7 definition: This field contains the date/time that the changes to the request took effect or are supposed to take effect.

If the field is left empty, its value is assumed to be equal to that specified in ORC-9-date/time of transaction or MSH-7-date/time of message if the transaction date/time is empty.

565 The Laboratory Technical Framework does not constrain the usage of this field.

ORC-16 Order Control Code Reason (CE), optional.

HL7 definition: This field contains the explanation (either in coded or text form) of the reason for the order event described by the order control code (HL7 Table 0119).

The Laboratory Technical Framework does not constrain the usage of this field.

570 **ORC-17 Entering Organization** (CE), conditional.

HL7 definition: This field identifies the organization that the enterer belonged to at the time he/she enters/maintains the order, such as medical group or department. The person who entered the request is defined in ORC-10 -entered by.

IHE Condition predicate:

575 This field represents the medical organization or team (e.g., the cardiology department) who places a new order.

It should be provided by the Order Placer in OML messages carrying new orders (ORC-1="NW") sent to the Order Filler, over transaction LAB-1.

It should be propagated by the Order Filler in all messages related to this order, sent to the Automation Manager over transaction LAB-4 as well as to the Order Result Tracker over transaction LAB-3.

ORC-18 Entering Device (CE), optional.

HL7 definition: This field identifies the physical device (terminal, PC) used to enter the order.

The Laboratory Technical Framework does not constrain the usage of this field.

585 ORC-19 Action By (XCN), optional.

HL7 definition: This field contains the identity of the person who initiated the event represented by the corresponding order control code. For example, if the order control code is CA (cancel order request), this field represents the person who requested the order cancellation. This person is typically a care provider but may not always be the same as ORC-12 ordering provider.

590 The Laboratory Technical Framework does not constrain the usage of this field.

ORC-20 Advanced Beneficiary Notice Code (CE), optional.

HL7 definition: This field indicates the status of the patient's or the patient's representative's consent for responsibility to pay for potentially uninsured services.

The Laboratory Technical Framework does not constrain the usage of this field.

595 **ORC-21 Ordering Facility Name (XON)**, optional.

HL7 definition: This field contains the name of the facility placing the order.

The facility (hospital, clinic, institution) placing the order shall be represented with at least these three components: 1st = Organization name. 7th = Identifier Type Code with the value "FI", which means "Facility ID" as stated by HL7 table n° 0203. 10th = Organization Identifier.

600 ORC-22 Ordering Facility Address (XAD), optional.

HL7 definition: This field contains the address of the facility placing the order.

The Laboratory Technical Framework does not constrain the usage of this field.

ORC-23 Ordering Facility Phone Number (XTN), optional.

HL7 definition: This field contains the telephone number of the facility placing the order.

605 The Laboratory Technical Framework does not constrain the usage of this field.

ORC-24 Ordering Provider (XAD), optional.

HL7 definition: This field contains the address of the care provider requesting the order.

The Laboratory Technical Framework does not constrain the usage of this field.

ORC-25 Order Status Modifier (CWE), optional.

- 610 HL7 definition: This field is a modifier or refiner of the ORC-5-Order status field. This field may be used to provide additional levels of specificity or additional information for the defined order status codes. Unlike the Order Status field, which is controlled by an HL7 defined table, this field is a CE data type allowing applications to support an unlimited library of Order Status Modifier codes.
- 615 The Laboratory Technical Framework does not constrain the usage of this field.

ORC-26 Advanced Beneficiary Notice Override Reason (CWE), optional.

HL7 definition: This field contains the reason why the patient did not sign an Advanced Beneficiary Notice. The reason may be coded or it may be a free text entry.

The Laboratory Technical Framework does not constrain the usage of this field.

620 ORC-27 Fillers Expectable Availability Date/Time (TS), conditional.

This field contains the date/time when the laboratory results are planned to be available.

Condition predicate: This field may be valued only in OML messages sent by the Order Filler to the Order Placer.

ORC-28 Confidentiality Code (CWE), optional.

625 HL7 definition: This field contains information about the level of security and/or sensitivity surrounding the order (e.g., highly sensitive, not sensitive, sensitive, etc.).

The Laboratory Technical Framework does not constrain the usage of this field.

ORC-29 Order Type (CWE), required, may be empty.

HL7 definition: This field indicates whether the order is to be executed in an inpatient setting or
 an outpatient setting. If this field is not valued, the system default is assumed. Refer to HL7
 Table 0482 – Order Type for suggested values:

Value	Description	Comment
Ι	Inpatient Order	
0	Outpatient Order	

HL7 Table 0482 - Order Type

Field ORC-29 enables to distinguish between orders related to inpatient activity or outpatient activity, independently of the real situation of the patient expressed in PV1. This field should be populated if known in messages sent by the Order Placer to the Order Filler, and propagated by the latter to the Automation Manager and to the Order Result Tracker.

ORC-30 Enterer Authorization Mode (CNE), optional.

HL7 definition: This field indicates the form of authorization a recorder had from the responsible practitioner to create or change an order.

635

640 The Laboratory Technical Framework does not constrain the usage of this field.

ORC-31 Parent Universal Service Identifier (CWE), not supported.

This field contains the identifier code for the parent order, which caused this observation/test/battery to be performed. Its content is the same as the one of OBR-50

ORC-31 and OBR-50 will be deprecated in version 2.7 of the standard.

645 C.6 TQ1 – Timing Quantity Segment

HL7 v2.5: chapter 4 (4.5.4)

Table C.6-1:	TQ1 -	Timina	Quantity	Seament
		· · · · · · · · · · · · · · · · · · ·	~~~~	eege

ę	SEQ	LEN	DT	Usage	Card.	TBL #	ITEM#	Element name
7	7	26	TS	С	[01]		01633	Start date/time
9	9	250	CWE	R	[11]	0485	01635	Priority
1	12	10	ID	Х	[00]	0427	01638	Conjunction

This cycle of the IHE Laboratory Technical Framework does not use TQ2 segment, and uses only one occurrence of TQ1 segment.

650 **TQ1-7 Start date/time (TS)**, conditional.

HL7 definition: This field may be specified by the requester, in which case it indicates the earliest date/time at which the services should be started. In many cases, however, the start date/time will be implied or will be defined by other fields in the service request record (e.g., urgency - STAT). In such a case, this field will be empty.

- 655 Condition predicate: This field is used in messages from the requester to the filler (Order Placer to Order Filler in LAB-1, Order Filler to Automation Manager in LAB-4, Automation Manager to LD in LAB-21 and LAB-22) in cases where the requester wants to enforce a starting date/time for the execution of the ordered tests.
- As an example, if an order is placed with the specimen collection scheduled to be performed by a placer staff tomorrow morning, field TQ1-7 will be populated with this scheduled collection time so that the order filler knows that this order will not start until that time and no specimen is to be expected until then.

TQ1-9 Priority (CWE), required.

This field defines the priority of the order. The values authorized by the IHE Laboratory Technical Framework are this subset of HL7 table 0485 - Priority codes:

HL7 Table 0485 - Priority Codes

Value	Description	Comment	
S	Stat	With highest priority	
А	ASAP	Fill after S orders	
R	Routine	Default	
Р	Preop		
С	Callback		

Value	Description	Comment
Т	Timing critical	A request implying that it is critical to come as close as possible to the requested time, e.g., for a trough anti-microbial level.

Note: Transactions LAB-1, LAB-2 and LAB-3 restrict the usage to the first 6 values: S, A, R, P, C, T

TQ1-12 Conjunction (ID), not supported.

670 This field is conditional in HL7: It has to be valued only in case there is more than one TQ1 segment. As this IHE Framework restricts TQ1 to one single occurrence this field shall never be valued.

C.7 SPM – Specimen Segment

HL7 v2.5: chapter 7 (7.4.3)

675

Table C.7-1: SPM - Specimen Segment

SEQ	LEN	DT	Usage	Card.	TBL #	ITEM#	Element name
1	4	SI	R	[11]		01754	Set ID – SPM
2	80	EIP	RE	[01]		01755	Specimen ID
3	80	EIP	RE	[0*]		01756	Specimen Parent IDs
4	250	CWE	R	[11]	0487	01900	Specimen Type
5	250	CWE	Х	[00]	0541	01757	Specimen Type Modifier
6	250	CWE	0	[0*]	0371	01758	Specimen Additives
7	250	CWE	RE	[01]	0488	01759	Specimen Collection Method
8	250	CWE	RE	[01]		01901	Specimen Source Site
9	250	CWE	RE	[0*]	0542	01760	Specimen Source Site Modifier
10	250	CWE	RE	[01]	0543	01761	Specimen Collection Site
11	250	CWE	RE	[0*]	0369	01762	Specimen Role
12	20	CQ	Х	[00]		01902	Specimen Collection Amount
13	6	NM	Х	[00]		01763	Grouped Specimen Count
14	250	ST	0	[01]		01764	Specimen Description
15	250	CWE	0	[0*]	0376	01908	Specimen Handling Code
16	250	CWE	RE	[01]	0489	01903	Specimen Risk Code
17	26	DR	RE	[01]		01765	Specimen Collection Date/Time
18	26	TS	С	[01]		00248	Specimen Received Date/Time
19	26	TS	0	[01]		01904	Specimen Expiration Date/Time
20	1	ID	С	[01]	0136	01766	Specimen Availability
21	250	CWE	С	[0*]	0490	01767	Specimen Reject Reason
22	250	CWE	0	[01]	0491	01768	Specimen Quality
23	250	CWE	0	[01]	0492	01769	Specimen Appropriateness
24	250	CWE	0	[0*]	0493	01770	Specimen Condition
25	20	CQ	0	[01]		01771	Specimen Current Quantity
26	4	NM	RE	[01]		01772	Number of Specimen Containers

SEQ	LEN	DT	Usage	Card.	TBL #	ITEM#	Element name
27	250	CWE	С	[01]		01773	Container Type
28	250	CWE	0	[01]	0544	01774	Container Condition
29	250	CWE	0	[01]	0494	01175	Specimen Child Role

SPM-1 Set ID – SPM (SI), required.

This field is used to identify SPM segment instances in messages where the SPM segment repeats. For the first (or only) occurrence of the segment, the sequence number is |1|; for the second occurrence, the sequence number is |2|; etc.

SPM-2 Specimen ID (EIP), required if available.

This field contains a unique identifier or pair of unique identifiers for the specimen, enterprisewide. Refer to section 2.4.6.1 for the details of the data type.

The transactions of profiles LAW and LBL use only the 1st component of datatype EIP.

685 SPM-3 Specimen Parent ID (EIP), required if available.

This field contains the identifier for the parent specimen, from which the specimen described by the segment instance has been extracted. Please refer to section 2.4.6.1 for the details of the data type.

The transactions of profiles LAW and LBL use only the 1st component of datatype EIP.

690 SPM-4 Specimen Type (CWE), required.

This field describes the precise nature of the entity that will be the source material for the observations. Valid coding systems for this field include HL7 table 0487 listed below, SNOMED CT, or any national coding scheme.

695

680

HL7 Table 0487

Value	Description	Comment
ABS	Abscess	
AMN	Amniotic fluid	
ASP	Aspirate	
BIFL	Bile fluid	
BLDA	Blood arterial	
BBL	Blood bag	
BLDC	Blood capillary	
BPU	Blood product unit	
BLDV	Blood venous	
BON	Bone	
BRO	Bronchial	
BRN	Burn	
CALC	Calculus (=Stone)	

Value	Description	Comment
CDM	Cardiac muscle	
CNL	Cannula	
CTP	Catheter tip	
CSF	Cerebral spinal fluid	
CVM	Cervical mucus	
CVX	Cervix	
COL	Colostrum	
BLDCO	Cord blood	
CNJT	Conjunctiva	
CUR	Curettage	
CYST	Cyst	
DIAF	Dialysis fluid	
DOSE	Dose med or substance	
DRN	Drain	
DUFL	Duodenal fluid	
EAR	Ear	
EARW	Ear wax (cerumen)	
ELT	Electrode	
ENDC	Endocardium	
ENDM	Endometrium	
EYE	Еуе	
EXG	Exhaled gas (=breath)	
FLT	Filter	
FIST	Fistula	
FLU	Body fluid, unsp	
GAS	Gas	
GAST	Gastric fluid/contents	
GEN	Genital	
GENC	Genital cervix	
GENL	Genital lochia	
GENV	Genital vaginal	
HAR	Hair	
IHG	Inhaled Gas	
IT	Intubation tube	
ISLT	Isolate	
LAM	Lamella	
LN	Line	
LNA	Line arterial	
LNV	Line venous	
LIQ	Liquid NOS	
MAR	Marrow	

Value	Description	Comment
MEC	Meconium	
MBLD	Menstrual blood	
MLK	Milk	
MILK	Breast milk	
NAIL	Nail	
NOS	Nose (nasal passage)	
ORH	Other	
PAFL	Pancreatic fluid	
PRT	Peritoneal fluid /ascites	
PLC	Placenta	
PLAS	Plasma	
PLB	Plasma bag	
PLR	Pleural fluid (thoracentesis fld)	
PPP	Platelet poor plasma	
PRP	Platelet rich plasma	
PUS	Pus	
RT	Route of medicine	
SAL	Saliva	
SMN	Seminal fluid	
SER	Serum	
SKN	Skin	
SKM	Skeletal muscle	
SPRM	Spermatozoa	
SPT	Sputum	
SPTC	Sputum - coughed	
SPTT	Sputum - tracheal aspirate	
STL	Stool = Fecal	
SWT	Sweat	
SNV	Synovial fluid (Joint fluid)	
TEAR	Tears	
THRT	Throat	
TISS	Tissue	
TISG	Tissue gall bladder	
TLGI	Tissue large intestine	
TLNG	Tissue lung	
TISPL	Tissue placenta	
TSMI	Tissue small intestine	
TISU	Tissue ulcer	
TUB	Tube NOS	
ULC	Ulcer	
UMB	Umbilical blood	

Value	Description	Comment	
UMED	Unknown medicine		
URTH	Urethra		
UR	Urine		
URC	Urine clean catch		
URT	Urine catheter		
URNS	Urine sediment		
USUB	Unknown substance		
VITF	Vitreous Fluid		
VOM	Vomitus		
BLD	Whole blood		
BDY	Whole body		
WAT	Water		
WICK	Wick		
WND	Wound		
WNDA	Wound abscess		
WNDE	Wound exudate		
WNDD	Wound drainage		

SPM-5 Specimen Type Modifier (CWE), not supported.

This field contains modifying or qualifying description(s) about the specimen type whenever the vocabulary used in SPM-4 lacks of precision.

The IHE Laboratory Framework precludes the use of SPM-5 and recommends to use field SPM 4 only, to characterize the type of material subject of investigation, using an appropriate vocabulary such as HL7 table 0487, or a more precise one if needed.

SPM-6 Specimen Additives (CWE), optional, repeatable.

HL7 definition: This field identifies any additives introduced to the specimen before or at the time of collection. These additives may be introduced in order to preserve, maintain or enhance the particular nature or component of the specimen.

The IHE Laboratory Technical Framework has not constrained the usage of this field yet, other than adopting HL7 table 0371 for valid values:

Value	Description	Comment
F10	10% Formalin	Tissue preservative
C32	3.2% Citrate	Blue top tube
C38	3.8% Citrate	Blue top tube
HCL6	6N HCL	24 HR Urine Additive
ACDA	ACD Solution A	Yellow top tube
ACDB	ACD Solution B	Yellow top tube
ACET	Acetic Acid	Urine preservative

HL7 Table 0371 – Additive/Preservative

705

IHE Laboratory Technical Framework, Volume 2x (LAB TF-2x): Appendices

Value	Description	Comment
AMIES	Amies transport medium	Protozoa
HEPA	Ammonium heparin	Green top tube
BACTM	Bacterial Transport medium	Microbiological culture
BOR	Borate Boric Acid	24HR Urine Additive
BOUIN	Bouin's solution	Tissue
BF10	Buffered 10% formalin	Tissue
WEST	Buffered Citrate (Westergren Sedimentation Rate)	Black top tube
BSKM	Buffered skim milk	Viral isolation
CARS	Carson's Modified 10% formalin	Tissue
CARY	Cary Blair Medium	Stool Cultures
CHLTM	Chlamydia transport medium	Chlamydia culture
CTAD	CTAD (this should be spelled out if not universally understood)	Blue top tube
ENT	Enteric bacteria transport medium	Bacterial culture
ENT+	Enteric plus	Stool Cultures
JKM	Jones Kendrick Medium	Bordetella pertussis
KARN	Karnovsky's fixative	Tissue
LIA	Lithium iodoacetate	Gray top tube
HEPL	Lithium/Li Heparin	Green top tube
M4	M4	Microbiological culture
M4RT	M4-RT	Microbiological culture
M5	M5	Microbiological culture
MICHTM	Michel's transport medium	IF tests
MMDTM	MMD transport medium	Immunofluorescence
HNO3	Nitric Acid	Urine
NONE	None	Red or Pink top tube
PAGE	Pages's Saline	Acanthaoemba
PHENOL	Phenol	24 Hr Urine Additive
KOX	Potassium Oxalate	Gray top tube
EDTK	Potassium/K EDTA	Deprecated. Replaced by EDTK15 and EDTK75
EDTK15	Potassium/K EDTA 15%	Purple top tube
EDTK75	Potassium/K EDTA 7.5%	Purple top tube
PVA	PVA (polyvinylalcohol)	O&P
RLM	Reagan Lowe Medium	Bordetella pertussis cultures
SST	Serum Separator Tube (Polymer Gel)	'Tiger' Top tube
SILICA	Siliceous earth, 12 mg	Gray top tube
NAF	Sodium Fluoride	Gray top tube
FL100	Sodium Fluoride, 100mg	Urine
FL10	Sodium Fluoride, 10mg	Urine
NAPS	Sodium polyanethol sulfonate 0.35% in 0.85% sodium chloride	Yellow (Blood Culture)

IHE Laboratory Technical Framework, Volume 2x (LAB TF-2x): Appendices

Value	Description	Comment
HEPN	Sodium/Na Heparin	Green top tube
EDTN	Sodium/Na EDTA	Dark Blue top tube
SPS	SPS(this should be spelled out if not universally understood)	Anticoagulant w/o bacteriocidal properties
STUTM	Stuart transport medium	Bacterial culture
THROM	Thrombin	Orange or Grey/Yellow (STAT Chem)
FDP	Thrombin NIH; soybean trypsin inhibitor (Fibrin Degradation Products)	Dark Blue top tube
THYMOL	Thymol	24 Hr Urine Additive
THYO	Thyoglycollate broth	Bacterial Isolation
TOLU	Toluene	24 Hr Urine Additive
URETM	Ureaplasma transport medium	Ureaplasma culture
VIRTM	Viral Transport medium	Virus cultures

710 SPM-7 Specimen Collection Method (CWE), required if available.

This field describes the procedure or process by which the specimen was collected. Valid coding systems for this field include HL7 table 0488 listed below, SNOMED CT, or any national coding scheme.

Value	Description	Comment
FNA	Aspiration, Fine Needle	
PNA	Aterial puncture	
BIO	Biopsy	
BCAE	Blood Culture, Aerobic Bottle	
BCAN	Blood Culture, Anaerobic Bottle	
BCPD	Blood Culture, Pediatric Bottle	
CAP	Capillary Specimen	
CATH	Catheterized	
EPLA	Environmental, Plate	
ESWA	Environmental, Swab	
LNA	Line, Arterial	
CVP	Line, CVP	
LNV	Line, Venous	
MART L	Martin-Lewis Agar	
ML11	Mod. Martin-Lewis Agar	
PACE	Pace, Gen-Probe	
PIN	Pinworm Prep	
KOFF P	Plate, Cough	
MLP	Plate, Martin-Lewis	

HL7 Table 0488 – Specimen Collection Method

Value	Description	Comment
NYP	Plate, New York City	
TMP	Plate, Thayer-Martin	
ANP	Plates, Anaerobic	
BAP	Plates, Blood Agar	
PRIM E	Pump Prime	
PUMP	Pump Specimen	
QC5	Quality Control For Micro	
SCLP	Scalp, Fetal Vein	
SCRA PS	Scrapings	
SHA	Shaving	
SWA	Swab	
SWD	Swab, Dacron tipped	
WOO D	Swab, Wooden Shaft	
TMOT	Transport Media,	
TMAN	Transport Media, Anaerobic	
TMCH	Transport Media, Chalamydia	
TMM4	Transport Media, M4	
TMM Y	Transport Media, Mycoplasma	
TMPV	Transport Media, PVA	
TMSC	Transport Media, Stool Culture	
TMUP	Transport Media, Ureaplasma	
TMVI	Transport Media, Viral	
VENIP	Venipuncture	

715 SPM-8 Specimen Source Site (CWE), required if available.

This field should be populated, particularly in microbiology, both in order and result messages when the specimen source site is known. Example: "EAR".

SPM-9 Specimen Source Site Modifier (CWE), required if available, repeatable.

This field should be populated, particularly in microbiology, both in order and result messages when the specimen source site modifier is known. Example: "LEFT" when the specimen has 720 been collected from the left ear. More than one source site modifier maybe populated.

SPM-10 Specimen Collection Site (CWE), required if available.

HL7 definition: This field differs from SPM-8-Specimen Source Site in those cases where the source site must be approached via a particular site (e.g., anatomic location). For example, in the case where a liver biopsy is obtained via a percutaneous needle, the collection site would be the

point of entry of the needle. For venous blood collected from the left radial vein, the collection site could be "antecubital fossa".

The IHE Laboratory Technical Framework leaves the usage of this field with no pre-specified vocabulary. HL7 user defined Table 0453 does not suggest any values.

730 SPM-11 Specimen Role (CWE), required if known by the sender, repeatable.

The allowed values are listed in HL7 user defined table 0369, complemented by IHE:

Value	Description	Comment
В	Blind Sample	
С	Calibrator, used for initial setting of calibration	
Е	Electronic QC, used with manufactured reference providing signals that simulate QC results	
F	Specimen used for testing proficiency of the organization performing the testing (Filler)	
G	Group (where a specimen consists of multiple individual elements that are not individually identified)	
L	Pool (aliquots of individual specimens combined to form a single specimen representing all of the components.)	
0	Specimen used for testing Operator Proficiency	
Р	Patient (human or other species)	
Q	Control specimen	
R	Replicate	
V	Verifying Calibrator, used for periodic calibration checks	
PSN	Human patient	added by IHE LAB TF, taken from HL7 V3 vocab
ANM	Animal	added by IHE LAB TF, taken from HL7 V3 vocab
MIC	Microorganism	added by IHE LAB TF, taken from HL7 V3 vocab
PLNT	Plant	added by IHE LAB TF, taken from HL7 V3 vocab
MAT	Material, non-living subject	added by IHE LAB TF, taken from HL7 V3 vocab

HL7 User-Defined Table 0369 – Specimen Role

Restricted value sets:

735 Transactions LAB-1, LAB-2 and LAB-3 deal with orders and results basically related to specimens collected from a patient and in some cases specimens collected from a non-person or even non-living subject (suspected rabid fox, spoiled water, rotten meat, isolated microorganism...) Therefore in these transactions, the only valid values are: "P" (patient, human or not), "PSN" (human patient), "ANM" (animal), "MIC" (microorganism subject), "PLNT"

(vegetable subject), "MAT" (non-living subject e.g., air, water, instrument, food...) 740

Transactions LAB-4 and LAB-5 use the same value set as LAB-1, LAB-2 and LAB-3, plus one extra value: "Q" (control specimen) used on Work Orders and results related to quality control specimens.

The other transactions of the Laboratory Technical Framework using the SPM segment use the values in the table above, with no particular restriction.

SPM-12 Specimen Collection Amount (CQ), not supported.

HL7 definition: This field specifies the volume (quantity and units) of the collected specimen. The field has two components: <Quantity (NM)>^<Units (CE)>

The IHE Laboratory Technical Framework in its current release does not use this field.

750 In particular, the volume of a 24 hour urine specimen is carried in the OML message placing the Order (or the Work Order) as an observation in itself, using one or two OBX segments, as in the example below:

755 SPM 2 654_2^chemistry | UR | | | | | | | | | | 200310060735 200310060821 | Y | | | | | 1 OBX 1 | NM 13362-9^URINE COLLECTION DURATION^LN | 24 | Hr | | | | F | | 200309060735 OBX 2 | NM 19153-6^URINE SPECIMEN VOLUME^LN | 980 | m1 | | | | F | | 200309060735

SPM-13 Grouped Specimen Count (NM), not supported.

The IHE Laboratory Technical Framework in its current release does not use this field, since none of its Transaction deals with grouped specimens.

SPM-14 Specimen Description (ST), optional.

HL7 definition: This is a text field that allows additional information specifically about the specimen to be sent in the message.

The IHE Laboratory Technical Framework has not constrained the usage of this field yet.

765 SPM-15 Specimen Handling Code (CWE), optional, repeatable.

HL7 definition: This field describes how the specimen and/or container need to be handled from the time of collection through the initiation of testing.

IHE Laboratory usage: This field may be used in messages placing an Order (in LAB-1) or a Work Order (in LAB-4) or a Work Order Step (in LAB-21 and LAB-22) as well as in messages carrying labeling instructions (in LAB-61 and LAB-62).

The allowed values are listed in HL7 user defined table 0369, complemented by IHE:

Code	Description	Comment/Usage Note/Definition
C37	Body temperature	Critical to keep at body temperature: 36 - 38° C.
AMB	Ambient temperature	Keep at ambient (room) temperature, approximately 22 ± 2 degrees C. Accidental refrigeration or freezing is of little consequence
CAMB	Critical ambient temperature	Critical ambient – must not be refrigerated or frozen.

HL7 User-Defined Table 0376 – Specimen Handling Code

Code	Description	Comment/Usage Note/Definition
REF	Refrigerated temperature	Keep at refrigerated temperature: 4-8° C. Accidental warming or freezing is of little consequence
CREF	Critical refrigerated temperature	Critical refrigerated – must not be allowed to freeze or warm until immediately prior to testing
FRZ	Frozen temperature	Keep at frozen temperature: -4° C. Accidental thawing is of little consequence
CFRZ	Critical frozen temperature	Critical frozen – must not be allowed to thaw until immediately prior to testing
DFRZ	Deep frozen	Deep frozen: -16 to -20° C.
UFRZ	Ultra frozen	Ultra cold frozen: ~ -75 to -85° C. (ultra cold freezer is typically at temperature of dry ice).
NTR	Liquid nitrogen	Keep in liquid nitrogen.
PRTL	Protect from light	Protect from light (e.g., wrap in aluminum foil).
CATM	Protect from air	Critical. Do not expose to atmosphere. Do not uncap.
DRY	Dry	Keep in a dry environment.
PSO	No shock	Protect from shock.
PSA	Do not shake	Do not shake.
UPR	Upright	Keep upright. Do not turn upside down.
MTLF	Metal Free	Container is free of heavy metals including lead.

SPM-16 Specimen Risk Code (CWE), required if available.

This field contains any known or suspected specimen hazards.

Condition predicate: This field shall be populated if known in OML messages sent by the Order Placer, within transaction LAB-1, and OML messages sent by the Order Filler within transactions LAB-2 and LAB-4. The allowed values are given by HL7 user-defined table 0489:

780

HL7 User-Defined Table 0489 – Risk Codes

Code	Description	Comment/Usage Note/Definition
BIO	Biological	The dangers associated with normal biological materials (i.e., potential risk of unknown infections). Routine biological materials from living subjects.
COR	Corrosive	Material is corrosive and may cause severe injury to skin, mucous membranes and eyes. Avoid any unprotected contact.
ESC	Escape Risk	The entity is at risk for escaping from containment or control.
AGG	Aggressive	A danger that can be associated with certain living subjects, including humans.
IFL	MaterialDangerInflamma ble	Material is highly inflammable and in certain mixtures (with air) may lead to explosions. Keep away from fire, sparks and excessive heat.
EXP	Explosive	Material is an explosive mixture. Keep away from fire, sparks, and heat.
INF	MaterialDangerInfectious	Material known to be infectious with human pathogenic microorganisms. Those who handle this material must take precautions for their protection.
BHZ	Biohazard	Material contains microorganisms that are an environmental hazard. Must be handled with special care.

Code	Description	Comment/Usage Note/Definition
INJ	Injury Hazard	Material is solid and sharp (e.g., cannulas.) Dispose in hard container.
POI	Poison	Material is poisonous to humans and/or animals. Special care must be taken to avoid incorporation, even of small amounts.
RAD	Radioactive	Material is a source for ionizing radiation and must be handled with special care to avoid injury of those who handle it and to avoid environmental hazards.

SPM-17 Specimen Collection Date/Time (DR), required if available.

Definition: The date and time when the specimen was acquired from the source. The use of the Date Range data type allows for description of specimens collected over a period of time, for example, 24-hour urine collection. For specimens collected at a point in time, only the first component (start date/time) will be populated

SPM-18 Specimen Received Date/Time (TS), conditional.

The time that the specimen is received at the laboratory.

785

Condition predicate: This field shall be populated in OML messages sent by the Order Filler, within transactions LAB-1 (all use cases), LAB-2 and LAB-3, if the specimen has been received

790 by the laboratory. In other words this field is RE for the Order Filler actor in both transactions LAB-1, LAB-2 and LAB-3.

SPM-19 Specimen Expiration Date/Time (TS), optional.

HL7 definition: This field is the date and time the specimen can no longer be used for the purpose implied by the order.

795 The IHE Laboratory Technical Framework has not constrained the usage of this field yet.

SPM-20 Specimen Availability (ID), conditional.

This describes whether the specimen, as it exists, is currently available to use in an analysis. The two authorized values are "Y" (yes) or "N" (no).

Condition predicate: This field shall be populated in messages sent by the Order Filler, within transactions LAB-1, LAB-2 and LAB-3. The value 'N' indicates either that the laboratory hasn't received the specimen yet, or that it has rejected the received specimen.

The value of this field can be implicitly derived from ORC-5 (e.g., ORC-5 = 'IP' implicitly means that the specimen has arrived, otherwise the test could not be in progress).

If SPM-20 = "N" and ORC-5 is empty or valued with "SC" this means that the specimen has not been received yet. In that case SPM-21 is empty.

If SPM-20 = "N" and ORC-5 is valued with "CA" this means that the specimen has been rejected by the laboratory and the related Order(s) canceled. SPM-21 must be valued with a reject reason.

SPM-21 Specimen Reject Reason (CWE), conditional, repeatable.

This field describes one or more reasons the specimen is rejected for the ordered batteries.

810 Condition predicate: This field shall be populated whenever the laboratory rejects a specimen, .in OML messages sent by the Order Filler in transaction LAB-1, as well as in ORU or OUL messages sent by the Order Filler in transaction LAB-3.

HL7 Table 0490 lists valid values:

815

820

Value	Description	Comment
EX	Expired	
QS	Quantity not sufficient	
RB	broken container	
RC	Clotting	
RD	missing collection date	
R	missing patient ID number	
RE	missing patient name	
RH	Hemolysis	
RI	Identification problem	
RL	Improper labeling	
RM	labeling	
RN	contamination	
RP	missing phlebotomist ID	
RR	improper storage	
RS	name misspelling	

HL7 Table 0490 - Specimen Reject Reason

In case a reject reason is not coded, only SPM-21.2 is populated with the reason in a free text format.

SPM-22 Specimen Quality (CWE), optional.

HL7 definition: The degree or grade of excellence of the specimen at receipt. The filler populates this attribute.

The IHE Laboratory Technical Framework has not constrained the usage of this field yet.

SPM-23 Specimen Appropriateness (CWE), optional.

HL7 Definition: The suitability of the specimen for the particular planned use as determined by the filler.

825 The IHE Laboratory Technical Framework has not constrained the usage of this field yet.

SPM-24 Specimen Condition (CWE), optional, repeatable.

HL7 definition: A mode or state of being that describes the nature of the specimen.

The IHE Laboratory Technical Framework has not constrained the usage of this field yet.

SPM-25 Specimen Current Quantity (CQ), optional.

830 HL7 definition: This attributes contains the amount of specimen that currently exists or is available for use in further testing.

The IHE Laboratory Technical Framework has not constrained the usage of this field yet.

SPM-26 Number of Specimen Containers (NM), required if available.

HL7 Definition: This field identifies the number of containers for a given specimen. For sample receipt verification purposes; may be different from the total number of specimens that accompany the order.

Example: One 24 Hr urine specimen collected in two bottles.

SPM-27 Container Type (CWE), conditional.

The container(s) on or in which a specimen is transported.

840 Condition predicate:

This field shall be populated in ORL messages of transaction LAB-1, in the context of the use case "Order placed with specimens identified by a third party" defined in volume 1, when the third party is the Order Filler application.

This field shall be populated by the Label Information Provider in RSP messages of transaction LAB-62 and in OML messages of transaction LAB-61.

The IHE Laboratory Technical Framework does not further constrain the usage of this field, nor does it provide any preferred vocabulary for it. This can be done in national extensions of this framework.

SPM-28 Container Condition (CWE), optional.

850 HL7 definition: This attributes contains the amount of specimen that currently exists or is available for use in further testing.

The IHE Laboratory Technical Framework does not constrain the usage of this field yet, nor provides any preferred vocabulary for it.

SPM-29 Specimen Child Role (CWE), optional.

855 HL7 Definition: For child specimens, this field identifies the relationship between this specimen and the parent specimen. If this field is populated, then SPM-3-Specimen Parent ID must be populated. This field differs from SPM-15-Specimen Role in that this field refers to the role of this specimen relative to a parent role rather than the role of this specimen to the ordered service.

The IHE Laboratory Technical Framework does not constrain the usage of this field yet.

C.8 SAC – Container Detail Segment

HL7 v2.5: chapter 13

865

The IHE Laboratory Technical Framework uses some of the fields of the SAC segment listed below. It allows all other fields to be optionally used, except those superseded by fields of the SPM segment.

SEQ	LEN	DT	Usage	Card.	TBL #	ITEM#	Element name
3	80	EI	RE	[01]		01331	Container Identifier
4	80	EI	С	[01]		01332	Primary (parent) Container Identifier
6	300	SPS	Х	[00]		00249	Specimen Source
10	80	EI	0	[01]		01337	Carrier Identifier
11	80	NA	0	[01]		01338	Position in Carrier
13	80	EI	0	[01]		01340	Tray Identifier
14	80	NA	0	[01]		01341	Position in Tray
15	250	CE	0	[0*]		01342	Location

Table C.8-1: SAC Segment

SAC-3 Container Identifier (EI), required if available.

SAC-3 field identifies the container. This field is the container's identifier assigned by the
 corresponding equipment. A container may contain the primary (original) specimen or an aliquot (secondary sample) of that specimen. For primary sample this field contains Primary Container
 ID; for bar-coded aliquot samples this field contains Aliquot Container ID.

SAC-4 Primary (parent) Container Identifier (EI), conditional.

Condition predicate: This field is used only in transactions LAB-4 and LAB-5, LAB-21, LAB22, LAB-23, LAB-26, LAB-61 and LAB-62 when dealing with an aliquoted specimen. In that case, SAC-3 and SAC-4 are used simultaneously as described below:

If SAC-4 field is filled in, it identifies the primary container from which this specimen came. For primary samples this field is empty; for aliquot samples this field should contain the identifier of primary container.

880 SAC-6 Specimen Source (SPS), not supported.

This field is superseded by the SPM segment.

SAC-10 Carrier Identifier (EI), optional.

HL7 definition: This field identifies the carrier. It is the ID (e.g., number or bar code) of the carrier where the container (e.g., tube) is located.

885 The IHE Laboratory Technical Framework has not constrained the usage of this field yet.

SAC-11 Position in Carrier (NA), optional.

 $\label{eq:components: Value1 (NM) > ^ <Value2 (NM) > ^ <Value3 (NM) > ^ <Value4 (NM) > ^ < () > \\$

HL7 definition: This field identifies the position of the container in the carrier (e.g., 1...3...). The sub-components allow, if necessary, to transfer multiple axis information, e.g., 2-dimensional carrier (XAY)

890 dimensional carrier (X^{Y}).

The IHE Laboratory Technical Framework has not constrained the usage of this field yet.

SAC-13 Tray Identifier (EI), optional.

HL7 definition: This field identifies the tray identifier (e.g., a number of a tray or a bar code on the tray), where the container carrier is located.

895 The IHE Laboratory Technical Framework has not constrained the usage of this field yet.

SAC-14 Position in Tray (NA), optional.

Components: <Value1 (NM)> ^ <Value2 (NM)> ^ <Value3 (NM)> ^ <Value4 (NM)> ^ < ()>

HL7 definition: This field identifies the position of the carrier in the tray. The sub-components allow, if necessary, to transfer multiple axis information, e.g., 2-dimensional tray (X^Y).

900 The IHE Laboratory Technical Framework has not constrained the usage of this field yet.

SAC-15 Location (CE), optional.

HL7 definition: This field is the physical location that the specimen was at the time that the transaction was initiated. The location description can vary with the LAS. For example, it can be an X, Y, Z coordinate in a storage system; a refrigerator number and drawer number where the

905 container-carrier-tray is located; or it can be the name of the institution and the laboratory which owns the container currently. The repeating of this field allows for hierarchical representation of location (lowest level first), e.g., shelf number, refrigerator storage id, lab name, institution name, etc.

The IHE Laboratory Technical Framework has not constrained the usage of this field yet.

- 910 General rules concerning the communication of specimen id and container id:
 - In all IHE LAB profiles, when a message references a primary specimen identified and labeled, the identifier (e.g., bar-coded) appearing on the label represents the content of field SPM-2.
 - In IHE LAB profiles handling workflows between the clinical laboratory and external parties (LTW, LBL, ILW, LPOCT), the specimen identifier is identical to the identifier appearing (e.g., bar coded) on the container that holds this specimen. The proper field to carry this identifier in these profiles is SPM-2 "Specimen identifier".
 - In IHE LAB profiles handling automated workflows internal to the clinical laboratory (LDA, LAW), the SAC segment is required and carries the "specimen in container" identification.

915

C.9 OBX - Observation/Result Segment

HL7 v2.5.1: chapter 7 (7.4.2)

925

Table C.9-1: OBX Segment

SEQ	LEN	DT	Usage	Card.	TBL#	ITEM#	Element name
1	4	SI	R	[11]		00569	Set ID – OBX
2	2	ID	С	[01]	0125	00570	Value Type
3	250	CE	R	[11]		00571	Observation Identifier
4	20	ST	С	[01]		00572	Observation Sub-ID
5	99999	Varies	С	[01]		00573	Observation Value
6	250	CE	С	[01]		00574	Units
7	60	ST	RE	[01]		00575	References Range
8	5	IS	RE	[0*]	0078	00576	Abnormal Flags
9	5	NM	Х	[00]		00577	Probability
10	2	ID	Х	[00]	0080	00578	Nature of Abnormal Test
11	1	ID	R	[11]	0085	00579	Observation Result Status
12	26	TS	Х	[00]		00580	Effective Date of Reference Range
13	20	ST	С	[01]		00581	User Defined Access Checks
14	26	TS	RE	[01]		00582	Date/Time of the Observation
15	250	CE	RE	[01]		00583	Producer's ID
16	250	XCN	RE	[01]		00584	Responsible Observer
17	250	CE	С	[01]		00936	Observation Method
18	22	EI	0	[0*]		01479	Equipment Instance Identifier
19	26	TS	RE	[01]		01480	Date/Time of the Analysis
20							Reserved by HL7 for future use
21							Reserved by HL7 for future use
22							Reserved by HL7 for future use
23	567	XON	С	[01]		02283	Performing Organization Name
24	631	XAD	0	[01]		02284	Performing Organization Address
25	3002	XCN	0	[01]		02285	Performing Organization Director Name

OBX-1 Set ID - OBX (SI), required.

This field contains the sequence number of the OBX.

OBX-2 Value Type (ID), conditional.

- 930 Condition predicate: This field shall be valued if OBX-5 (Observation Value) is populated. The Value Type field should be filled according to HL7 Version 2.5 standard (table 0125). For example, if the result is ">300" the Value Type "SN" (Structured Numeric) SHALL be used instead of the "ST" (String) value type that was used in previous versions of HL7. See the details and the examples in the HL7 V2.5 (7.4.2). For an observation that consists of a time
- 935 measurement (e.g., bleeding time) the TM Value Type is preferred to NM but this is not made mandatory.

OBX-3 Observation Identifier (CE), required.

The usage of LOINC(r) test codes for the identification of tests is strongly recommended. Details of this free vocabulary can be found at <u>http://www.loinc.org</u>.

940 The first and third sub-fields "Identifier" and "Name of Coding System" are required in all transactions. The value of the "Name of Coding System" in the case of LOINC is "LN".

In transaction LAB-3 the second sub-field "Text" is mandatory, which allows the Order Result Tracker to manage the results without the help of Test Master File.

The last three sub-fields are optional in all transactions.

945 **OBX-4 Observation Sub-ID** (ST), conditional.

HL7 Definition: This field is used to distinguish between multiple OBX segments with the same observation ID organized under one OBR.

Condition predicate:

This field is required in two situations:

950

955

965

- 1. In a result message (ORU or OUL) when the OBR segment reports the results of a microbiology culture, then the Observation Sub-ID of each related OBX segment must be populated.
- 2. In an order (OML) or result (ORU, OUL) message carrying observations, if under an OBR, there is more than one observation for the same Observation Identifier (OBX-3), then these multiple observations must value OBX-4 so that each OBX segment have a unique combination of OBX-3 (Observation Identifier) and OBX-4 (Observation Sub-ID) values.

In all other situations this field is optional.

960 Note: For usage of this field in microbiology see section 3.11 "Microbiology Reporting Rules" and the microbiology example in section 19.5)

OBX-5 Observation Value (varies), conditional.

Condition predicate: This field is required unless the Observation Result Status field (OBX-11) is valued either with "D", or "I" or "X". The Observation Value field shall be valued according to the definition made in Chapter 7 of HL7 2.5 version.

OBX-6 Units (CE), conditional.

This field should be populated when there is an effective observation value (OBX-5 not empty) and when the type of this observation value is numeric (OBX-2 = "NM" or "SN"), and when this value is associated with a unit of measure. The content of this field shall be taken from the Unified Code for Units of Measure (UCUM).

970 Unified Code for Units of Measure (UCUM).

OBX-7 References Range (**ST**), required if available.

This field should be valued as described in HL7 V2.5 for all observations for which it is relevant. The References range that figures in this field is supposed to be related to age and sex of the

patient or to other parameters such as number of weeks of pregnancy when applicable, which makes the OBX-10 field (nature of abnormal test) unnecessary.

OBX-8 Abnormal Flags (IS), required if available.

This field is required when applicable. This field is repeatable in the IHE Laboratory Framework as in the standard. Among the possible values listed for this field in HL7 table 0078, the actors of IHE Laboratory Technical Framework should support the following values:

980

975

Value	Description	Comment
L	Below low normal	
Н	Above high normal	
LL	Below lower panic limits	
HH	Above upper panic limits	
Ν	Normal (applies to non-numeric results)	
А	Abnormal (applies to non-numeric results)	
AA	Very abnormal (applies to non-numeric units, analogous to panic limits for numeric units)	
Null	No range defined, or normal ranges don't apply	
S	Susceptible. Indicates for microbiology susceptibilities only.	
R	Resistant. Indicates for microbiology susceptibilities only.	
Ι	Intermediate. Indicates for microbiology susceptibilities only.	
MS	Moderately susceptible. Indicates for microbiology susceptibilities only.	
VS	Very susceptible. Indicates for microbiology susceptibilities only.	

HL7	Table	0078
-----	-------	------

The S, R, I, MS and VS values shall be used to indicate the interpreted result of susceptibilities in microbiology, in case the value field (OBX-5) contains a numeric value that represents the MIC (Minimum Inhibitive Concentration). In case the order filler only reports the interpreted

- 985 result for susceptibilities, the S, R, I, MS and VS value could be filled in the value field (OBX-5) with a Value Type (OBX-2) set to "ST".
 - Note: For reporting antimicrobial susceptibilities in microbiology see section 3.11 "Microbiology Reporting Rules" and the microbiology example in section 19.5)

OBX-11 Observation Result Status (ID), required.

990 This field should be filled according to HL7 Table 0085 described in Chapter 7 of HL7. In this version of the Laboratory Technical Version, the possible values for this field are a subset of this table:

Value	Description	Comment
0	Order detail description only (no result)	This can be used in LAB-3 to provide the Order Result Tracker with the list of individual tests that will be performed
Ι	Specimen in lab; results pending	This can be used in LAB-3 to provide the Order Result Tracker with the list of individual tests that are being performed
D	Deletes the OBX record	This status should be used when the sender of a results message (analyzer, AM, POCDM, Order Filler) wants to

49

HL7 Table 0085

Value	Description	Comment
		cancel a false result transmitted in a former message, in the situation where the right result is still pending. The result should NEVER be shown to clinical users.
R	Results entered – not verified	In results messages sent by analyzer, AM, POCDM: result not technically validated. In transaction LAB-3: result not clinically validated.
Р	Preliminary results	In results message sent by analyzer, AM, POCDM: preliminary result technically validated but can still change In transaction LAB-3: preliminary result clinically validated but can still change
F	Final results; Can only be changed with a corrected result.	Can only be changed with a corrected result. In LAB-1 and LAB-3, a final result is clinically validated. In results message sent by analyzer, AM, POCDM, a final result is technically validated.
С	Record coming over is a correction and thus replaces a final result	This status may be used only after an 'F' or a 'C' status.
Х	Results cannot be obtained for this observation	Tests that have this status have to be shown to the user.

995 Note: For the conditions of use of these values, please read section 3.10 "Correlations of status between ORC, OBR and OBX".

OBX-12 Effective Date of Reference Range (TS), not supported.

Since the Reference range given by the order filler is the one that applies to the Observation result taking into account other parameters such as patient age or sex; there is no need to manage the present field. The Order Result Tracker should store the observation result and its associated.

1000 the present field. The Order Result Tracker should store the observation result and its associated reference range. In case the Order Result Tracker offers the capability to compare results of the same observation over different requests, it should then associate each result with its associated reference range.

OBX-13 User Defined Access Checks (ST), conditional.

1005 Condition predicate: In transaction LAB-3, the Order Filler should value this field with a "P" when it wants to inform the Order Result Tracker of restricted access on some results to privileged users.

OBX-14 Date/Time of the Observation (TS), required if available.

This field should be valued when the OBX-5 field (Value field) is also valued. In very exceptional case this information may be unknown by the Order Filler (case the test is transmitted in a reference lab and observation date and time is not returned together with the result), this field can be null and the Order Result Tracker should not generate an error.

In all cases, the observation date-time is the physiologically relevant date-time or the closest approximation to that date-time. For tests performed on specimens, which is the case in the Laboratory Technical Framework, the relevant date-time is the specimen's collection date-time.

OBX-15 Producer's ID (**CE**), required if available.

This field is required in case the observation was not produced by the sending organization.

OBX-16 Responsible Observer (XCN), required if available.

This field is required when the observation result status (OBX-11) is valued with "D" or "R" or 1020 "P" or "F" or "C" or "X" and the Producer's ID field is not valued. It should contain the identity of the observer that causes the change of the observation result status. Only the first component (ID number) of this field is necessary, provided that it is possible to retrieve the full identity of responsible person in the Order Filler system with only this ID number.

OBX-17 Observation Method (CE), conditional.

1025 Condition predicate: This field is required when the value of the result may be dependent of the Observation Method and the Observation Identifier does not permit to identify the Method. With some Observation Identifiers such as LOINC® Codes, the identifier also identifies the Method, in which case this field does not need to be valued.

OBX-18 Equipment Instance Identifier (EI), optional.

1030 HL7 definition: This field identifies the Equipment Instance (e.g., Analyzer, Analyzer module, group of Analyzers,...) responsible for the production of the observation. This is the identifier from an institution's master list of equipment, where the institution is specified by the namespace ID or if it is blank, then by the "Producer's ID" (OBX-15).

This repeatable field carries the instrument context of a laboratory result. The repeating of this field allows for the hierarchical representation of the equipment (lowest level first), e.g., module of an instrument, instrument consisting of modules, cluster of multiple instruments, etc.

OBX-19 Date/Time of the Analysis (TS), required if available.

HL7 definition: This field is used to transfer the time stamp associated with generation of the analytical result by the instrument specified in Equipment Instance Identifier (see above).

1040 This field should be valued when the OBX-5 field (Value field) is also valued. It represents the effective date-time the test was performed on the analyzer or on the manual workbench.

OBX-23 Performing Organization Name (XON), conditional.

This field has been added by release 2.5.1 of HL7. It specifies the laboratory that produced the test result described in this OBX segment. When this field is null, the receiving system assumes that the observations were produced by the sending organization.

Condition predicate: This field shall be valued in transaction LAB-3 when the test result carried by this OBX is produced by an outside laboratory, subcontracting a part of the order. In that case, this field shall be populated with the name of the subcontractor laboratory.

OBX-24 Performing Organization Address (XAD), optional.

1050 This field has been added by release 2.5.1 of HL7. It specifies the address of the laboratory that produced the test result described in this OBX segment.

This field may be valued in transaction LAB-3 when the test result carried by this OBX is produced by an outside laboratory, subcontracting a part of the order. If populated the field carries the address of the subcontractor laboratory.

1055 The IHE Laboratory Technical Framework does not constrain the usage further than this. Some national extensions of this Technical Framework (for example the US extension to deal with a CLIA amendment) may enforce this field to be valued whenever OBX-23 is valued.

OBX-25 Performing Organization Director Name (XCN), optional.

This field has been added by release 2.5.1 of HL7. It specifies the director of the laboratory that produced the test result described in this OBX segment.

This field may be valued in transaction LAB-3 when the test result carried by this OBX is produced by an outside laboratory, subcontracting a part of the order. If populated the field carries the director's name of the subcontractor laboratory.

The IHE Laboratory Technical Framework does not constrain the usage further than this. Some national extensions of this Technical Framework (for example the US extension to deal with a CLIA amendment) may enforce this field to be valued whenever OBX-23 is valued.

C.10 Correlations of Status between ORC, OBR, OBX

C.10.1 Semantics of the Main Status Code Associations

1070

In HL7 version 2.5 a change in the status of an observation is identified by a combination of the Trigger Event field contained in segment MSH, the ORC-5 (Filler Order status) field, the OBR-25 (Order Result Status) field and the OBX.11 (Observation Result Status) field. OBX-11 contains the status of an individual test, OBR-25 the status of the entire order.

Order Table 0038 (ORC-5)	Request Table 0123 (OBR-25)	Result Table 0085 (OBX-11)	Description (combined from 3 tables)
	0	0	Order received; specimen not yet received. Order detail description only (OBX contains no result).
			This value should only be used in ORL event acknowledgment messages. It should not be used in OML messages.
SC	S		No results available; procedure scheduled, but not done. The specimen may not have arrived at the laboratory. No OBX is present
IP	Ι	Ι	In process; The specimen is available in the laboratory; results are pending; the procedure is incomplete
		D	Deletes the OBX record
А	R	R	(Some) results entered not yet verified
А	Р	Р	(Some) preliminary verified results: (technically validated in LAB-5, clinically validated in LAB-3). The final results are not yet obtained
СМ	F	F	Final results; results stored and verified : (technically validated in LAB-5, clinically validated in LAB-3). Can only be changed with a corrected result.
(CM)	С	С	Record coming over is a correction and thus replaces a final result

 Table C.10.1-1: Summary of the 3 Relevant Reference Tables:

Order	Request	Result	Description (combined from 3 tables)
Table	Table	Table	
0038	0123	0085	
(ORC-5)	(OBR-25)	(OBX-11)	
CA	Х	Х	(OBX) Results cannot be obtained for this observation. (ORC/OBR) No results available; Order canceled.

1075

Notes:

The status codes used in ORC-5 are less 'atomic' than those used in OBR-25/OBX-11. If there is no direct 'semantic match' the ORC-5 column lists the closest equivalent between braces.

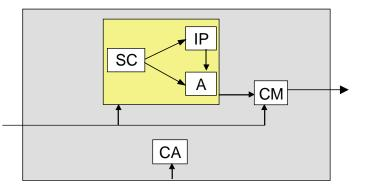
1080

The table shown above contains a description of the semantics of the code values used by these fields. Please note that this table does not identify all possible relationships of the various status fields. The relationship between the various status fields are described below.

C.10.2 Status Transition Diagrams

1085 C.10.2.1 ORC-5: Order Status

The status fields of an order and the associated result express the status of the order and result as they are processed and finalized. The transition of the coded values used in the status fields is shown below:



SC: In process, scheduled,
specimen may not be available
yet
IP: In process, specimen available
in laboratory
A: Some but not all results
available
CM: Order is completed
CA: Order canceled (at any stage of the process)

1090

Figure C.10.2.1-1: The ORC-5 status transition diagram

The status diagram in figure C.10.2.1-1 above shows that, during normal processing, the initial status code in ORC-5 will be SC, IP, A or CM. If the status code equals SC, the next status code could be IP, A, CM or SC. If the status code equals IP, the next status code could be A, CM or IP. The special status codes CA (order was canceled) may occur at any stage of processing.

1095

C.10.2.2 OBR-25: Order Result Status

O: Order received. Specimen not yet received S: Scheduled, specimen may not be available yet

I: Specimen available, results pending **R**: Some results available, not verified, i.e., not technically (LAB-5) or clinically (LAB-3) validated

P: Preliminary (partial) results verified, i.e., technically (LAB-5) or clinically (LAB-3) validated

F: Final results verified, i.e., technically (LAB-5) or clinically (LAB-3) validated
C: Correction after final results. Results still final and verified.
X: Order canceled (at any stage of the

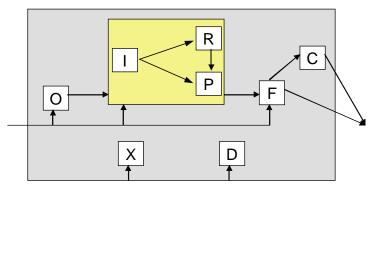
process)

1100

Figure C.10.2.2-1: The OBR-25 Status Transition Diagram

The status diagram in figure C.10.2.2-1 above shows that, during normal processing, the initial status code in OBR-25 will be O, F, or one of the four codes shown in the center block. If the status code equals S, the next status code could be either I, R, P, F or S. If the status code equals

1105 P, the next status code could be either F or P. If the status code equals F, the next status could be either F or C. The special status code X (order canceled) may occur at any stage of processing.



1110

1130

C.10.2.3 OBX-11: Observation Result Status

O: Order detail description only. No result I: Specimen in lab, results pending **R**: Result entered, not verified, i.e., not technically or clinically validated (depending on the transaction) **P**: Preliminary (partial) result verified, i.e., technically or clinically validated (depending on the transaction) **F**: Final result verified, i.e., technically or clinically validated (depending on the transaction) **C**: Correction after final result. Result still final and verified. **X**: Result cannot be obtained for this observation D: Deletes the OBX record

Figure C.10.2.3-1: The OBX-11 Status Transition Diagram

The status diagram in figure C.10.2.3-1 above shows that, during normal processing, the initial status code in OBX-11 will be O, F, or one of the three codes shown in the center block. If the status code equals I, the next status code could be either I, R, P or F. If the status code equals P, the next status code could be either F or P.

The special status codes X (Result cannot be obtained for this observation) and D may occur at any stage of processing.

1120 C.10.3 Relationship between the 3 Status Fields

The relationship between the 3 status fields is stated by the following rules:

- 1. The status as contained in the OBR-25 field cannot be "higher/more finalized" than the "lowest" status of any of the related individual tests (as contained in OBX-11). For example: OBR-25 can only be 'F' (Final) when all related OBX-11 fields contain 'F'.
- The status of the order as defined by the Order Fulfiller cannot be "higher/more finalized" than the status of the related request (as contained in OBR-25). For example: ORC-5 can only be 'CM' (Complete) when the related OBR-25 field contains 'F' (Final) or 'C' (Corrected).
 - 3. For the purposes of determining which status is "higher/more finalized", any OBX-11 status code value equal to X or D, and any OBR-25 status code value equal to X should be
 - compared as if the value was F.

C.11 Microbiology Reporting Rules

This section explains how messages carrying microbiology results shall be structured in transactions LAB-3, LAB-5 and LAB-23 of this IHE Laboratory Technical Framework.

- The requirements expressed in this section are aligned with Appendix A of the *"INTEROPERABLE LABORATORY RESULT REPORTING TO EHR (US REALM) RELEASE 1"* Implementation Guide and with Appendix A of the *"V 2.5.1 Implementation Guide: Orders & Observations; Ambulatory Care Lab Result (ELINCS), Release 1"*. Both implementation guides have been published by HL7 (*www.hl7.org*). These requirements on messages carrying
 microbiology results apply to the following exchanges:
 - 4. from analyzer to LAS (transaction LAB-23)
 - 5. from LAS to LIS (transaction LAB-5)
 - 6. from LIS to CIS/EMR in intra-hospital workflow (transaction LAB-3)

C.11.1 Principle

1145 The effective reporting of culture results and antimicrobial sensitivities requires that data across different OBR segments and OBX segments be appropriately associated (for example, to associate the correct antimicrobial sensitivity with the correct cultured organism when multiple organisms have grown). HL7 v2.5.1 provides specific mechanisms to represent such associations, which must be used when reporting culture and sensitivity results.

1150 C.11.2 Culture Results

Culture results typically report the identity of cultured organisms and (sometimes) quantify the degree to which such organisms appear in the cultured specimen. Such results shall be reported as described below.

C.11.2.1 Definition

1155 A "culture" is any microbiological test in which infectious organisms are identified and characterized by allowing the organisms present in a specimen to reproduce in predetermined media in laboratory. The cultured organisms may be bacteria, viruses, or parasites. The results of any such test must be reported according to the specification below.

C.11.2.2 An Example

1160 The following example shows the preliminary results of a sputum culture that identified Staphylococcus aureus and Beta hemolytic Streptococcus A.

```
MSH|...
PID|...
ORC|SC|||REQ885|A
OBR|1|ORD885-04A3X|5788475-04333^05D0642827^L-CL|5863^Spt Routine
Cult^99Lab^5863^Spt Routine Cult^99Lab||20070114||||L||||
G48482^Good^Robert^^^^^UPIN||||200701181430-0800|||P<cr>
OBX|1|CE|<u>11475-1^MICROORGANISM IDENTIFIED^LN<sup>1</sup>|1|</u>
<u>3092008^Staphylococcus aureus^SCT<sup>3</sup>||A|||P|...<cr>
OBX|2|SN|564-5^COLONY COUNT^LN|<u>1</u><sup>2</sup>|10000^-^90000||A|||P|...<cr>
OBX|3|CE|<u>11475-1^MICROORGANISM IDENTIFIED^LN<sup>1</sup>|2</u>|<u>412643004^Beta</u>
<u>hemolytic Streptococcus A^SCT<sup>3</sup>||A|||P|...<cr>
OBX|4|SN|564-5^COLONY COUNT^LN|<u>2</u><sup>2</sup>|<1000||A|||P|...<cr></u></u>
```

Superscript 1: OBX-3 Observation Identifier Superscript 2: OBX-4 Observation Sub-ID

1165

Superscript 3: OBX-5 Observation Value

Figure C.11.2.2-1: Example of Culture Results

C.11.2.3 OBX-3 Observation Identifier

For OBX segments in which a cultured organism is identified, an appropriate LOINC® code must be used, i.e., a code with the LOINC® component value of "MICROORGANISM IDENTIFIED". There are approximately 175 such LOINC® codes in version 2.15 of the LOINC® terminology, varying with respect to the method of culture and the specimen type.

The above example shows two organisms identified, reported with the LOINC® code 11475-1 in OBX-3.

1175 For OBX segments in which the colony count of a cultured organism is reported, an appropriate LOINC® code must be used, i.e., a code with the component value of "COLONY COUNT". There are approximately 10 such LOINC® codes in version 2.15 of the LOINC® terminology.

The above example shows two colonies counted, reported with the LOINC® code 564-5 in OBX-3.

1180 **C.11.2.4 OBX-4 Observation Sub-ID**

Each OBX segment that reports a culture result must have the Observation Sub-ID field populated. OBX segments that contain information pertaining to the same identified microorganism must be "grouped" via the same value in the Observation Sub-ID field. For example, the first two OBX segments in the example above contain information pertaining to the

1185 Staphylococcus Aureus organism identified in the sputum sample (in this case, the identity of that organism and its colony count). These OBX segments, therefore, both have the Observation

Sub-ID value of "1". The second two OBX segments contain information pertaining to the Betahemolytic Streptococcus A organism, and both have the Observation Sub-ID value of "2".

1190	Note 1: Even if only one OBX segment appears for each identified organism, the Observation Sub-ID field must be populated in these OBX segments, because the value of the Observation Sub-ID field is used to reference the appropriate OBX segment in subsequent reporting of antimicrobial sensitivities. Even in the case that only a single OBX segment is used to report a culture result, the Observation Sub-ID field must be populated, for the same reason. For example, if only one organism had been identified in the example above and no colony counts had been
1195	reported, the Observation Sub-ID field would still need to contain the value "1".
	Note 2: Within any OBR segment, the OBX segments must be sequenced such that they are grouped by their Observation Sub-ID values. For example, in the culture result shown above, the OBX segments with the Observation Sub-ID value "1" all appear before the OBX segments with the Observation Sub-ID value "2".
1200	
	Note 3: When the results of a specific culture are sent more than once (for example, as a preliminary result and later as a final result), the combination of OBX-3 (Observation Identifier) and OBX-4 (Observation Sub-ID) values for the identified organisms must be the same in each result message that is sent. This consistency allows the receiving
1205	system to correctly update the identified organisms as they are revised by the sending system. The example below shows the preliminary and the (subsequently sent) final values of a sputum culture, with the OBX-3 (Observation Identifier) and OBX-4 (Observation Sub-ID) values maintained correctly.




Figure C.11.2.4-1: Example of Successive Culture Results Messages

1210 C.11.2.5 OBX-5 Observation Value

The value of each organism identified by a culture must be represented by a coded entity (CE data type). Use of a standard coding system, such as SNOMED CT, will enable important reporting and decision-support capabilities for infectious diseases. When SNOMED codes are used, the SNOMED CT concept ID should appear in the first component of OBX-5 and the coding system designator "SCT" should appear in the third component. The second component should be populated with an accurate text description of the organism identified, typically the preferred display term as assigned by the SNOMED CT terminology. Regardless of the coding

system used, the first three components of OBX-5 must be populated with the code, text description, and coding-system designator, respectively.

1220

1230

1235

Note 1: Use of the SNOMED CT terminology is most useful for encoding the Observation Value in the OBX that identifies an organism (e.g., the first and third OBX segments in the sample message above). The Observation Value for colony counts or other observations related to the culture may be represented in any reasonable way chosen by the laboratory.

1225 C.11.3 Antimicrobial Sensitivities Results

Antimicrobial sensitivity (or susceptibility) results report the sensitivity of cultured microorganisms to specific antibiotics, a standard part of medical microbiology and critical to the treatment of infectious diseases. The reporting of such tests in a uniformly structured and coded manner allows EHR systems to assist in the selection or assessment of antibiotic therapies, thereby promoting effective care and patient safety.

Such tests shall be reported as described in this section.

C.11.3.1 Definition

An antimicrobial sensitivity test is any test that assesses the susceptibility of a microorganism previously identified via culture to one or more specific antibiotic medications. The results of such a test may indicate, for example, that the microorganism is "susceptible," "moderately susceptible," or "resistant" to a specific antibiotic.

C.11.3.2 An Example

The following example shows the final results of a sputum culture that identified Staphylococcus aureus and Beta hemolytic Streptococcus A, and the results of subsequent sensitivity testing on these organisms with respect to the antimicrobials Ampicillin and Amoxicillin/Clavulanate.

Note that the sensitivity tests were performed as "reflex tests," i.e., they were initiated by the laboratory in response to the positive culture results.

This example is a message ORU^R01 of transaction LAB-3, assuming that transaction LAB-2 has been used in the meantime to obtain a Placer Order Number for the sensitivity test orders.




Figure C.11.3.2-1: Example of complete microbiology reporting, with sensitivity

1255

Note 1: Each Placer Order Number (OBR-2) and each Filler Order Number (OBR-3) in this message is unique, in conformance with this IHE Laboratory Technical Framework. In particular, the order numbers in the sensitivity tests differ from the order numbers of the culture. The laboratory requisition all these orders belong to, is identified by its Placer Group Number REQ885 in ORC-4.

C.11.3.3 OBR-26 Parent Result

In the OBR segment of a sensitivity result, the value of the Parent Result field references the OBX segment for the identified organism that prompted the sensitivity testing. For example, the value in the Parent Result field of the first sensitivity result above is:

11475-1&MICROORGANISM IDENTIFIED&LN&783&CultOrg&99Lab^1^Staphylococcus aureus

which references the Observation ID (OBX-3), Observation Sub-ID (OBX-4), and the text component of the Observation Value (OBX-5.2) of the first OBX segment in the culture result.

The table below shows the correspondence between the components and sub-components of OBR-26 Parent Result field in the sensitivity result and the fields and components of the corresponding OBX segment in the culture result:

1270

Field OBR-26 - Parent Result (Sensitivity Result)

Component/Sub- Component in OBR-26	Usage	Referenced Field/Component in Parent OBX Segment
OBR-26.1 (1 st component)	R	
OBR-26.1.1 (1 st sub-component)	R	OBX-3.1 Observation Identifier.Identifier
OBR-26.1.2 (2 nd sub-component)	RE	OBX-3.2 Observation Identifier.Text
OBR-26.1.3 (3 rd sub-component)	RE	OBX-3.3 Observation Identifier.Name of Coding System
OBR-26.1.4 (4 th sub-component)	RE	OBX-3.1 Observation Identifier.Alt Identifier
OBR-26.1.5 (5 th sub-component)	RE	OBX-3.2 Observation Identifier.Alt Text
OBR-26.1.6 (6 th sub-component)	RE	OBX-3.3 Observation Identifier.Name of Alt Coding System
OBR-26.2 (2 nd component)	R	OBX-4 Observation Sub-ID
OBR-26.3 (3 rd component)	R	OBX-5.2 Observation Value.Text

Note 1: Because organisms identified in culture results must be reported as coded entities, one can safely assume that OBX-5.2 of the parent result will be the text representation of a coded entity.

C.11.3.4 OBR-29 Parent

OBR-29 references the values of the Placer Order Number (OBR-2) and the Filler Order Number (OBR-3) in the OBR segment of the culture result that spawned the sensitivity testing. OBR-29 must be populated when reporting the result of any reflex test, including an antimicrobial susceptibility.

In the example above, the value of OBR-29 for both sensitivity results is:

ORD885-04A3X^5788475-04333&&05D0642827&L-CL

1280 which reflects the values of OBR-2 and OBR-3 in the preceding culture result:

OBR-2: ORD885-04A3X OBR-3: 5788475-04333^05D0642827^L-CL

Referencing the OBR-2 and OBR-3 values of the "parent" culture allows a receiving system to uniquely associate sensitivity results with the culture results that generated them.

The table below shows the usage and semantic of the components of OBR-29 Parent field in the sensitivity result:

Component/Sub-Component	Usage
OBR-29.1 Placer assigned identifier (EI) \rightarrow OBR-2 of culture OBR	R
OBR-29.2 Filler assigned identifier (EI) \rightarrow OBR-3 of culture OBR	R

Field OBR-29 - Parent (EIP)

C.11.3.5 OBX-3 Observation Identifier

For sensitivity results, the Observation Identifier must be encoded using the LOINC® terminology. Specifically, the value of the observation identifier must be one of the LOINC®

1290 codes designated to identify antimicrobials tested within susceptibility panels, i.e., codes with a PROPERTY attribute of "SUSC". The LOINC® coding system includes approximately 1100 such codes, which cover all antimicrobials that are typically assessed in microbiology sensitivity testing.

Sample Values:

1295 1-8[^] ACYCLOVIR[^]LN

12-5^AMIKACIN:MIC^LN

193-3^CLINAMYCIN:MIC^LN

395-4^ PENICILLIN V:MLC^LN

C.11.3.6 OBX-5 Observation Value

1300 For sensitivity results, the Observation Value field may be represented in whatever manner suits the laboratory and is consistent with conventional practice (in particular the MIC value). The uniform coding of the Abnormal Flags field (see below) is more important for the automated processing of sensitivity results.

C.11.3.7 OBX-8 Abnormal Flags

1305 For sensitivity results, the value of the Abnormal Flags field must be one of the following values from Table 0078:

Value	Description					
S	Susceptible. Indicates for microbiology susceptibilities only.					
R	Resistant. Indicates for microbiology susceptibilities only.					
Ι	Intermediate. Indicates for microbiology susceptibilities only.					
MS	Moderately susceptible. Indicates for microbiology susceptibilities only.					
VS	VS Very susceptible. Indicates for microbiology susceptibilities only.					

Subset of HL7 Table 0078 for Antimicrobial Sensitivity

C.12 QAK – Query Acknowledgment Segment

This segment is used in the response to query messages of these Transactions:

- Query for Label Delivery Instruction [LAB-62]
 - Query for Work Order Step [LAB-22]

						-	
SEQ	LEN	DT	Usage	Card.	TBL#	ITEM #	Element name
1	32	ST	С	[01]		00696	Query Tag
2	2	ID	R	[11]	0208	00208	Query Response Status
3	250	CE	0	[01]	0471	01375	Message Query Name
4	10	NM	0	[01]		01434	Hit Count
5	10	NM	0	[01]		01622	This payload
6	10	NM	0	[01]		01623	Hits remaining

Table C.12-1: QAK Segment

QAK-1 Query Tag (ST), conditional.

1315 This field in the response message is echoing QPD-2 in the query message.

Condition predicate: QAK-1 shall be valued with the content of QPD-2 received in the query message.

QAK-2 Query Response Status (ID), required.

This mandatory field carries one of these values:

1320

HL7 Table 0208 - Query Response Status

Value	Description	Comment
OK	Data found, no errors (this is the default)	
NF	No data found, no errors	
AE	Application error	
AR		

C.13 MFI – Master File Identification Segment

This segment is used by transaction [LAB-51].

SEQ	LEN	DT	Usage	Card.	TBL#	ITEM#	Element name
1	250	CE	R	[11]	0175	00658	Master File Identifier
2	180	HD	R	[11]		00659	Master File Application Identifier
3	3	ID	R	[11]	0178	00660	File-Level Event Code
4	26	TS	0	[01]		00661	Entered Date/Time
5	26	TS	R	[11]		00662	Effective Date/Time

Table C.13-1: MFI – Master File Identification

SEQ	LEN	DT	Usage	Card.	TBL#	ITEM#	Element name
6	2	ID	R	[11]	0179	00663	Response Level Code

1325 MFI-1 Master File Identifier (CE), required.

It shall contain one of the values:

- OMA (Numerical Observation Master File)
- OMB (Categorical Observation Master File)
- OMD (Calculated Observations Master File)

1330 MFI-2 Master File Application Identifier (HD), required.

Contains a code of up to 180 characters which uniquely identifies the application responsible for maintaining this file at a particular site.

The value of this field shall be formatted by concatenating the values below using the "_" (underscore) character as a separator:

- the name of the application that owns the code set. This shall be equal to the value of the field MSH-3 Sending Application.
 - the type of master file. This shall be equal to the value of the field MFI-1 Master File Identifier.
 - the language of the (textual descriptions of the) code set. This shall be equal to the value contained in the field MSH-19 Principal Language of the Message.
 - (optional, if applicable) the version/revision of the code set. The character string used to identify a new version or revision should sort to be alphabetically "later" when compared to any previous versions or revisions.

The resulting identifier will have the form "SENDINGAPP_MFTYPE_LANGUAGE" or
 1345 "SENDINGAPP_MFTYPE_LANGUAGE_VERSION". The receiver should not attempt to deconstruct this string into its constituent elements; it should use the identifying string in its entirety. With the exception of version/revision all elements are available elsewhere in the message.

Examples include "Lab1_OMA_EN_1.2" or "X-PAS_OMB_FR".

1350 **MFI-3 File-Level Event Code (ID)**, required.

It shall contain the value REP (replace current version of this master file with the version contained in this message).

MFI-5 Effective Date/Time (TS), required.

Contains the date/time the Code Set Master expects that the event is to have been completed on the receiving system. The sending system should use the current date/time as a default. The Code Set Consumer shall process the event as soon as possible if the value of this field is in the past. If the value of this field is at some point in the future, then the Code Set Consumer shall process the event *before* that time.

1340

MFI-6 Response Level Code (ID), required.

1360 It shall contain the value ER. The acceptance status of the individual master file entries is only to be reported in case of an error. Since the IHE Laboratory Technical Framework uses the HL7 original acknowledgment mode, all MFA segments must be returned via the application-level acknowledgment message.

C.14 MFE – Master File Entry Segment

1365

SEQ	LEN	DT	Usage	Card.	TBL#	ITEM#	Element name		
1	3	ID	R	[11]	0180	00664	Record-Level Event Code		
2	20	ST	R	[11]		00665	MFN Control ID		
3	26	TS	0	[01]		00662	Effective Date/Time		
4	200	Varies	R	[11]		00667	Primary Key Value – MFE		
5	3	ID	R	[11]	0355	01319	Primary Key Value Type		

Table C.14-1: MFE – Master File Entry Segment

MFE-1 Record-Level Event Code (ID), required.

It shall contain the value MAD (add record to master file). Given that the file-level event code is REP, each MFE segment must have a record-level event code of MAD.

1370 MFE-2 MFN Control ID (ST),required.

The response level code is ER. It contains an identifier that uniquely identifies the change to the record.

MFE-4 Primary Key Value – MFE, required.

Uniquely identifies a record of the code set. The data type of this field is CE (coded element).
One unique identifier shall be provided; the last 3 components of the CE data type shall not be valued.

MFE-5 Primary Key Value Type (ID), required.

Contains the value CE (coded element).