Integrating the Healthcare Enterprise



IHE IT Infrastructure Technical Framework Supplement

10 Cross-Community Document Reliable Interchange (XCDR)

Trial Implementation

20 Date: September 9, 2016

Author: IHE ITI Technical Committee

Email: iti@ihe.net

Please verify you have the most recent version of this document. See here for Trial Implementation and Final Text versions and here for Public Comment versions.

15

Foreword

30

35

This is a supplement to the IHE IT Infrastructure Technical Framework V13.0. Each supplement undergoes a process of public comment and trial implementation before being incorporated into the volumes of the Technical Frameworks.

This supplement is published on September 9, 2016 for trial implementation and may be available for testing at subsequent IHE Connectathons. The supplement may be amended based on the results of testing. Following successful testing it will be incorporated into the IT Infrastructure Technical Framework. Comments are invited and may be submitted at http://www.ihe.net/ITI Public Comments. This supplement describes changes to the existing technical framework documents.

"Boxed" instructions like the sample below indicate to the Volume Editor how to integrate the relevant section(s) into the relevant Technical Framework volume.

Amend Section X.X by the following:

- Where the amendment adds text, make the added text bold underline. Where the amendment removes text, make the removed text bold strikethrough. When entire new sections are added, introduce with editor's instructions to "add new text" or similar, which for readability are not bolded or underlined.
- 45 General information about IHE can be found at: http://www.ihe.net.

Information about the IHE IT Infrastructure domain can be found at: http://www.ihe.net/IHE_Domains.

Information about the structure of IHE Technical Frameworks and Supplements can be found at: http://www.ihe.net/IHE_Process and http://www.ihe.net/IHE_Process and http://www.ihe.net/Profiles.

The current version of the IHE Technical Framework can be found at: http://www.ihe.net/Technical_Frameworks.

CONTENTS

22		
	Introduction to this Supplement	5
	Open Issues and Questions	5
	Closed Issues	6
	General Introduction	7
60	Appendix B - Transaction Summary Definitions	7
	Glossary	7
	Volume 1	
	40 Cross-Community Document Reliable Interchange (XCDR) Profile	8
	40.1 XCDR Actors, Transactions, and Content Modules	8
65	40.1.1 Actor Descriptions and Actor Profile Requirements	10
	40.2 XCDR Actor Options	10
	40.2.1 Basic Patient Privacy Enforcement	10
	40.3 XCDR Required Actor Groupings	10
	40.4 XCDR Overview	11
70	40.4.1 Concepts	11
	40.4.2 XCDR Use Cases	12
	40.4.2.1 XCDR Source Community with XDR	13
	40.4.2.1.1 XCDR Source Community with XDR Use Case Description	13
	40.4.2.1.2 XCDR Source Community with XDR Process Flow	14
75	40.4.2.2 XCDR Responding Community with XDR	14
	40.4.2.2.1 XCDR Responding Community with XDR Use Case Description	14
	40.4.2.2.2 XCDR Remote Community with XDR Process Flow	15
	40.4.2.3 XCDR Federated Communities with XCA	15
	40.4.2.3.1 XCDR Federated Communities with XCA Use Case Description	15
80	40.4.2.3.2 XCDR Federated Communities with XCA Process Flow	17
	40.4.2.4 XCDR in Cross-Community XDW Workflow	17
	40.4.2.4.1 XCDR Updating XDW Workflow Document Use Case Description	17
	40.4.2.4.2 XCDR Updating XDW Workflow Document Process Flow	19
	40.5 XCDR Security Considerations	19
85	40.6 XCDR Cross-Profile Considerations	20
	40.6.1 Grouping with the Initiating Gateway - XDR	
	40.6.2 Grouping with the Responding Gateway - XDS	21
	40.6.3 Grouping with the Responding Gateway - XDR	
	15.2 XDR Integration Profile Options	
90	15.2.4 Transmit Home Community ID Option	
	Volume 2 – Transactions	
	3.41.4.1.2.2 XDR Document Source Options	23
	3.41.4.1.3.1 Document Recipient Expected Actions	24
	3.80Cross-Gateway Document Provide [ITI-80]	
95	3.80.1 Scope	
	3.80.2 Actor Roles	
	3.80.3 Reference Standards	25
	3.80.4 Interaction Diagrams	2 <i>e</i>

$IHE\ IT\ Infrastructure\ Technical\ Framework\ Supplement-Cross-Community\ Document\ Reliable\ Interchange\ (XCDR)$

	3.80.4.1 Cross-Gateway Document Provide Request	26
100	3.80.4.1.1 Trigger Events	26
	3.80.4.1.2 Message Semantics	26
	3.80.4.1.3 Expected Actions	27
	3.80.4.1.3.1 Basic Patient Privacy Enforcement	27
	3.80.4.2 Cross-Gateway Document Provide Response	28
105	3.80.4.2.1 Trigger Events	
	3.80.4.2.2 Message Semantics	28
	3.80.4.2.3 Expected Actions	
	3.80.5 Protocol Requirements	
	3.80.5.1 Sample SOAP Messages	30
110	3.80.5.1.1 Sample Cross Gateway Document Provide SOAP Request	30
	3.80.5.1.1.1 Synchronous Web Services Exchange	30
	3.80.5.1.1.2 Asynchronous Web Services Exchange	31
	3.80.5.1.2 Sample Cross Gateway Document Provide SOAP Response	32
	3.80.5.1.2.1 Synchronous Web Services Exchange	32
115	3.80.5.1.2.2 Asynchronous Web Services Exchange	32
	3.80.6 Security Considerations	
	3.80.7 Audit Record Considerations	
	3.80.7.1 Initiating Gateway audit message:	33
	3.80.7.2 Responding Gateway audit message:	
120		

Introduction to this Supplement

This supplement contains the Cross-Community Document Reliable Interchange Profile (XCDR) and a number of extensions to the existing Cross-Enterprise Document Reliable Interchange Profile (XDR) to support the combined use of XCDR and XDR.

XCDR introduces the capability to send documents from a source Community with sufficient information to direct the documents through gateways to a designated target Community.

The XCDR Profile:

- has similar deployment characteristics to the Cross-Community Access Profile (XCA) and is easily combined and deployed in an environment that is already using XCA.
- fully specifies the combined use with XDR, enabling an XDR Document Source and Document Recipient Actors in separate communities to become connected. The XDR Document Source receives acknowledgment only when the Document Recipient in a remote community has received the document. End-to-end acknowledgement is assured.
- Extends the deployment of a community organized around an XDS Document Registry and Repository(s) by allowing both Document Source Actors within this XDS based community, and in different communities to act as a source of documents.

XCDR can be:

- used as a stand-alone Profile to enable an Initiating Gateway in a source Community to provide a set of documents to the Responding Gateway of a remote Community.
- used in conjunction with the XDR Profile to enable a Document Source in one Community to provide a set of document to a Document Recipient in a remote Community.
 - used in conjunction with the XCA Profile to enable two way communication between Communities.
- used in conjunction with the XDW Profile to enable the exchange of Workflow Documents in cross-community environments.

This supplement includes two major parts that are interrelated.

- 1. The first part introduces the XCDR Profile
- 2. The second part extends the Cross-Enterprise Document Reliable Interchange Profile (XDR) with one new option, enabling Document Sources to convey a target homeCommunityId.

Open Issues and Questions

1. None

Closed Issues

170

175

180

- 1. In XCA, the Initiating Gateway is responsible for Patient ID reconciliation before initiating the query or retrieve (i.e., the Initiating Gateway must query with the Patient ID as it is known in the responding community (w/ responding community's assigning authority)). This could be done using XCPD or some other method. How shall the Patient ID be reconciled in XCDR? Must it be the Patient ID as the patient is known in the target community? Resolution: The transaction reflects that the sending side is required to send enough information so that the receiving side can associate the data with a local patient. How this is done will vary by deployment but is expected to include either a patient ID known to the receiver or enough demographics to support a match. Although XDR does not have any text regarding reconciliation of the patient, the approach taken here should be considered for addition to XDR because it is flexible and minimal.
 - 2. Is this profile necessary with its separate transaction or can the capabilities be put in place through a new option on XDR and chaining of combination of XDR actors? It was felt that creating a new Profile was a better approach because it follows the pattern used for XCA. This allows it to be easily combined and deployed in an environment that is already using XCA.
 - 3. How, if at all, should SubmissionSet.intendedRecipient be used for document routing? CLOSED: The need to specify SubmissionSet.intendedRecipient is to be optional and a recommendation only.
 - 4. Should the document Recipient support the Document Replacement Option? CLOSED: This is normal (expected) behavior in the XDR Document Recipient, and need not be made more explicit, nor specified differently in the XCDR Responding Gateway.
 - 5. Should there be a Home Community Id Option on the XDR Document Recipient? CLOSED: This option should be only on the XDR Document Source. The Document Recipient will not have a Home Community Id Option, thus the design assumes that the Document Recipient may or may not use Home Community Id, and if it uses it, it may be in a way that suits their implementation.
 - 6. How shall BPPC and Privacy Enforcement be incorporated, if at all? CLOSED: Enforcement follows the same approach as is used for XDS and XDR.

185 **General Introduction**

Update the following Appendices to the General Introduction as indicated below. Note that these are not appendices to Volume 1.

Appendix B - Transaction Summary Definitions

Add the following transactions to the IHE Technical Frameworks General Introduction list of Transactions:

Transaction	Definition
Cross-Gateway Document Provide [ITI-80]	This Transaction allows an Initiating Gateway in a Community to provide a set of Documents to the Responding Gateway of a remote Community

Glossary

Add the following glossary terms to the IHE Technical Frameworks General Introduction Glossary:

195 None

200

190

205

Volume 1

Add the following profile to IHE ITI Technical Framework Volume 1

215

220

235

40 Cross-Community Document Reliable Interchange (XCDR) Profile

The Cross-Community Document Reliable Interchange (XCDR) Profile provides the capability to send a set of documents in a Cross-Community environment. The XCDR Profile specifies the transaction to push documents from an Initiating Gateway of a source Community to the Responding Gateway of a target Community.

The XCDR Profile:

- has similar deployment characteristics to the IHE Cross-Community Access (XCA) Profile and is easily combined and deployed in an environment that is already using XCA.
- fully specifies the combined use with the IHE Cross-Enterprise Document Reliable Interchange (XDR) Profile, enabling XDR Document Source and Document Recipient Actors in separate communities to become connected. End-to-end acknowledgement is assured. A Document Source receives acknowledgment only when the Document Recipient in a remote community has received the document.
- extends the deployment of a community organized around an XDS Document Registry and Repository(s) by allowing both Document Sources Actors within this XDS based community, and those in different communities to act as a source of documents.
 - XCDR supports the exchange of documents within a Cross-Community environment with Web-Services as transport. The routing of the document set relies on an Initiating Gateway in the source community and Responding Gateway(s) in one or more remote communities.
 - XCDR is document-format agnostic. Document content is described in IHE Document Content Profiles; examples include XDS-MS, XD-LAB, XPHR, and XDS-SD.

XCDR uses metadata defined in ITI TF-3: 4 - Metadata used in IHE Document Sharing Profiles; it defines no new metadata.

40.1 XCDR Actors, Transactions, and Content Modules

This section defines the actors, transactions, and/or content modules in this profile. General definitions of actors are given in the Technical Frameworks General Introduction Appendix A at http://ihe.net/Technical_Frameworks/.

Figure 40.1-1 shows the actors directly involved in the XCDR Profile and the relevant transactions between them. If needed for context, other actors that may be indirectly involved due to their participation in other related profiles are shown in dotted lines. Actors which have a mandatory grouping are shown in conjoined boxes.

- An XDR Document Recipient may be grouped with the XCDR Initiating Gateway. See ITI TF-1: 40.6.1.
- An XDS or XDR Document Source may be grouped with the XCDR Responding Gateway. See ITI TF-1: 40.6.2 and 40.6.3.
 - Other actors that may be indirectly involved due to their participation in XCA, XDS, PIX or XUA are not shown.

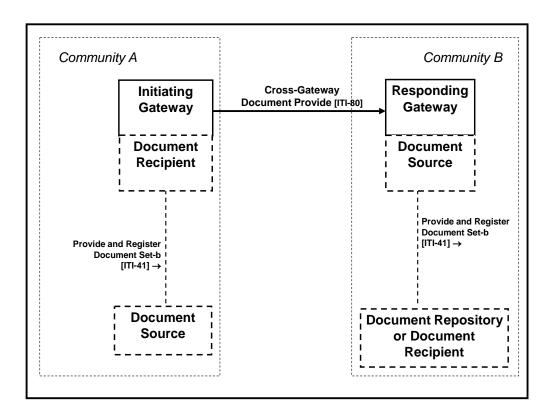


Figure 40.1-1: XCDR Actor Diagram

Table 40.1-1 lists the transactions for each actor directly involved in the XCDR Profile. To claim compliance with this Profile, an actor shall support all required transactions (labeled "R") and may support the optional transactions (labeled "O").

Table 40.1-1: XCDR Integration Profile - Actors and Transactions

Actors	Transactions	Optionality	Reference
Initiating Gateway	Cross-Gateway Document Provide [ITI-80]	R	ITI TF-2c: 3.80
Responding Gateway	Cross-Gateway Document Provide [ITI-80]	R	ITI TF-2c: 3.80

260

255

40.1.1 Actor Descriptions and Actor Profile Requirements

Most requirements are documented in Transactions (Volume 2) and Content Modules (Volume 265 3). This section documents any additional requirements on profile's actors.

40.2 XCDR Actor Options

Options that may be selected for each actor in this profile, if any, are listed in Table 40.2-1. Dependencies between options when applicable are specified in notes.

270

Table 40.2-1: XCDR - Actors and Options

Actor	Options	Reference
Initiating Gateway	Basic Patient Privacy Enforcement	ITI TF-1: 40.2.1
		ITI TF-2c: 3.80.4.1.3.1
Responding Gateway	Basic Patient Privacy Enforcement	ITI TF-1: 40.2.1
		ITI TF-2c: 3.80.4.1.3.1

40.2.1 Basic Patient Privacy Enforcement

An Initiating Gateway shall be able to be configured with the Patient Privacy Policies, Patient Privacy Policy Identifiers (OIDs) and associated information necessary to understand and enforce the community Policy where the XCDR Initiating and Responding Gateways operate. See ITI TF-2c: 3.80.4.1.3.1.

40.3 XCDR Required Actor Groupings

An actor from this profile (Column 1) shall implement all of the required transactions and/or content modules in this profile in addition to all of the transactions required for the grouped actor (Column 2).

Section 40.5 describes some optional groupings that may be of interest for security considerations and Section 40.6 describes some optional groupings in other related profiles.

Table 40.3-1: XCDR - Required Actor Groupings

XCDR Actor	Actor to be grouped with	Reference	Content Bindings Reference
Initiating Gateway	ATNA Secure Node or Secure Application	ITI TF-1: 9	
Responding Gateway	ATNA Secure Node or Secure Application	ITI TF-1: 9	

285

40.4 XCDR Overview

The Cross-Community Document Reliable Interchange (XCDR) Profile provides the capability to store a set of documents in a Cross-Community environment.

40.4.1 Concepts

290 XCDR describes the exchange of a set of documents between healthcare providers or organizations. The scope of the XCDR Profile is to specify the transaction to push these documents from the Initiating Gateway of a source Community to the Responding Gateway of a target Community. The set of documents belongs to the same patient and contains metadata that allows the Responding Gateway to process the documents. The type of processing will vary by 295 community, for example, routing them on the basis of content in the metadata.

Figure 40.4.1-1 depicts a base example of the XDCR Use Case.

- 1. A document exists in Community A (source community)
- 2. The document is stored in Community B (target community)

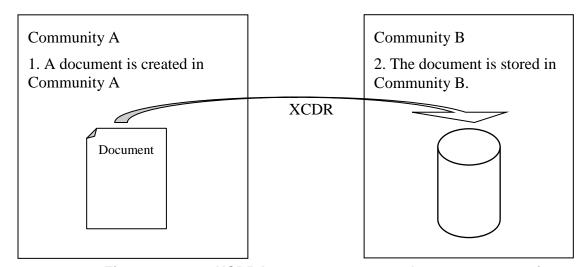


Figure 40.4.1-1: XCDR between a source and a target community

Figure 40.4.1-2 depicts an example of cross-community exchange, where XCDR is used in conjunction with XCA:

- 1. A document is created and stored within Community A
- 2. The document is discovered and pulled into Community B. This is typically supported by the guery and retrieve transactions in the XCA Profile.
- 3. The document is updated within Community B and then pushed it back into Community A using the XCDR Profile.
- 310 4. The updated document now exists within Community A (as a new document, or as a replacement document).

300

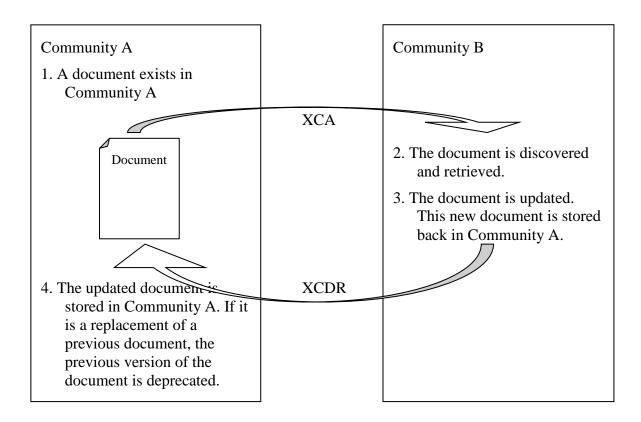


Figure 40.4.1-2: XCDR with XCA Example

40.4.2 XCDR Use Cases

The XCDR Profile may be used on its own. It may also be combined with a number of other IHE Profiles to extend its application in configurations such as:

- 1. XCDR Source Community with XDR: The XDR Document Source is the source of a set of documents and uses the XDR Profile to send these documents to an XDR Document Recipient grouped with the XCDR Initiating Gateway. The XCDR Initiating Gateway will forward the set of documents to an XCDR Responding Gateway serving a target community.
 - The above XDR Document Source may also be playing the role of an XDS Document Source in an unrelated XDS Affinity Domain. This does not affect the above behavior.
- 2. XCDR Remote community with XDR: In the target Community, the Responding Gateway may be grouped with the XDR Document Source to be able to forward the document set to one or more XDR Document Recipients within the target Community.
- 3. XCDR Remote community with XDS: This use case uses XDR in a source community and XDS in a target community. In a source community, an XDR Document Source uses the XDR Profile to send a set of document to an XDR Document Recipient grouped with

315

320

325

- the XCDR Initiating Gateway of the source community. The set of documents is received by an XCDR Responding Gateway serving the remote community and grouped with an XDS Document Source that uses the document metadata to select the appropriate XDS Document Repository in the target community. Through use of its XCA Responding Gateway, the remote community may support access to the exchanged document by any other community with an XCA Initiating Gateway.
- 4. XCDR in Cross-Community XDW Workflow: XCDR may also be used to bridge Communities for a variety of workflows. (See ITI TF-1: E.11.4 Two Deployment Models for XDW used in an XCA Environment). One of the environments where XCDR is used is the cross-enterprise workflow management across federated communities as specified by the IHE Cross-Enterprise Document Workflow (XDW) Profile. In particular, XCDR enables the update of one or more workflow documents. For example, when a workflow has been initiated in a remote non-XDS community and updates to the workflow need to be recorded in the community where the workflow was initiated.

40.4.2.1 XCDR Source Community with XDR

40.4.2.1.1 XCDR Source Community with XDR Use Case Description

Pre-conditions: A Document Source needs to send a set of documents to a remote community.

Post-conditions: Documents are under the control of the XCDR Responding Gateway and the Document Source receives the acknowledgement that the document set has been received in the remote community.

Actors:

335

340

345

365

- XDR Document Source with the Home Community ID Option
- XDR Document Recipient grouped with XCDR Initiating Gateway
- XCDR Responding Gateway

Process flow:

- 1. In the source Community, the XDR Document Source creates a set of documents.
- 2. In the source Community, the XDR Document Source sends the documents to an XDR Document Recipient grouped with the XCDR Initiating Gateway.
- 3. The Initiating Gateway uses the homeCommunityId to identify the target remote community and sends the document set to the XCDR Responding Gateway in that community. The Initiating Gateway awaits acknowledgement of the transaction from the Responding Gateway.
 - 4. The XCDR Responding Gateway sends acknowledgement to the XCDR Initiating Gateway.
 - 5. In the source community, the XCDR Initiating Gateway grouped with the XDR Document Recipient forwards the acknowledgement to the original XDR Document Source.

40.4.2.1.2 XCDR Source Community with XDR Process Flow

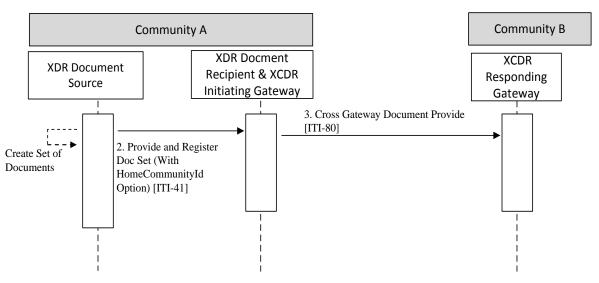


Figure 40.4.2.1.2-1: XCDR Source with XDR Process Diagram

40.4.2.2 XCDR Responding Community with XDR

40.4.2.2.1 XCDR Responding Community with XDR Use Case Description

Pre-conditions: A Source Community needs to send a set of documents to a Document Recipient in a remote community

Post-conditions: Initiating Gateway receives the acknowledgement that the document set has been received by the intended recipient (if specified) or the Document Recipient (if intended recipient not specified)

380 Actors:

385

- XCDR Initiating Gateway
- XCDR Responding Gateway grouped with XDR Document Source
- XDR Document Recipient in remote community

Process flow:

- 1. In the source Community, an XCDR Initiating Gateway creates the set of documents.
 - 2. The Initiating Gateway inserts the homeCommunityId of the remote Community and sends the documents to an XCDR Responding Gateway grouped with an XDR Document Source. The XCDR Initiating Gateway awaits acknowledgment of documents received in the remote community.

- 3. The XCDR Responding Gateway, grouped with the XDR Document Source, forwards the document set to an XDR Document Recipient within the remote Community and receives acknowledgement.
 - 4. The Responding Gateway then acknowledges the XCDR Cross-Gateway Document Provide transaction to the XCDR Initiating Gateway.

40.4.2.2.2 XCDR Remote Community with XDR Process Flow

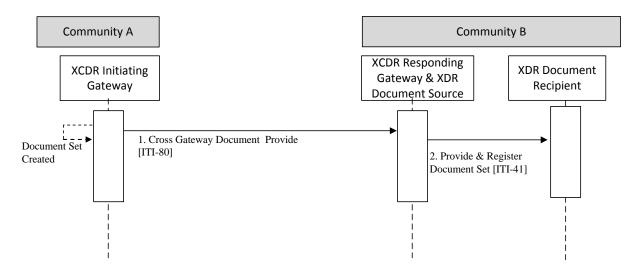


Figure 40.4.2.2.2-1: Remote Community with XDR Process Diagram

400 40.4.2.3 XCDR Federated Communities with XCA

40.4.2.3.1 XCDR Federated Communities with XCA Use Case Description

Pre-conditions: A Document Source needs to send a set of documents to a remote community which saves incoming documents into an XDS Document Repository and enables access to those documents through XCA.

Post-conditions: Document Source receives the acknowledgement that the document set has been received by the intended recipient(s) and the documents are available through XCA.

Community Roles:

395

- Community A: source Community
- Community B: remote Community
- Community C: Community that wishes to query and retrieve the document.

Rev. 1.3 – 2016-09-09

Copyright © 2016: IHE International, Inc.

Actors:

415

420

430

435

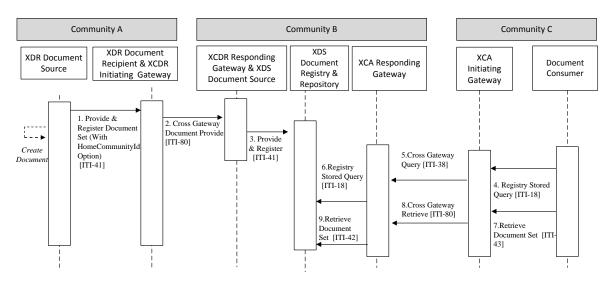
- XDR Document Source in the source community (Community A) that wants to submit a document
- XDR Document Recipient grouped with an XCDR Initiating Gateway representing Community A
- XDS Document Source grouped with XCDR Responding Gateway in the remote community (Community B)
- XDS Registry/Repository to store the document within Community B
- XCA Responding Gateway implementing the XDS Affinity Domain Option in Community B
- XDS Document Consumer in Community C wanting access to the source community's document
- XCA Initiating Gateway representing Community C

Process Flow:

- 1. In the source Community A, the XDR Document Source with the Home Community Id Option sends the document to an XDR Document Recipient grouped with the XCDR Initiating Gateway.
 - 2. The XCDR Initiating Gateway uses the homeCommunityId to identify the target Community B and sends the documents to the XCDR Responding Gateway in that community. The Initiating Gateway awaits acknowledgement of the transaction from the Responding Gateway.
 - 3. The XCDR Responding Gateway in B, grouped with an XDS Document Source, stores the document set to an XDS Document Repository it selects within its Community(ies). The document set is registered by the XDS Document Registry. When the Provide and Register transaction is acknowledged, the grouped XDS Document Source and XCDR Responding Gateway sends its acknowledgement back to the XCDR Initiating Gateway in source Community A.
 - 4. A Document Consumer within another community (C) wishes to update the document and Oueries the XCA Initiating Gateway for the location of the document.
- 5. The XCA Initiating Gateway in Community C queries the XCA Responding Gateway in Community B.
 - 6. The XCA Responding Gateway queries the XDS Registry/Repository and responds.
 - 7. The Document Consumer in Community C retrieves the document via the XCA Initiating Gateway.
- 8. The XCA Initiating Gateway retrieves the document from the XCA Responding Gateway.

9. The XCA Responding Gateway retrieves the document from the XDS Document Repository in Community B.

40.4.2.3.2 XCDR Federated Communities with XCA Process Flow



40.4.2.3.1-1 XCDR Federated Communities with XCA Process Flow Diagram

40.4.2.4 XCDR in Cross-Community XDW Workflow

40.4.2.4.1 XCDR Updating XDW Workflow Document Use Case Description

One of the environments where XCDR is recommended is the Cross-enterprise workflow management as specified by the XDW Profile, but federated across communities using XCDR. In particular, XCDR enables the update of one or more workflow documents, when such workflows have been initiated in a remote XDS community and updates to the workflow need to be recorded in the community where the workflow was initiated. (See IHE ITI TF-1: E.11.4 – Two Deployment Models for XDW used in an XCA Environment).

Community Roles:

- Community A: XDS source Community
- Community B: remote Community

Pre-conditions: Document Consumer in a remote Community B needs to retrieve and update an XDW Workflow Document

Post-conditions: Updated XDW Workflow Document resides in originating source Community A

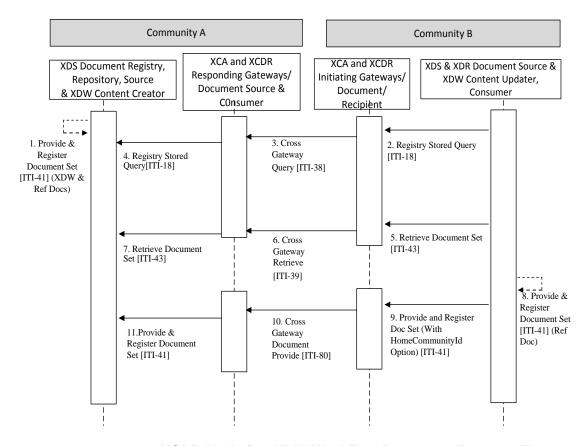
Process Flow:

- 1. The XDW Content Creator/Source creates a Workflow Document and stores it in its local Document Repository in Community A.
 - 2. An XDW Updater/Consumer in Community B queries for the Workflow Document.
 - 3. The Community B's XCA Initiating Gateway forwards the query to the Community A's XCA Responding Gateway.
 - 4. The XCA Responding Gateway grouped with a Document Consumer forwards the query to the XDS Registry in Community A.
 - 5. The XDW Content Updater/Consumer in Community B receives the response from the Responding Gateway and requests to retrieve the Workflow Document from Community A.
 - 6. The Request is forwarded from Community B's Initiating Gateway to the Responding Gateway in Community A.
 - 7. XCA Responding Gateway grouped with a Document Consumer retrieves the document from its local Repository and returns it (via its XCA Responding Gateway) to the XDW Content Updater/Consumer in Community A (via its Initiating Gateway).
 - 8. The XDW Updater/Consumer in Community B updates the Workflow Document.
- 9. The XDW Updater/Consumer then sends the document via XDR to its XCDR Initiating Gateway.
 - 10. The XCDR Responding Gateway in Community A processes the Cross-Gateway Document Provide transaction.
- 11. The XCDR Responding Gateway grouped with an XDS Document Source updates (RPLC) in Community A the document in the XDS Repository within Community A.

Rev. 1.3 – 2016-09-09

475

40.4.2.4.2 XCDR Updating XDW Workflow Document Process Flow



40.4.2.4.2-1 XCDR Updating XDW Workflow Document Process Flow

495 **40.5 XCDR Security Considerations**

The XCDR Profile assumes that the health organizations using Initiating Gateways and Responding Gateways have an agreement defining when they can interchange Protected Health Information (PHI). This may require an explicit patient consent (depending on policy and regulation) and an agreement on how to manage potential inconsistencies between the security policies. The main aspects that should be covered by this agreement are similar to XDS – See ITI TF-2x: Appendix L. In the case of XCDR, the Gateway to Gateway communication is between two independent security domains. This means there must be an agreement to cover all aspects of security and privacy for exchanges. In addition, the following aspects should be covered:

- Manage patient identification in order to perform patient reconciliation correctly upon import of documents into its community. The patient identification domain in the receiving community may not be the same as in the source community so the patient ID must be reconciled by either the sending or the receiving Actors.
- XCDR Initiating Gateway and Responding Gateway Actors shall be grouped with an ATNA Secure Node or Secure Application.

505

- The Initiating Gateway, based on its community and the cross-community policies, is expected to use the confidentialityCode in the document metadata with the list of values that identify the sensitivity classifications that apply to the associated document. The confidentiality codes for different communities may need mapping.
 - The Initiating Gateway is expected to use Privacy Policy Identifiers (OIDs) and associated information necessary to understand and enforce the community and cross-community Policy where the XCDR Initiating and Responding Gateways operate.
 - The Responding Gateway is expected to be configured with the Patient Privacy Policies, Patient Privacy Policy Identifiers (OIDs) and associated information necessary based on its community and the cross-community policies. The detail of how this is done is product specific and not specified by IHE.
 - Management of audit record tracking and exchange for operational, security
 management, regulatory purposes must be covered. Especially see Section A.11 within
 the IHE IT Infrastructure Technical Committee White Paper: Template for XDS Affinity
 Domain Deployment Planning.

525 **40.6 XCDR Cross-Profile Considerations**

515

520

The following are required rules that shall be implemented when the associated grouping is being implemented.

40.6.1 Grouping with the Initiating Gateway - XDR

The Initiating Gateway of the XCDR Profile may be grouped with the Document Recipient of the XDR Profile (see Section 40.2.1).

When the Initiating Gateway is grouped with an XDR Document Recipient:

- If the Document Recipient/Initiating Gateway does not receive a homeCommunityId from the XDR Document Source in Provide and Register Document Set-b [ITI-41], the Document Recipient shall return an error.
- The Initiating Gateway shall use the homeCommunityId specified by the XDR Document Source to target the correct Responding Gateway. The Initiating Gateway shall copy the homeCommunityId value received from the XDR Document Source in [ITI-41] into the XCDR Cross-Gateway Document Provide [ITI-80] transaction it sends to the Responding Gateway. The Initiating Gateway shall copy the sourceId attribute from the SubmissionSet received from Document Source in [ITI-41] into the sourceId attribute of the SubmissionSet it sends to the Responding Gateway in [ITI-80].
 - The Document Recipient/Initiating Gateway that receives [ITI-41] shall send the acknowledgement to the XDR Document Source only after it receives the acknowledgement of the XDCR Cross Gateway Document Provide [ITI-80] from the Responding Gateway.

Rev. 1.3 – 2016-09-09

40.6.2 Grouping with the Responding Gateway - XDS

When the Responding Gateway is grouped with an XDS Document Source:

- The Responding Gateway/Document Source shall copy the sourceId attribute from the SubmissionSet received from the Initiating Gateway in [ITI-80] into the sourceId attribute of the SubmissionSet in the Provide and Register Document Set-b [ITI-41] issued to a local Document Repository.
- The Responding Gateway/XDS Document Source chooses the local Document Repository on the basis of local routing rules, supplemented by the SubmissionSet.intendedRecipient metadata attribute (see ITI TF-3: 4.2.3.3.7), if applicable. The intendedRecipient may contain organization level information. In this case, a mapping table could be locally configured.
- The Responding Gateway/Document Source shall acknowledge the XDCR Cross Gateway Document Set Provide [ITI-80] received from the Initiating Gateway, only after it receives the acknowledgement of the XDS Provide and Register Document Set [ITI-41] from the local Document Repository.

40.6.3 Grouping with the Responding Gateway - XDR

When the Responding Gateway is grouped with an XDR Document Source:

- The Responding Gateway shall copy the sourceId attribute of the received SubmissionSet into the SourceId attribute of the SubmissionSet provided in the Provide and Register Document Set-b Transaction issued within the responding Community.
- XDR Document Recipient chooses the grouped actor XCDR Responding Gateway/XDR Document Source on the basis of local routing rules supplemented by the SubmissionSet.intendedRecipient metadata element (See ITI TF-3: 4.2.3.3.7), if applicable. The intendedRecipient may contain organization level information and may be handled with a locally configured mapping table. It may also contain personal level information but would require additional complexity in maintaining the routing table.
- XCDR Provide Document Set transaction request received by the Responding Gateway shall be acknowledged only when the XDR Provide and Register Document Set Transaction acknowledgement is received.

575

550

555

560

565

The following update applies to the Final Text ITI Technical Framework Volume 1: In IHE ITI TF-1: 15 - XDR Integration Profile

Update Section 15.2: XDR Integration Profile Option as follows:

15.2 XDR Integration Profile Options

Options that may be selected for this Integration Profile are listed in Table 15.2-1 along with the Actors to which they apply. Dependencies between options when applicable are specified in notes.

Table 15.2-1: XDR - Actors and Options

Actor	Options	Vol. & Section
Document Source	Basic Patient Privacy Enforcement	ITI-TF-2b: 3.41.4.1.3.1
	Transmit Home Community ID	<u>ITI TF-1: 15.2.4</u>
Metadata-Limited Document Source	Basic Patient Privacy Enforcement	ITI TF-2b: 3.41.4.1.3.1
Document Recipient	Basic Patient Privacy Enforcement	ITI-TF-2b: 3.41.4.1.3.1
	Accepts Limited Metadata	ITI TF-1: 15.2.3
Document Recipion	•	

585

Insert the following new Section into ITI TF-1, immediately following ITI TF-1: 15.2.3.

15.2.4 Transmit Home Community ID Option

When the Document Source supports the Transmit Home Community Id Option, it shall have the ability to include in the Provide & Register Document Set-b [ITI-41] transaction a value for homeCommunityId. (See ITI TF-2b: 3.41.4.1.3.2).

Volume 2 – Transactions

Update ITI-TF-2b, by creating a new Section 3.41.4.1.2.2 XDR Document Source Options:

3.41.4.1.2.2 XDR Document Source Options

600

The Document Source that supports the Transmit Home Community Id Option shall be able to populate both the homeCommunityId Slot and the addressing block in the SOAP header with a target homeCommunityId value that identifies the Community for which the document set is intended. If the metadata attribute "intendedRecipient" is coded, the homeCommunityId should point to a Community that is able to understand the value within the intendedRecipient.

- 1. The homeCommunityId in the addressing block shall contain the value of the target homeCommunity in order to support content encryption, if needed. It shall be encoded within the Addressing Block as an ihe:homeCommunityBlock with the code "urn:ihe.net:iti:xdr:2014".
- 2. The homeCommunityId Slot within the SubmitObjectRequest element shall contain the value of the target homeCommunityId.

An example of the homeCommunityId Slot and the addressing block in the SOAP header is shown below:

```
610
      <?xml version="1.0" encoding="UTF-8"?>
      <soapenv:Envelope xmlns:soapenv="http://www.w3.org/2003/05/soap-envelope"</pre>
      xmlns:wsa="http://www.w3.org/2005/08/addressing">
       <soapenv:Header>
       <wsa:To>http://localhost:4040/axis2/services/test11966a</wsa:To>
615
       <wsa:MessageID>urn:uuid:76A2C3D9BCD3AECFF31217932910053</wsa:MessageID>
       <ihe:homeCommunityBlock xmlns:ihe="urn:ihe.net:iti:xdr:2014"</pre>
      xmlns:env="http://www.w3.org/2003/05/soap-envelope"
      env:role="urn:ihe.net:iti:xd:id" env:relay="true">
       <ihe:homeCommunityId>urn:oid:1.2.3.4.5.6.2333.23</ihe:homeCommunityId>
620
       </ihe:homeCommunityBlock>
       <wsa:Action</pre>
      soapenv:mustUnderstand="1">urn:ihe:iti:2015:CrossCommunityDocumentProvide</ws
      a:Action>
       </soapenv:Header>
625
       <soapenv:Body>
       <xdsb:ProvideAndRegisterDocumentSetReguest xmlns:xdsb="urn:ihe:iti:xds-</pre>
      b:2007" xmlns:rim="urn:oasis:names:tc:ebxml-regrep:xsd:rim:3.0">
       <lcm:SubmitObjectsRequest xmlns:lcm="urn:oasis:names:tc:ebxml-</pre>
      regrep:xsd:lcm:3.0">
630
       <rim:RequestSlotList>
       <rim:Slot name="homeCommunityId">
       <rim:ValueList>
       <rim:Value>urn:oid:1.2.3.4.5.6.2333.23</rim:Value>
```

IHE IT Infrastructure Technical Framework Supplement – Cross-Community Document Reliable Interchange (XCDR)

```
</rim:ValueList>
635
       </rim:Slot>
       </rim:RequestSlotList>
       <ihe:homeCommunityBlock xmlns:ihe="urn:ihe.net:iti:xdr:2014"</pre>
      xmlns:env="http://www.w3.org/2003/05/soap-envelope"
      env:role="urn:ihe.net:iti:xd:id" env:relay="true">
640
       <ihe:homeCommunityId>urn:oid:1.2.3.4.5.6.2333.23</ihe:homeCommunityId>
       </ihe:homeCommunityBlock>
       <rim:RegistryObjectList xmlns:rim="urn:oasis:names:tc:ebxml-</pre>
      regrep:xsd:rim:3.0"></rim:RegistryObjectList>
       </le>
645
       </xdsb:ProvideAndRegisterDocumentSetRequest>
       </soapenv:Body>
      </soapenv:Envelope>
```

Update ITI-TF-2b Section 3.41.4.1.3.1 by adding the following to the existing section.

650

660

3.41.4.1.3.1 Document Recipient Expected Actions

In addition to the Expected Actions of all Content Receivers (described in the beginning of Section 3.41.4.1.3), a Document Recipient shall meet the following requirements.

A Document Recipient shall be able to interpret a submission without any context, such as knowledge of a prior submission.

The Document Recipient may validate the presence of metadata attributes. If the Document Recipient declares the Accepts Limited Metadata Option and the limitedMetadata attribute is present, such validation shall not exceed the requirements in the column labeled "XDR MS" (XDR Metadata-Limited Document Source) of ITI TF-3: Table 4.3.1-3. Otherwise, such validation shall not exceed the requirements in the column labeled "XDR DS" (XDR Document Source) of ITI TF-3: Table 4.3.1-3.

The homeCommunityId attribute may be used by the Document Recipient to further route the document set when the Document Recipient serves multiple Communities (e.g., is grouped with an XCDR Initiating Gateway).

The following shall not cause rejection of a submission:

• • •

Update ITI TF-2c, by adding a new Section 3.80:

3.80 Cross-Gateway Document Provide [ITI-80]

3.80.1 Scope

675

The scope of this transaction is based on Provide and Register Document Set.b [ITI-41].

The differences between the [ITI-41] and the [ITI-80] transactions are:

- the Document Source in [ITI-41] is replaced by the Initiating Gateway in [ITI-80] and
- the Document Recipient in [ITI-41] is replaced by a Responding Gateway in [ITI-80]
- [ITI-41] has a Transmit Home Community Option. [ITI-80] does not have the option because the capabilities associated with that option are required.

3.80.2 Actor Roles


Actor:	Initiating Gateway
Role:	Sends documents and associated metadata to a Responding Gateway
Actor:	Responding Gateway
Role:	Receives a set of documents and, if required, forwards them to the intended recipient or a registry/repository in its local community.

3.80.3 Reference Standards

Implementers of this transaction shall comply with all requirements described in: ITI TF-2x: Appendix V: Web Services for IHE Transactions.

ebRIM	OASIS/ebXML Registry Information Model v3.0	
ebRS	OASIS/ebXML Registry Services Specifications v3.0	
ebMS OASIS/ebXML Messaging Services Specifications v3.0		

3.80.4 Interaction Diagrams



3.80.4.1 Cross-Gateway Document Provide Request

An Initiating Gateway sends documents and associated metadata to a Responding Gateway. The Responding Gateway may then forward the documents to the intended recipient or repository.

3.80.4.1.1 Trigger Events

685

695

700

The Initiating Gateway wants to submit a set of zero or more documents to the Responding Gateway of another community.

The Initiating Gateway shall provide enough information about the patient to ensure that the Responding Gateway can process the documents. The definition of enough will vary by deployment. In some cases this might be by providing a patient ID that is known by the Responding Gateway. In other cases, it might include specification of enough demographics that the Responding Gateway will be confident of the association of the submission to a local patient. To accommodate the variety of policies that might apply, the Initiating Gateway shall be able to be configured to provide in the metadata at least: (1) a patient ID known to the Responding Gateway, and (2) demographics for the patient including first name, last name, birth date and gender.

3.80.4.1.2 Message Semantics

Message semantics for the Cross-Gateway Document Provide adhere to the Message Semantics for Provide and Register Document Set-b [ITI-41] in ITI TF-2b: 3.41.4.1.2.

The Cross Gateway Document Provide Request message shall include the metadata attributes as defined in ITI TF-3: 4.3.1.2.1. Optionality for these attributes is the same as for XDR Document Source (XDR DS) in ITI TF-3: Table 4.3.1.1-3.

3.80.4.1.3 Expected Actions

710

715

720

725

735

740

745

A Responding Gateway receives the metadata and the associated document(s). It shall be able to interpret the submission without any context (e.g., a prior submission). The Responding Gateway may validate the metadata as described in ITI TF-3: Table 4.3.1.1-3.

The Responding Gateway uses the patient ID and/or patient demographics in order to associate the submission to a local patient.

The Initiating Gateway may include Folders in metadata. If the Responding Gateway is not able to process the Folder-specific content, it shall return a PartialFolderContentNotProcessed warning that includes a textual description identifying that Folder Content was not processed. In this case, the Responding Gateway shall process the rest of the submission successfully.

In the case where the Initiating Gateway submits a replacement set of documents, if the Responding Gateway is not able to process the replacement semantics in the submission, it shall return a PartialReplaceContentNotProcessed warning that includes a textual description identifying that the replacement semantics were not processed. In this case, the Responding Gateway shall process the rest of the submission successfully. The document replacement semantics required for the Responding Gateway are consistent with those defined in ITI TF-3: 4.2.2.2.3, which requires that Responding Gateways shall:

- 1. persist documents and associated metadata
- 2. persist a replacement document if the replaced document is known, then deprecate the replaced document
 - 3. if the replaced document does not exist at the Responding Gateways, the submission shall fail with an appropriate error (See ITI-TF-3: 4.2.4, Table 4.2.4.1-1)

If the Responding Gateway detects a failure, it shall return an error message to the Initiating
Gateway thus terminating this transaction. The conditions of failure and possible error messages are the same as those for [ITI-41] in ITI TF-3: 4.2.4 Error Reporting.

3.80.4.1.3.1 Basic Patient Privacy Enforcement

If the Basic Patient Privacy Enforcement Option is implemented:

- 1. The Initiating Gateway shall populate the confidentialityCode in the document metadata with the list of values that identify the sensitivity classifications that apply to the associated document. The confidentiality codes for different documents in the same submission may be different for different Communities.
- 2. The Initiating Gateway shall be able to be configured with the Patient Privacy Policies, Patient Privacy Policy Identifiers (OIDs) and associated information necessary to understand and enforce the Policy in the community where the XCDR Initiating and Responding Gateways operate. The details of this are product-specific and not specified by IHE.
- 3. The Initiating Gateway may have business rule capabilities to determine the appropriate confidentiality codes for each document. The details of this are product-specific and not specified by IHE. However, the information about how confidentiality codes are assigned

must be part of the published in the community where the XCDR Initiating and Responding Gateways operate.

4. The Responding Gateway shall be able to be configured with the Patient Privacy Policies, Patient Privacy Policy Identifiers (OIDs) and associated information necessary to understand and enforce the Policies in the community where the XCDR Initiating and Responding Gateways operate. The meanings of the codes on the media must be provided out of band, e.g., by telephone, fax, or email. The details of this are product-specific and not specified by IHE. If the documents are transferred internally within the organization or to other members of the Community served by the Responding Gateway, appropriate internal confidentiality codes shall be applied.

3.80.4.2 Cross-Gateway Document Provide Response

The Responding Gateway shall send a Cross-Gateway Document Provide Response message when the processing of a Cross-Gateway Document Provide Request message is complete.

3.80.4.2.1 Trigger Events

750

755

- 760 The following events can trigger this message:
 - Documents were successfully received and processed by the Responding Gateway
 - Documents were not successfully received by the Responding Gateway

3.80.4.2.2 Message Semantics

The Cross-Gateway Document Provide Response message shall carry the status of the requested operation and an error message if the requested operation failed. The conditions of failure and possible error messages are given in the ebRS standard and are the same as those for [ITI-41] in ITI TF-3: 4.2.4 Error Reporting.

3.80.4.2.3 Expected Actions

The Initiating Gateway now knows that the transaction succeeded/failed and can continue. The document(s) received by the Responding Gateway shall be available for further processing according to the capabilities of the system. These capabilities are not specified by IHE except when the Initiating Gateway is grouped with an actor identified in ITI TF-1: 40.6.

3.80.5 Protocol Requirements

Implementers of this transaction shall comply with all requirements described in ITI TF-2x:

Appendix V: Web Services for IHE Transactions.

The Cross-Gateway Document Provide transaction shall use SOAP12 and MTOM with XOP encoding (labeled MTOM/XOP in this specification). See ITI TF-2x: Appendix V for details.

WSDL Namespace Definitions

ihe	urn:ihe:iti:xds-b:2007
rs	urn:oasis:names:tc:ebxml-regrep:xsd:rs:3.0

lcm	urn:oasis:names:tc:ebxml-regrep:xsd:lcm:3.0
query	urn:oasis:names:tc:ebxml-regrep:xsd:query:3.0

780

785

790

800

A full XML Schema Document for the XDS types is available online on the IHE FTP site, see ITI TF-2x: Appendix W.

Responding Gateway: These are the requirements for the Cross-Gateway Document Provide transaction presented in the order in which they would appear in the Responding Gateway WSDL definition:

- The following types shall be imported (xsd:import) in the /definitions/types section:
 - namespace="urn:oasis:names:tc:ebxml-regrep:xsd:rs:3.0", schema="rs.xsd"
 - namespace="urn:ihe:iti:xds-b:2007", schemaLocation="IHEXDS.xsd"
- The /definitions/message/part/@element attribute of the Cross-Gateway Document Provide Request message shall be defined as "ihe:ProvideAndRegisterDocumentSetRequest"
- The /definitions/message/part/@element attribute of the Cross-Gateway Document Provide Response message shall be defined as "rs:RegistryResponse"
- Refer to Table 3.80.5-1 below for additional attribute requirements
- These are the requirements that affect the wire format of the SOAP message. The other WSDL properties are only used within the WSDL definition and do not affect interoperability. Full sample request and response messages are in ITI TF-2c: 3.80.5.1 Sample SOAP Messages. For informative WSDL for the Responding Gateway see ITI TF-2x: Appendix W. The <ihe:ProvideAndRegisterDocumentSetRequest /> element is defined as:
 - One <lcm:SubmitObjectsRequest/> element that contains the submission set metadata
 - Zero or more <ihe:Document/> elements that contain document content being submitted to the Responding Gateway. The <ihe:Document/> element also includes the document id attribute (ihe:Document/@id) of type xsd:anyURI to match the document ExtrinsicObject id in the metadata and providing the necessary linkage
- The use of MTOM/XOP is governed by the following rules:
 - The Responding Gateway shall accept documents in a Cross Gateway Document Provide transaction in MTOM/XOP format. The response message shall use MTOM/XOP format.
 - The Initiating Gateway shall generate Cross Gateway Document Provide transactions in MTOM/XOP format. It shall accept the response message in MTOM/XOP format.

810

Table 3.80.5-1: Additional Attribute Requirements

Attribute	Value
/definitions/portType/operation @name	DocumentRepository_ CrossGatewayDocumentProvide

IHE IT Infrastructure Technical Framework Supplement – Cross-Community Document Reliable Interchange (XCDR)

/definitions/portType/operation/input/@wsaw:A ction	urn:ihe:iti:2015:CrossGatewayDocumentProvide
/definitions/portType/operation/output/@wsaw: Action	urn:ihe:iti:2015:CrossGatewayDocumentProvideResponse
/definitions/binding/operation/wsoap12:operatio n/@soapActionRequired /definitions/binding/operation/soap12:operation/ @soapAction	falseurn:ihe:iti:2015:CrossGatewayDocumentProvide

3.80.5.1 Sample SOAP Messages

820

The samples in the following two sections show a typical SOAP request and its relative SOAP response. The sample messages also show the WS-Addressing headers <Action/>, MessageID/>, <ReplyTo/>...; these WS-Addressing headers are populated according to the ITI TF-2x: Appendix V: Web Services for IHE Transactions. The body of the SOAP message is omitted for brevity; in a real scenario the empty element will be populated with the appropriate metadata.

Samples presented in this section are also available online on the IHE FTP site, see ITI TF-2x: Appendix W.

3.80.5.1.1 Sample Cross Gateway Document Provide SOAP Request

3.80.5.1.1.1 Synchronous Web Services Exchange

```
POST /axis2/services/repository HTTP/1.1
      Content-Type: multipart/related;
825
     boundary=MIMEBoundaryurn_uuid_76A2C3D9BCD3AECFF31217932910180;
      type="application/xop+xml";
      start="<0.urn:uuid76A2C3D9BCD3AECFF31217932910181@apache.org>"; start-
      info="application/soap+xml";
      action="urn:ihe:iti:2015:CrossCommunityDocumentProvide"
830
     User-Agent: Axis2
     Host: localhost:4040
      Content-Length: 4567
      --MIMEBoundaryurn uuid 76A2C3D9BCD3AECFF31217932910180
835
      Content-Type: application/xop+xml; charset=UTF-8; type="application/soap+xml"
      Content-Transfer-Encoding: binary
      Content-ID: <0.urn:uuid:76A2C3D9BCD3AECFF31217932910181@apache.org>
      <?xml version="1.0" encoding="UTF-8"?>
840
      <soapenv:Envelope xmlns:soapenv="http://www.w3.org/2003/05/soap-envelope"</pre>
      xmlns:wsa="http://www.w3.org/2005/08/addressing">
       <soapenv:Header>
       <wsa:To>http://localhost:4040/axis2/services/test11966a</wsa:To>
       <wsa:MessageID>urn:uuid:76A2C3D9BCD3AECFF31217932910053</wsa:MessageID>
845
       <ihe:homeCommunityBlock xmlns:ihe="urn:ihe.net:iti:xdr:2014"</pre>
      xmlns:env="http://www.w3.org/2003/05/soap-envelope"
      env:role="urn:ihe.net:iti:xd:id" env:relay="true">
       <ihe:homeCommunityId>urn:oid:1.2.3.4.5.6.2333.23</ihe:homeCommunityId>
```

```
</ihe:homeCommunityBlock>
850
       <wsa:Action</pre>
      soapenv:mustUnderstand="1">urn:ihe:iti:2015:CrossCommunityDocumentProvide
      </wsa:Action>
       </soapenv:Header>
       <soapenv:Body>
855
       <xdsb:ProvideAndRegisterDocumentSetRequest xmlns:xdsb="urn:ihe:iti:xds-</pre>
      b:2007">
       <lcm:SubmitObjectsRequest xmlns:lcm="urn:oasis:names:tc:ebxml-</pre>
      regrep:xsd:lcm:3.0">
       <rim:RequestSlotList xmlns:rim="urn:oasis:names:tc:ebxml-</pre>
860
      regrep:xsd:rim:3.0">
       <rim:Slot name="homeCommunityId">
       <rim:ValueList>
       <rim:Value>urn:oid:1.2.3.4.5.6.2333.23</rim:Value>
       </rim:ValueList>
865
       </rim:Slot>
       </rim:RequestSlotList>
       <rim:RegistryObjectList xmlns:rim="urn:oasis:names:tc:ebxml-</pre>
      regrep:xsd:rim:3.0">
       <!-- Registry Metadata goes here -->
870
       </rim:RegistryObjectList>
       </le></lcm:SubmitObjectsRequest>
       <xdsb:Document id="Document01">
       <xop:Include xmlns:xop="http://www.w3.org/2004/08/xop/include"</pre>
      href="cid:1.urn:uuid:76A2C3D9BCD3AECFF3121793290229@apache.org"/>
875
       </xdsb:Document>
       </xdsb:ProvideAndRegisterDocumentSetRequest>
       </soapenv:Body>
      </soapenv:Envelope>
880
      --MIMEBoundaryurn_uuid_76A2C3D9BCD3AECFF31217932910180
      Content-Type: text/plain
      Content-Transfer-Encoding: binary
      Content-ID: <1.urn:uuid:76A2C3D9BCD3AECFF31217932910229@apache.org>
885
      Ceci est mon Document.
      Il est très bien!
      --MIMEBoundaryurn_uuid_76A2C3D9BCD3AECFF31217932910180--
      3.80.5.1.1.2 Asynchronous Web Services Exchange
890
      <?xml version="1.0" encoding="UTF-8"?>
      <s:Envelope xmlns:s="http://www.w3.org/2003/05/soap-envelope"</pre>
      xmlns:a="http://www.w3.org/2005/08/addressing">
       <s:Header>
       <a:Action
895
      s:mustUnderstand="1">urn:ihe:iti:2015:CrossGatewayDocumentProvide</a:Action>
       <a:MessageID>urn:uuid:6d296e90-e5dc-43d0-b455-7c1f3eb35d83</a:MessageID>
       <a:ReplyTo>
```

```
<a:Address>http://192.168.2.4:9080/XdsService/DocumentSourceReceiver.svc</a:A
900
       <ihe:homeCommunityBlock xmlns:ihe="urn:ihe.net:iti:xdr:2014"</pre>
     xmlns:env="http://www.w3.org/2003/05/soap-envelope"
      env:role="urn:ihe.net:iti:xd:id" env:relay="true">
       <ihe:homeCommunityId>urn:oid:1.2.3.4.5.6.2333.23</ihe:homeCommunityId>
905
       </ihe:homeCommunityBlock>
       </a:ReplyTo>
       <a:To
      s:mustUnderstand="1">http://localhost:2647/XdsService/DocumentRepositoryRecei
     ver.svc</a:To>
910
      </s:Header>
       <s:Body>
       <ProvideAndRegisterDocumentSetRequest xmlns="urn:ihe:iti:xds-b:2007"</pre>
     xmlns:lcm="urn:oasis:names:tc:ebxml-regrep:xsd:lcm:3.0"
      xmlns:rim="urn:oasis:names:tc:ebxml-regrep:xsd:rim:3.0"
915
     xmlns:rs="urn:oasis:names:tc:ebxml-regrep:xsd:rs:3.0">
       <lcm:SubmitObjectsRequest>
       <!--Rest of SubmitObjectsRequest message goes here -->
       </le>
       <Document
920
      id="Document01">UjBsR09EbGhjZ0dTQUxNQUFBUUNBRU1tQ1p0dU1GUXhEUzhi</Document>
       </ProvideAndRegisterDocumentSetRequest>
       </s:Body>
      </s:Envelope>
      3.80.5.1.2 Sample Cross Gateway Document Provide SOAP Response
```

925 3.80.5.1.2.1 Synchronous Web Services Exchange

940 3.80.5.1.2.2 Asynchronous Web Services Exchange

```
<?xml version="1.0" encoding="UTF-8"?>
<s:Envelope xmlns:s="http://www.w3.org/2003/05/soap-envelope"
xmlns:a="http://www.w3.org/2005/08/addressing">
    <s:Header>
```

3.80.6 Security Considerations

965

This transaction assumes that the communities that are using Initiating Getaways and Responding Gateways have an agreement defining when they can interchange PHI.

3.80.7 Audit Record Considerations

The Cross Community Document Provide Transaction is either a PHI-Import event or a PHI-Export event, depending on actor, as defined in ITI TF-2a: Table 3.20.4.1.1.1-1, with the following exceptions.

These audit messages are identical to [ITI-41] with the exception of the EventTypeCode and the inclusion of homeCommunityId.

3.80.7.1 Initiating Gateway audit message:

	Field Name	Opt	Value Constraints		
Event	EventID	M	EV(110106, DCM, "Export")		
AuditMessage/ EventIdentific	EventActionCode	M	"R" (Read)		
ation	EventDateTime	M	not specialized		
	EventOutcomeIndicator	M	not specialized		
	EventTypeCode	M	EV("ITI-80", "IHE Transactions", "CrossGatewayDocumentProvide")		
Source (Docum	nent Source) (1)				
Human Reques	stor (0n)				
Destination (Destination (Desti	ocument Repository) (1)				
Audit Source (Audit Source (Document Source) (1)				
Patient (1)					
SubmissionSet (1)					

Where:

Source AuditMessage/ ActiveParticipa	UserID	M	If Asynchronous Web Services Exchange is being used, the content of the <wsa:replyto></wsa:replyto> element. Otherwise, not specialized.
nt	AlternativeUserID	M	the process ID as used within the local operating system in the local system logs.
	UserName	U	not specialized
	UserIsRequestor	U	not specialized
	RoleIDCode	M	EV(110153, DCM, "Source")
	NetworkAccessPointTyp eCode	M	"1" for machine (DNS) name, "2" for IP address
	NetworkAccessPointID	M	The machine name or IP address

970

Human	UserID	M	Identity of the human that initiated the transaction.
Requestor	AlternativeUserID	U	not specialized
(if known) AuditMessage/	UserName	U	not specialized
ActiveParticipa nt	UserIsRequestor	U	not specialized
	RoleIDCode	U	Access Control role(s) the user holds that allows this transaction.
	NetworkAccessPointTyp eCode	NA	
	NetworkAccessPointID	NA	

Destination	UserID	M	SOAP endpoint URI.
AuditMessage/ ActiveParticipa	AlternativeUserID	U	not specialized
nt	UserName	U	not specialized
	UserIsRequestor	M	"false"
	RoleIDCode	M	EV(110152, DCM, "Destination")
	NetworkAccessPointTyp eCode	M	"1" for machine (DNS) name, "2" for IP address
	NetworkAccessPointID	M	The machine name or IP address
	HomeCommunityID	M	The homeCommunityId of the destination intended recipient

Audit AuditSourceID U not specialized		not specialized	U	AuditSourceID	Audit
---	--	-----------------	---	---------------	-------

Source	AuditEnterpriseSiteID	U	not specialized
AuditMessage/			
AuditSourceIde ntification	AuditSourceTypeCode	U	not specialized

Patient (AuditMessage/	ParticipantObjectTypeCo de	M	"1" (Person)
ParticipantObje ctIdentification)	ParticipantObjectTypeCo deRole	M	"1" (Patient)
	ParticipantObjectDataLif eCycle	U	not specialized
	ParticipantObjectIDType Code	M	not specialized
	ParticipantObjectSensitiv ity	U	not specialized
	ParticipantObjectID	M	The patient ID in HL7 ^{®1} CX format.
	ParticipantObjectName	U	not specialized
	ParticipantObjectQuery	U	not specialized
	ParticipantObjectDetail	U	not specialized

0.1	D (11 (Ol) (T) C		
Submissio n Set	ParticipantObjectTypeCo de	M	"2" (System)
(AuditMessage/ ParticipantObje ctIdentification)	ParticipantObjectTypeCo deRole	M	"20" (job)
,	ParticipantObjectDataLif eCycle	U	not specialized
	ParticipantObjectIDType Code	M	EV("urn:uuid:a54d6aa5-d40d-43f9-88c5-b4633d873bdd", "IHE XDS Metadata", "submission set classificationNode")
	ParticipantObjectSensitiv ity	U	not specialized
	ParticipantObjectID	M	The submissionSet unique ID
	ParticipantObjectName	U	not specialized
	ParticipantObjectQuery	U	not specialized
	ParticipantObjectDetail	U	not specialized

 $^{^{\}rm 1}$ HL7 is the registered trademark of Health Level Seven International.

3.80.7.2 Responding Gateway audit message:

	Field Name	Opt	Value Constraints		
Event	EventID	M	EV(110107, DCM, "Import")		
AuditMessage/	EventActionCode	M	"C" (Create)		
EventIdentific ation	EventDateTime	M	not specialized		
	EventOutcomeIndicator	M	not specialized		
	EventTypeCode	M	EV("ITI-80", "IHE Transactions", "CrossGatewayDocumentProvide")		
Source (Docui	Source (Document Source) (1)				
Destination (D	Occument Repository or Document	ment Re	cipient) (1)		
Audit Source (Audit Source (Document Repository or Document Recipient) (1)				
Patient (1)	Patient (1)				
SubmissionSe	SubmissionSet (1)				

Where:

Source AuditMessage/ ActiveParticipa	UserID	M	If Asynchronous Web Services Exchange is being used, the content of the <wsa:replyto></wsa:replyto> element. Otherwise, not specialized.
nt	AlternativeUserID	U	not specialized
	UserName	U	not specialized
	UserIsRequestor	U	not specialized
	RoleIDCode	M	EV(110153, DCM, "Source")
	NetworkAccessPointTyp eCode	M	"1" for machine (DNS) name, "2" for IP address
	NetworkAccessPointID	M	The machine name or IP address

Destination	UserID	M	SOAP endpoint URI
AuditMessage/ ActiveParticipa	AlternativeUserID	M	the process ID as used within the local operating system in the local system logs.
	UserName	U	not specialized
	UserIsRequestor	M	"false"
	RoleIDCode	M	EV(110152, DCM, "Destination")
	NetworkAccessPointTyp eCode	M	"1" for machine (DNS) name, "2" for IP address
	NetworkAccessPointID	M	The machine name or IP address

	HomeCommunityID	M	The homeCommunityId of the destination intended recipient
Audit Source AuditMessage/Au ditSourceIdentific ation	AuditSourceID	U	not specialized
	AuditEnterpriseSiteId	U	not specialized
	AuditSourceTypeCode	U	not specialized

980

Patient (AuditMessage/ ParticipantObje ctIdentification)	ParticipantObjectTypeCo de	M	"1" (Person)
	ParticipantObjectTypeCo deRole	M	"1" (Patient)
	ParticipantObjectDataLif eCycle	U	not specialized
	ParticipantObjectIDType Code	M	not specialized
	ParticipantObjectSensitiv ity	U	not specialized
	ParticipantObjectID	M	The patient ID in HL7 CX format.
	ParticipantObjectName	U	not specialized
	ParticipantObjectQuery	U	not specialized
	ParticipantObjectDetail	U	not specialized

Submissio n Set	ParticipantObjectTypeCo de	M	"2" (System)
(AuditMessage/ ParticipantObje ctIdentification)	ParticipantObjectTypeCo deRole	M	"20" (job)
	ParticipantObjectDataLif eCycle	U	not specialized
	ParticipantObjectIDType Code	M	EV("urn:uuid:a54d6aa5-d40d-43f9-88c5-b4633d873bdd", "IHE XDS Metadata", "submission set classificationNode")
	ParticipantObjectSensitiv ity	U	not specialized
	ParticipantObjectID	M	The submissionSet unique ID
	ParticipantObjectName	U	not specialized
	ParticipantObjectQuery	U	not specialized

$IHE\ IT\ Infrastructure\ Technical\ Framework\ Supplement-Cross-Community\ Document\ Reliable\ Interchange\ (XCDR)$

1	,		-
	ParticipantObjectDetail	U	not specialized