## **Integrating the Healthcare Enterprise**



# IHE Patient Care Device Technical Framework Supplement

## Infusion Pump Event Communication (IPEC)

## **Trial Implementation**

20 Date: November 25, 2015

Author: IHE Patient Care Device Technical Committee

Email: pcd@ihe.net

**Please verify you have the most recent version of this document.** See <a href="here">here</a> for Trial Implementation and Final Text versions and <a href="here">here</a> for Public Comment versions.

15

#### **Foreword**

This is a supplement to the IHE Patient Care Device Technical Framework 5.0. Each supplement undergoes a process of public comment and trial implementation before being incorporated into the volumes of the Technical Frameworks.

This supplement is published on November 25, 2015 for trial implementation and may be available for testing at subsequent IHE Connectathons. The supplement may be amended based on the results of testing. Following successful testing it will be incorporated into the Patient Care Device Technical Framework. Comments are invited and can be submitted at <a href="http://www.ihe.net/PCD">http://www.ihe.net/PCD</a> Public Comments.

This supplement describes changes to the existing technical framework documents.

"Boxed" instructions like the sample below indicate to the Volume Editor how to integrate the relevant section(s) into the relevant Technical Framework volume.

40 *Amend Section X.X by the following:* 

Where the amendment adds text, make the added text **bold underline**. Where the amendment removes text, make the removed text **bold strikethrough**. When entire new sections are added, introduce with editor's instructions to "add new text" or similar, which for readability are not bolded or underlined.

45

35

General information about IHE can be found at: www.ihe.net.

Information about the IHE Patient Care Device domain can be found at: <a href="mailto:ihe.net/IHE\_Domains">ihe.net/IHE\_Domains</a>.

Information about the organization of IHE Technical Frameworks and Supplements and the process used to create them can be found at: <a href="http://ihe.net/IHE\_Process">http://ihe.net/IHE\_Process</a> and

50 http://ihe.net/Profiles.

The current version of the IHE Patient Care Device Technical Framework can be found at: http://ihe.net/Technical\_Frameworks.

## **CONTENTS**

	Introduction	4
	Profile Abstract	4
60	Open Issues and Questions	4
	Closed Issues	5
	Volume 1 – Content Profiles	6
	1.7 History of Annual Changes	6
	1.n Copyright Permission	6
65	2.1 Dependencies among Integration Profiles	6
	X Infusion Pump Event Communication (IPEC) Integration Profile	7
	X.1 Actors/Transactions	
	X.2 IPEC Options	9
	X.3 IPEC Actor Groupings and Profile Interactions	10
70	X.4 Infusion Pump Event Communication Process Flow	10
	X.4.1 Standard Use Cases	10
	X.4.1.1 Case IPEC-1: Communicate event data to EMR/EHR	10
	X.5 IPEC Security Considerations	11
	Appendix A Actor Summary Definitions	11
75	Appendix B Transaction Summary Definitions	11
	Glossary	12
	Volume 2 - Transactions	13
	3.10 Communicate Infusion Event Data	13
	3.10.1 Scope	13
80	3.10.2 Use Case Roles	13
	3.10.3 Referenced Standard	13
	3.10.4 Interaction Diagram	14
	3.10.4.1 Communicate Infusion Event Data	14
	3.10.4.1.1 Trigger Events	14
85	3.10.4.1.2 Message Semantics	14
	3.10.4.1.3 Expected Actions	15
	Appendix X Infusion Pump Events	16
	X.1 Basic Infusion Events	
	X.1.1 Event Message – PCD-10 Communicate Infusion Event Data	
90	X.1.2 Infusion Pump Events	
	X.1.2.1 Infusion Event Parameters	19
	X.1.2.2 Infusion Event Sample Message	55

Rev. 1.5 – 2015-11-25

**EDITORS NOTE:** With the specification of Device Specialization – Infusion Pump profiles, it is anticipated that the pump-specific content of this IPEC Profile will be migrated to these infusion pump content specifications. As a result, in a future cycle, this profile shall be generalized to Event Communication (EC) and will provide a general capability – using the defined PCD-10 transaction – to support all device EC.

### Introduction

100

This supplement adds sections to the PCD Technical Framework Volume 1 describing the content associated with communicating Infusion Pump device events, and to Volume 2 describing data content and constraints.

#### 105 **Profile Abstract**

The Infusion Pump Event Communication (IPEC) Profile specifies methods for communicating significant clinical and technical events from a Patient Care Device such as infusion pump to an information system which may present it to a clinical user, acts on it in some way or records it. The information is communicated in a data format similar to that of Device Enterprise

110 Communications (DEC) Profile, but differs in that DEC is mainly used for sampled physiological and technical data at timed, equal intervals, while IPEC is used to communicate significant occurrences which happen at unscheduled times. Infusion Pump Event Communications is also related to the Alert Communication Management (ACM) Profile, except that ACM is designed to communicate alarms (physiological and technical) and advisories to a human actor via portable devices, where IPEC is designed for system-to-system communication for automated recording or tracking occurrences which do not necessarily require urgent attention from a person.

## **Open Issues and Questions**

- For future consideration:
- Include a unique event identifier in order to help in associating related events (delivery starts and delivery stops). Since there are many different use cases in pump operation, it may be that this is not feasible. Further analysis is needed. In the meantime this can be accomplished by using patient, device and order identifiers that are supported in the PCD-10 message.
- Support for subscription option for event messages.
  - Harmonize Patient ID Change event with the Point of Care Identity Management (PCIM) work group.
  - Possible alignment with the Pharmacy domain through the use of the RAS^O17 message instead of ORU^R42

IHE Patient Care Device Technical Framework Supplement – Infusion Pump Event Communication (IPEC)

## 130 Closed Issues

Containment level defined for all events.

## **Volume 1 – Content Profiles**

## 1.7 History of Annual Changes

Add the following bullet to the end of the bullet list in Section 1.7

135

140

- Added the Infusion Pump Event Communication Profile which specifies the transmission of event information from infusion pumps to other information systems.
- November 2013 updated profile to reflect the revisions to the 11073-10101a infusion pump model; additional corrections and clarifications made.
- November 2015 updated profile to reflect the revisions to the 11073-10101b infusion pump model, incorporated CD-PCD-115 (IPEC Editorial Change), and additional clarifications made.

## 1.n Copyright Permission

No new information.

## 2.1 Dependencies among Integration Profiles

145 | Ad

Add the following to Table 2-1

Integration Profile	Depends On	Dependency Type	Purpose
Infusion Pump Event Communication	Consistent Time	Each actor implementing IPEC shall be grouped with the Time Client Actor.	Required for consistent time- stamping of event data.

#### Add Section X

## X Infusion Pump Event Communication (IPEC) Integration Profile

- This document introduces a new profile Infusion Pump Event Communication. This profile is based on the general observation reporting in the Device Enterprise Communication (DEC)

  Profile. Infusion Pump Event Communication uses the same general form of interactions among Device Observation Reporter and Device Observation Consumer Actors.
- The principal intended uses of IHE Device Enterprise Communication in acute care are to communicate device data to enterprise information systems for:
  - Reporting, charting and trending physiological data to assist clinicians in tracking the patients physiological state for situational awareness and care planning
  - Near-real-time response to clinically or technically actionable events and situations
  - Provision of information for an archival record of device observations, possibly including events, that are clinical, technical, or both

Device Enterprise Communications (DEC) is chiefly designed for the first goal listed based on periodic observation reporting, but has always provided for episodic and event reporting as a subtype of general event reporting.

The Infusion Pump Event Communication Integration Profile is designed to address the third goal of reporting events, specifically infusion pump events. It defines a means for communicating significant events related to medication administration by infusion pumps.

#### **Events in Medical Device Communications**

160

- An event, in the context of medical device communications, is an occurrence about which it is desired to communicate information between devices and information systems. Events are communicated as soon after their occurrence as is technically feasible, in contrast to other observation reporting from devices to information systems which capture the trend of continuously-varying physiological characteristics indicating the patient's clinical status by communicating observations at regular time intervals. These characteristics are usually then displayed to clinical users in a spreadsheet-like grid or on a trend graph.
  - One special sort of event is an episodic measurement, that is, one that is not automatically initiated on a regular, timed basis, such as a spot blood pressure cuff reading, or a non-continuous cardiac output measurement. These are initiated manually and the receiving information system has no foreknowledge of when they will occur.
- Another special case is an alarm or advisory, where the key outcome of the alert is meant to be some action by a person. The IHE PCD Alert Communication Management (ACM) Profile is focused on the human notification aspect of this.

## Relation of Infusion Pump Event Communication to Alert Communication Management (ACM) Profile

See the Glossary in Volume 1 of the PCD Technical Framework (PCD TF-1) for definitions of the terms Advisory, Alarm, and Alert.

Alert Communication Management has provided expanded formats with additional attributes for alarms and advisories, with emphasis on transmitting the information to specific individuals who need to be notified at the point of care via portable devices. For purposes of this discussion, a distinction is made between events and alerts.

- Events are operational milestones and key parameter changes. For example, during normal execution of an infusion therapy, non-alarm conditions such as start of delivery, change of rate, switchover from piggyback to primary drug, completion of delivery, transition to KVO, etc. are important to full recording or state awareness for the therapeutic process.
- Alerts, which are distinct from events and are intended to engage a response from the clinician, are supported by the Alert Communication Management Profile.

Clinical information systems must communicate, for real-time high-reliability review and action, and record for documentation purposes:

- Exception Events physiological or technical, which may indicate conditions either in the patient or in the equipment in use by those caring for the patient, which need attention at stated levels of urgency. These include alarms, appropriately processed for human notification using the Alert Communication Management Profile, but may in addition need to be communicated to information systems for other purposes than immediate notification of persons, such as documentation.
- State transitions operationally significant changes between discrete states of physiological or technical conditions (for example, "modes" and "settings" for a device, "warning or alarm limit" or "action limit" for a measured physiological parameter).
- Priority may be evaluated by the original sending device or by business rules and clinical protocols in downstream systems. Sources for raw and derived data and interpretations of priority must be documented for audit/forensic purposes, potentially by additions to content of message.

#### X.1 Actors/Transactions

185

190

195

205

Figure X.1-1 shows the actors directly involved in the Infusion Pump Event Communication Integration Profile and the relevant transactions between them. Other actors that may be indirectly involved due to their participation in Device Enterprise Communications (DEC) or Point-of-care Infusion Verification (PIV), etc., are not necessarily shown.

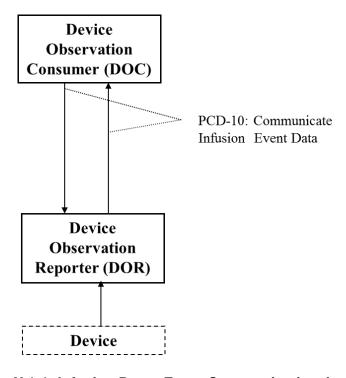


Figure X.1-1: Infusion Pump Event Communication Actor Diagram

Table X.1-1 lists the transactions for each actor directly involved in the Infusion Pump Event Communication Profile. In order to claim support of this Integration Profile, an implementation must perform the required transactions (labeled "R"). Transactions labeled "O" are optional.

Table X.1-1: Infusion Pump Event Communication Integration Profile - Actors and Transactions

Actors	Transactions	Optionality	Section in Vol. 2
Device Observation Reporter	Communicate Infusion Event Data	R	Z.1
Device Observation Consumer	Communicate Infusion Event Data	R	Z.1

## 230 X.2 IPEC Options

220

The IHE PCD Infusion Pump Event Communication Profile does not define any options.

## X.3 IPEC Actor Groupings and Profile Interactions

None

235

240

245

250

## X.4 Infusion Pump Event Communication Process Flow

#### X.4.1 Standard Use Cases

#### X.4.1.1 Case IPEC-1: Communicate event data to EMR/EHR

Data from all of the patient care devices associated with a particular patient is communicated by a Gateway, Device or Clinical Information System (CIS) implementing the DOR Actor to an EMR/EHR, implementing the DOC Actor. This document only covers event data received from infusion pumps. Discrete parameters representing the device's state at or near the time of the event are included. The data is time stamped with a consistent time across the data from the respective patient care devices.

The primary intent is communication of structured data; however, provisions are made for inclusion of unstructured data. The application provides facilities to bind an authoritative enterprise patient identifier required for inclusion of the PCD data in the patient record. The workflow for associating the authoritative enterprise patient identifier to the PCD data is outside the scope of the current PCD TF.

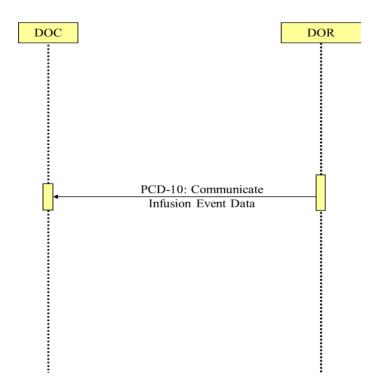


Figure X.4.1.1-1: Basic Process Flow in Infusion Pump Event Communication Profile

## **X.5 IPEC Security Considerations**

The IPEC Profile does not address issues of privacy, security, and confidentiality associated with cross-enterprise communication of PCD data. The assumption is made that the IPEC Profile is implemented in a single enterprise on a secure network.

## 255 Appendix A Actor Summary Definitions

This integration profile will not add any new actors.

## **Appendix B Transaction Summary Definitions**

Infusion Pump Event – An event, in the context of infusion pump device communications, is an occurrence about which it is desired to communicate information between Infusion Pump devices and Clinical Information Systems. For example, during normal execution of an infusion therapy, non-alarm conditions such as start of delivery, change of rate, switchover from piggyback to primary drug, completion of delivery, transition to KVO, etc., are important to full documentation of the IV administration.

## 265 Glossary

275

Add the following terms to the Glossary:

**Event:** an occurrence about which it is desired to communicate information between devices and information systems. Events include operational milestones and key parameter changes. Alarms are considered to be a subset of events.

**Program:** Settings used to control the operation of the pump. A program typically initiated by the clinician and entered manually on the device. Once the settings are confirmed, the clinician can then start the infusion.

**Auto Program:** A pump program in which some or all settings are received from another system such as EMR or BCMA system. When an auto-program is received on the pump, the clinician will enter any additional required settings, confirm them, and start the infusion.

**Delivery:** The infusion pump mechanism for moving fluid into a patient is engaged.

**KVO:** Keep Vein Open. A fluid delivery mode that may occur once the programmed volume has been infused.

#### 280

## **Volume 2 - Transactions**

Add Section 3.10

#### 3.10 Communicate Infusion Event Data

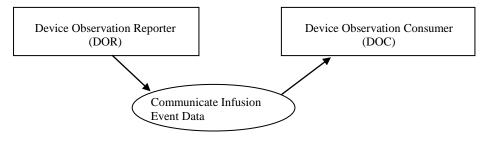
This section corresponds to the Communicate Infusion Event Data transaction of the IHE Technical Framework. Communicate Infusion Event Data is used by the DOR and DOC Actors.

#### 285 **3.10.1 Scope**

This transaction is used to communicate infusion event data from:

• A Device Observation Reporter (DOR) to a Device Observation Consumer (DOC).

#### 3.10.2 Use Case Roles



290

**Actor:** Device Observation Reporter

**Role:** Sends infusion event data to DOC

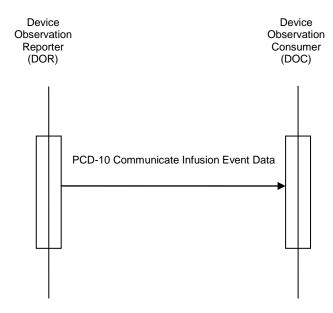
**Actor:** Device Observation Consumer

Role: Receives infusion event data from DOR

#### 295 3.10.3 Referenced Standard

- HL7® Health Level 7 Version 2.6 Ch7 Observation Reporting
- ISO/IEEE 11073-10101 Nomenclature
- IEEE P11073-10101a Nomenclature

## 3.10.4 Interaction Diagram



310

300

305

#### 3.10.4.1 Communicate Infusion Event Data

Event messages are generated by the infusion pump or Gateway during normal execution of an infusion therapy. Example of such events are start of infusion delivery, rate change or transition from piggyback to primary or transition to KVO. This information is sent from a DOR to a DOC.

Note that while a system is off-line, all events should be buffered and then communicated when communication is established again. Event time stamps should indicate when the event occurred, not when it was communicated.

#### 3.10.4.1.1 Trigger Events

The ORU^R42^ORU\_R01 message is an unsolicited update initiated by the Device Observation Reporter. The ORU^R42 can be sent with or without a preceding order, since it is common in a clinical setting for device data to be reported without a specific order having been transacted in the information system (that is, the reporting is the result of a "standing order" for monitoring in a particular clinical situation).

#### 3.10.4.1.2 Message Semantics

Refer to the HL7® standard for the ORU message of HL7 2.6 Chapter 7 and the general message semantics.

The ORU^R42^ORU\_R01 message structure provides the mechanism for mapping the hierarchical structure of an IEEE 11073 containment tree to a series of OBX segments. See the discussion of how the containment is represented using a "dotted notation" in field OBX-4 Observation Sub-ID in the PCD TF-2: Appendix B.8.

See "ISO/IEEE Nomenclature mapping to HL7 OBX-3" in the PCD TF-2: Appendix A.1 for further information on the mapping rules.

### 3.10.4.1.3 Expected Actions

330

The ORU^R42^ORU\_R01 message is sent from the DOR to the DOC. Upon receipt the DOC validates the message and responds with an acknowledgement as defined in PCD TF-2: Appendix G.1, Acknowledgment Modes.

## **Appendix X Infusion Pump Events**

340

345

350

This appendix is intended to provide background information to support a mechanism for the transmission of event information for infusion pumps. Common infusion modalities for infusion pumps may include continuous, piggyback, bolus, multi-step, and intermittent functionality. A major challenge in reporting infusion pump events is that although pumps are able to report programmed and operational parameters, they are typically not "aware" of how or why they are being used clinically. In medical environments there are an enormous number of use cases for administering an infusion using a pump. Even a routine delivery of an amount of fluid may involve several instances where the infusion is paused or stopped and then restarted (either within seconds or after several hours or more). The infusion rate may be changed, or an alarm may cause the infusion to stop until the alarm is addressed. For various practical and clinical reasons, the values programmed on the pump by the clinician may not relate to the volume that the physician ordered, the actual volume of the fluid container that was hung, or the rate at which the infusion was ordered.

All current pump systems do not report event information the same way. The same information may be represented differently, or a different set of information may be reported. Information may be reported periodically or episodically, but not in accordance with a common specification.

As a result, a decision has been made to standardize a small number of basic operational events.

In combination with pump mode and status information, these can be used to express the various key operational components of an infusion over time. Systems that receive event information, such as EMR or BCMA systems, have the clinical/medication order information and will need to reconcile the reported operational events with this information.

#### X.1 Basic Infusion Events

- It may be helpful to think of an infusion as a series of delivery segments, each of which is bounded by one of the following events:
  - Delivery Start
  - Delivery Stop
  - Delivery Complete
- 365 There are also several other operational events not related to fluid delivery:
  - Communication Status Change communication between pump and gateway is lost or resumed
  - Program Cleared pump settings are cleared (indicating that a new program will be initiated)
- Auto-Program Cleared an auto-program was received on the pump but the programmed settings were cleared on the pump prior to starting delivery

- Patient Change
- Patient ID Change
- Patient Parameter Change (e.g., weight, height, BSA)
- Pump Volume Counters Cleared
  - Device Time Changed

The following diagram illustrates a typical scenario where a bag of fluid is infused and a rate change is made:

- An infusion is started at 75 mL/hr. A volume to be infused is programmed (not shown).
- After a period of time the infusion is stopped (paused), perhaps in order to move the patient.
  - The infusion is resumed at 100 mL/hr.
  - The programmed volume to be infused is met (delivery is complete).
  - Pump switches to KVO (keep vein open) mode.
- Pump is stopped.

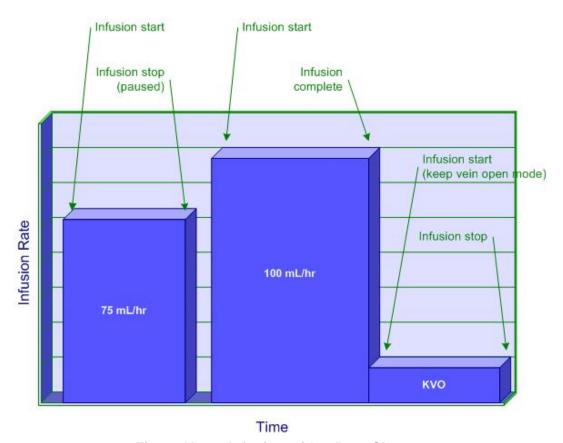


Figure X.1-1: Infusion with a Rate Change

### 390 X.1.1 Event Message – PCD-10 Communicate Infusion Event Data

The structure of the message differs from the PCD-01 message (ORU^R01) in the following ways

- MSH-9.2 contains a new trigger event code (R42) assigned for infusion event data.
- MSH-21.3 contains the PCD-10 unique profile identifier. The OID identifier assigned to PCD-10 is "1.3.6.1.4.1.19376.1.6.4.10".

Each PCD-10 message contains only information relevant to the specific device and fluid source on which the event occurred. Each PCD-10 message contains a single event. Only information pertinent to the event is included.

400

## X.1.2 Infusion Pump Events

**Table X.1.2-1: Infusion Pump Events** 

Event	MDC Code	Required by Profile
Delivery Start	MDC_EVT_PUMP_DELIV_START	Yes
Delivery Stop	MDC_EVT_PUMP_DELIV_STOP	Yes
Delivery Complete	MDC_EVT_PUMP_DELIV_COMP	Yes
Communication Status Change	MDC_EVT_COMM_STATUS_CHANGE	No
Program Cleared	MDC_EVT_PUMP_PROG_CLEARED	No
Auto-Program Cleared	MDC_EVT_PUMP_AUTO_PROG_CLEARED	No
Patient Change	MDC_EVT_PATIENT_CHANGE	No
Patient ID Change	MDC_EVT_PATIENT_ID_CHANGE	No
Patient Parameter Change	MDC_EVT_PATIENT_PARAMETER_CHANGE	No
Pump Volume Counters Cleared	MDC_EVT_PUMP_VOL_COUNTERS_CLEARED	No
Device Time Changed	MDC_EVT_DEVICE_TIME_CHANGED	No

### 405 X.1.2.1 Infusion Event Parameters

Infusion Event Parameters are defined in separate Infusion Pump Model and Infusion Pump Terms documents. Current versions of these documents can be found on the IHE Patient Care Devices Wiki page entitled "PCD Reference Pages" (http://wiki.ihe.net/index.php?title=Category:PCD\_Reference\_Pages).

410

The names of the infusion pump event parameters that are used in subsequent tables correspond to MDC codes as shown in Table X.1.2.1-1 below:

Table X.1.2.1-1: Mapping of Infusion Pump Event Parameters to MDC Codes

Parameter	MDC Code
Pump Delivery Info Parameters:	
Infusing Status	MDC_PUMP_INFUSING_STATUS
Current Pump Fluid Flow	MDC_FLOW_FLUID_PUMP_CURRENT
Pump Active Sources	MDC_DEV_PUMP_ACTIVE_SOURCES
Active Source Parameters:	
Current Delivery Status	MDC_DEV_PUMP_CURRENT_DELIVERY_STATUS
Program Delivery Mode	MDC_DEV_PUMP_PROGRAM_DELIVERY_MODE
Pump Not Delivering Reason	MDC_DEV_PUMP_NOT_DELIVERING_REASON
Source Channel Label	MDC_DEV_PUMP_SOURCE_CHANNEL_LABEL
Rate	MDC_FLOW_FLUID_PUMP
Dose Rate	MDC_RATE_DOSE
Volume Programmed	MDC_VOL_FLUID_TBI
Current Segment Volume Delivered	MDC_VOL_FLUID_DELIV_SEGMENT
Cumulative Volume Delivered	MDC_VOL_FLUID_DELIV_TOTAL
Volume Remaining	MDC_VOL_FLUID_TBI_REMAIN
Time Remaining	MDC_TIME_PD_REMAIN

For IPEC delivery events, the DOR should send all parameters that are known for the infusion.

The following table outlines the parameters that are typically sent with each Delivery Start, Stop, and Complete event, with additional constraints as noted. Refer to the Infusion Pump Model and Infusion Pump Terms documents for the other parameters that may be reported with each event.

**Table X.1.2.1-2: Infusion Pump Delivery Event Parameters** 

PARAMETER	NOTES	
Pump Delivery Info Parameters:		
Infusing Status	Required for Delivery Start, Stop, and Complete.	
Current Pump Fluid Flow	Required for Delivery Start, Stop, and Complete.	
Pump Active Sources	Required for Delivery Start, Stop, and Complete.	
Active Source Parameters:		
Current Delivery Status	Required for Delivery Start, Stop, and Complete.	

420

PARAMETER	NOTES	
Program Delivery Mode	Required for Delivery Start, Stop, and Complete.	
Pump Not Delivering Reason	Required for Delivery Stop and Delivery Complete if Current Delivery Status = pump-delivery-status-not-delivering; not applicable for Delivery Start.	
Source Channel Label	Required for Delivery Start, Stop, and Complete.	
Current Segment Volume Delivered	For Delivery Stop and Delivery Complete, either this parameter or Cumulative Volume Delivered is required; optional for Delivery Start.	
Cumulative Volume Delivered Note 1	For Delivery Stop and Delivery Complete, either this parameter or Current Segment Volume Delivered is required; optional for Delivery Start.	

Note 1: When Pump Active Sources is primary or secondary, this parameter is reported under the corresponding containment group. When Pump Active Sources is PCA, loading, clinician, or intermittent, this parameter is reported under the containment group for the fluid source (primary or secondary).

The following table outlines the parameters that are sent with the Communication Status Change event.

**Table X.1.2.1-3: Infusion Pump Communication Status Change Event Parameters** 

PARAMETER	NOTES
Communication Status	Required.

430

435

425

Table X.1.2.1-4: Clinical Scenarios describes the mapping of clinical scenarios to pump events. Notes:

- The term "delivery segment" refers to the period between a MDC\_EVT\_PUMP\_DELIV\_START event and the next MDC\_EVT\_PUMP\_DELIV\_STOP or MDC\_EVT\_PUMP\_DELIV\_COMP event
- Although the Pump Active Sources parameters can identify multiple sources, there is only one active source at a given time in each of the scenarios in the table
- For Pump Active Sources, the value "pump-source-info-\*" indicates that either pump-source-info-primary or pump-source-info-secondary is a valid value for the event
- When Pump Active Sources is one of the following:
  - pump-source-info-pca
  - pump-source-info-loading
  - pump-source-info-clinician

- pump-source-info-intermittent
- parameter values specific to that dose are reported within a corresponding containment group (reflected in the scenarios as "Active Source Parameters (pump-source-info-...)".

  Parameters that apply to the overall delivery for the active fluid source (such as Cumulative Volume Delivered) are reported within a separate containment group for that source (reflected in the scenarios as "Source Parameters (primary or secondary)").
- Source Channel Label is assigned a vendor-specific value (e.g., "primary" or "secondary", 'A' or 'B', etc.). This is especially useful when Pump Active Sources is not pump-source-info-primary or pump-source-info-secondary (e.g., during a bolus). In that case, the source for the bolus can be identified via Source Channel Label.
  - The value of pump-delivery-status-transitioning for Current Delivery Status is applicable to transitional stop and complete events in cases where the medication or fluid associated with the source will continue to be delivered after the transition (e.g., to/from bolus, to KVO, titration, etc.). It should not be used for transitions from piggyback to primary.
    - For events where Current Delivery Status = pump-delivery-status-transitioning, the values for Infusing Status and Current Pump Fluid Flow must be consistent; i.e., either:
      - Infusing Status = pump-status-infusing and Current Pump Fluid Flow > 0, or
      - Infusing Status = pump-status-not-infusing and Current Pump Fluid Flow = 0 In the scenarios, the terms "pump reported status" and "pump reported rate" are used in place of actual values to indicate that it is vendor-specific as to which of these two combinations of values will be reported.
- Additional clinical scenarios will be added to this table as they are identified.

455

**Table X.1.2.1-4: Clinical Scenarios** 

Clinical				
Scenario	PCD-10 Event	Parameters	Discussion	
New infusion	MDC_EVT_PUMP_DELIV_	Pump Delivery Info Parameters:	Depending on pump	
start, followed by eventual	START	Infusing Status=pump-status-infusing	make/model, Rate may not be specific to	
transition to		Current Pump Fluid Flow=programmed rate	KVO rate and volume	
KVO, followed by		Pump Active Sources=pump-source-info-*	infused may continue to increase after the	
transition from KVO to		Active Source Parameters:	transition to KVO even though the VTBI has been met	
paused		Current Delivery Status=pump-delivery- status-delivering	nas been met	
		Program Delivery Mode=pump-program- delivery-mode-continuous		
		Source Channel Label=vendor-specific		
		Rate=programmed rate		
		Dose Rate=programmed dose rate		
		Volume Programmed=volume programmed		
		Current Segment Volume Delivered=0		
		Cumulative Volume Delivered=0		
		,	Volume Remaining=volume programmed	
		Time Remaining=based upon Volume Remaining and Rate		
	MDC_EVT_PUMP_DELIV_	Pump Delivery Info Parameters:		
	COMP	Infusing Status=pump reported status		
		Current Pump Fluid Flow=pump reported rate		
		Pump Active Sources=pump-source-info-*		
		Active Source Parameters:		
		Current Delivery Status=pump-delivery- status-transitioning		
		Program Delivery Mode=pump-program- delivery-mode-continuous		
		Source Channel Label=vendor-specific		
		Rate=programmed rate		
		Dose Rate=programmed dose rate		
		Volume Programmed=volume programmed		
		Current Segment Volume Delivered= volume programmed		
		Cumulative Volume Delivered=volume programmed		
		Volume Remaining=0		
		Time Remaining=0		

Clinical PCD-10 Event **Parameters** Discussion Scenario Pump Delivery Info Parameters: MDC\_EVT\_PUMP\_DELIV\_ **START** Infusing Status=pump-status-infusing Current Pump Fluid Flow=KVO rate Pump Active Sources=pump-source-info-\* Active Source Parameters: Current Delivery Status=pump-deliverystatus-kvo Program Delivery Mode=pump-programdelivery-mode-continuous Source Channel Label=vendor-specific Rate=KVO rate Dose Rate=n/a Volume Programmed=0 Current Segment Volume Delivered=0 Cumulative Volume Delivered=volume programmed Volume Remaining=0 Time Remaining=0

Clinical Scenario	PCD-10 Event	Parameters	Discussion
	MDC_EVT_PUMP_DELIV_	Pump Delivery Info Parameters:	
	STOP	Infusing Status=pump-status-not-infusing	
		Current Pump Fluid Flow=0	
		Pump Active Sources=pump-source-info-*	
		Active Source Parameters:	
		Current Delivery Status=pump-delivery- status-not-delivering	
		Pump Not Delivering Reason=either pump- stopped-by-clinician or pump-stopped-not- specified	
		Program Delivery Mode=pump-program- delivery-mode-continuous	
		Source Channel Label=vendor-specific	
		Rate=KVO rate	
		Dose Rate=n/a	
		Volume Programmed=0	
		Current Segment Volume Delivered= volume delivered since last DELIV_START	
		Cumulative Volume Delivered=volume programmed plus the amount delivered during KVO	
		Volume Remaining=0	
		Time Remaining=0	

Clinical Scenario	PCD-10 Event	Parameters	Discussion
Start/restart an	MDC_EVT_PUMP_DELIV_	Pump Delivery Info Parameters:	
infusion, followed by	START	Infusing Status=pump-status-infusing	
pausing the		Current Pump Fluid Flow=programmed rate	
running infusion		Pump Active Sources=pump-source-info-*	
		Active Source Parameters:	
		Current Delivery Status=pump-delivery- status-delivering	
		Program Delivery Mode=pump-program-delivery-mode-*	
		Source Channel Label=vendor-specific	
		Rate=programmed rate	
		Dose Rate=programmed dose rate	
		Volume Programmed=volume programmed	
		Current Segment Volume Delivered=0	
		Cumulative Volume Delivered=sum of "Current Segment Volume Delivered" values across all segments for the delivery prior to this one	
		Volume Remaining=volume remaining	
		Time Remaining=based upon Volume Remaining and Rate	

Clinical Scenario	PCD-10 Event	Parameters	Discussion
	MDC_EVT_PUMP_DELIV_	Pump Delivery Info Parameters:	
	STOP	Infusing Status=pump-status-not-infusing	
		Current Pump Fluid Flow=0	
		Pump Active Sources=pump-source-info-*	
		Active Source Parameters:	
		Current Delivery Status=pump-delivery- status-not-delivering	
		Pump Not Delivering Reason=either pump- stopped-by-clinician or pump-stopped-not- specified	
		Program Delivery Mode=pump-program-delivery-mode-*	
		Source Channel Label=vendor-specific	
		Rate=programmed rate	
		Dose Rate=programmed dose rate	
		Volume Programmed=volume programmed	
		Current Segment Volume Delivered=volume delivered since last DELIV_START	
		Cumulative Volume Delivered=sum of "Current Segment Volume Delivered" values across all segments for the delivery, including the one just completed	
		Volume Remaining=volume remaining	
		Time Remaining=based upon Volume Remaining and Rate	

Clinical Scenario	PCD-10 Event	Parameters	Discussion
Rate Change	MDC_EVT_PUMP_DELIV_	Pump Delivery Info Parameters:	
(e.g., titration)	STOP	Infusing Status=pump reported status	
while running (NOTE: events		Current Pump Fluid Flow=pump reported rate	
associated with the start		Pump Active Sources=pump-source-info-*	
of the infusion at original rate		Active Source Parameters:	
and pausing or completion at the new rate		Current Delivery Status=pump-delivery- status-transitioning	
are not shown)		Program Delivery Mode=pump-program- delivery-mode-*	
		Source Channel Label=vendor-specific	
		Rate=old programmed rate	
		Dose Rate=old programmed dose rate	
		Volume Programmed=volume programmed	
		Current Segment Volume Delivered=volume delivered since last DELIV_START	
		Cumulative Volume Delivered=sum of "Current Segment Volume Delivered" values across all segments for the delivery, including the one just completed	
		Volume Remaining=volume remaining	
		Time Remaining=based upon Volume Remaining and Rate	

Clinical Scenario	PCD-10 Event	Parameters	Discussion
	MDC_EVT_PUMP_DELIV_	Pump Delivery Info Parameters:	
	START	Infusing Status=pump-status-infusing	
		Current Pump Fluid Flow=new programmed rate	
		Pump Active Sources=pump-source-info-*	
		Active Source Parameters:	
		Current Delivery Status=pump-delivery- status-delivering	
		Program Delivery Mode=pump-program- delivery-mode-*	
		Source Channel Label=vendor-specific	
		Rate=new programmed rate	
		Dose Rate=new programmed dose rate	
		Volume Programmed=volume programmed	
		Current Segment Volume Delivered=0	
		Cumulative Volume Delivered=sum of "Current Segment Volume Delivered" values across all segments for the delivery prior to this one	
		Volume Remaining=volume remaining	
		Time Remaining=based upon Volume Remaining and Rate	

Clinical Scenario	PCD-10 Event	Parameters	Discussion
Piggyback	MDC_EVT_PUMP_DELIV_	Pump Delivery Info Parameters:	
start, followed by piggyback	STOP	Infusing Status=pump-status-not-infusing	The first DELIV_STOP represents the stop of the primary infusion that was running.
end, followed		Current Pump Fluid Flow=0	
by resumption of the primary infusion (this assumes the		Pump Active Sources=pump-source-info- primary	
pump will		Active Source Parameters:	If the pump supports
revert to the primary rate		Current Delivery Status=pump-delivery- status-not-delivering	automatic transition from primary to
once piggyback VTBI is achieved)		Pump Not Delivering Reason=either pump- stopped-by-clinician, pump-stopped-not- specified, or pump-stopped-switching- source	secondary (i.e., without a manual pause by the clinician), then the appropriate value for
(Note: events		Program Delivery Mode=pump-program-delivery-mode-*	Pump Not Delivering Reason on the first
associated with the start		Source Channel Label=vendor-specific	DELIV_STOP event
of the primary		Rate=primary rate	in this scenario is pump-stopped- switching-source. If not, then its value should be either pump-stopped-by- clinician or pump- stopped-not-specified.
infusion prior to the		Dose Rate=primary dose rate	
piggyback and completion of		Volume Programmed=primary volume programmed	
the primary infusion after the piggyback		Current Segment Volume Delivered=volume delivered since last DELIV_START	
are not shown)		Cumulative Volume Delivered=sum of "Current Segment Volume Delivered" values across all segments for the primary delivery, including the one just completed	
		Volume Remaining=primary volume remaining	
		Time Remaining=based upon Volume Remaining and Rate	

Clinical Scenario	PCD-10 Event	Parameters	Discussion
	MDC_EVT_PUMP_DELIV_	Pump Delivery Info Parameters:	
	START	Infusing Status=pump-status-infusing	
		Current Pump Fluid Flow=piggyback programmed rate	
		Pump Active Sources=pump-source-info- secondary	
		Active Source Parameters:	
		Current Delivery Status=pump-delivery- status-delivering	
		Program Delivery Mode=pump-program-delivery-mode-*	
		Source Channel Label=vendor-specific	
		Rate=piggyback programmed rate	
		Dose Rate=piggyback dose rate	
		Volume Programmed=piggyback volume programmed	
		Current Segment Volume Delivered=0	
		Cumulative Volume Delivered=0	
		Volume Remaining=piggyback volume programmed	
		Time Remaining=based upon Volume Remaining and Rate	

Clinical Scenario	PCD-10 Event	Parameters	Discussion
	MDC_EVT_PUMP_DELIV_	Pump Delivery Info Parameters:	
	COMP	Infusing Status=pump-status-not-infusing	
		Current Pump Fluid Flow=0	
		Pump Active Sources=pump-source-info- secondary	
		Active Source Parameters:	
		Current Delivery Status=pump-delivery- status-not-delivering	
		Pump Not Delivering Reason=pump- stopped-switching-source	
		Program Delivery Mode=pump-program-delivery-mode-*	
		Source Channel Label=vendor-specific	
		Rate=piggyback programmed rate	
		Dose Rate=piggyback dose rate	
		Volume Programmed=piggyback volume programmed	
		Current Segment Volume Delivered= volume delivered since last piggyback DELIV_START	
		Cumulative Volume Delivered=sum of "Current Segment Volume Delivered" values across all segments for the piggyback delivery, including the one just completed	
		Volume Remaining=0	
		Time Remaining=0	

Clinical Scenario	PCD-10 Event	Parameters	Discussion
	MDC_EVT_PUMP_DELIV_	Pump Delivery Info Parameters:	
	START	Infusing Status=pump-status-infusing	
		Current Pump Fluid Flow=primary rate	
		Pump Active Sources=pump-source-info- primary	
		Active Source Parameters:	
		Current Delivery Status=pump-delivery- status-delivering	
		Program Delivery Mode=pump-program-delivery-mode-*	
		Source Channel Label=vendor-specific	
		Rate=primary rate	
		Dose Rate=primary dose rate	
		Volume Programmed=primary volume programmed	
		Current Segment Volume Delivered=0	
		Cumulative Volume Delivered=sum of "Current Segment Volume Delivered" values across all segments for the primary delivery	
		Volume Remaining=primary volume remaining	
		Time Remaining=based upon Volume Remaining and Rate	

Clinical Scenario	PCD-10 Event	Parameters	Discussion
Bolus start,	MDC_EVT_PUMP_DELIV_	Pump Delivery Info Parameters:	DELIV_STOP – Used
followed by bolus end,	STOP	Infusing Status=pump reported status	if the pump is switching from
followed by resumption of		Current Pump Fluid Flow=pump reported rate	continuous to bolus.  Not needed if starting
continuous rate after the		Pump Active Sources=pump-source-info-*	bolus from a pause or stop.
bolus (this assumes the pump will		Active Source Parameters (primary or secondary):	
revert to the continuous		Current Delivery Status=pump-delivery- status-transitioning	
rate once the bolus VTBI is achieved)		Program Delivery Mode=pump-program- delivery-mode-continuous	
		Source Channel Label=vendor-specific	
(NOTE:		Rate=continuous rate	
events		Dose Rate=continuous dose rate	
associated with the start of the		Volume Programmed=continuous volume programmed	
continuous infusion prior to the bolus		Current Segment Volume Delivered=continuous volume delivered since last DELIV_START	
and completion of the continuous infusion after the bolus completes are		Cumulative Volume Delivered=sum of "Current Segment Volume Delivered" values across all segments for the continuous delivery, including the one just completed, and any previously completed boluses	
not shown)		Volume Remaining=continuous volume remaining	
		Time Remaining=based upon Volume Remaining and Rate	

Clinical Scenario	PCD-10 Event	Parameters	Discussion
	MDC_EVT_PUMP_DELIV_	Pump Delivery Info Parameters:	
	START	Infusing Status=pump-status-infusing	
		Current Pump Fluid Flow=bolus programmed rate	
		Pump Active Sources=pump-source-info- clinician	
		Source Parameters (primary or secondary):  Cumulative Volume Delivered=sum of	
		"Current Segment Volume Delivered" values across all segments for the continuous delivery and any previously completed boluses	
		Active Source Parameters (clinician dose):	
		Current Delivery Status=pump-delivery- status-delivering	
		Program Delivery Mode=pump-program- delivery-mode-continuous	
		Source Channel Label=vendor-specific	
		Rate=bolus programmed rate	
		Dose Rate=bolus dose rate	
		Volume Programmed=bolus volume programmed	
		Current Segment Volume Delivered=0	
		Cumulative Volume Delivered=0	
		Volume Remaining=bolus volume programmed	
		Time Remaining=based upon Volume Remaining and Rate	

Clinical Scenario	PCD-10 Event	Parameters	Discussion
	MDC_EVT_PUMP_DELIV_ STOP	Pump Delivery Info Parameters:	
		Infusing Status=pump reported status	
		Current Pump Fluid Flow=pump reported rate	
		Pump Active Sources=pump-source-info- clinician	
		Source Parameters (primary or secondary):  Cumulative Volume Delivered=sum of "Current Segment Volume Delivered" values across all segments for the continuous delivery and any boluses, including the one just completed	
		Active Source Parameters (clinician dose):  Current Delivery Status=pump-delivery- status-transitioning	
		Program Delivery Mode=pump-program- delivery-mode-continuous	
		Source Channel Label=vendor-specific	
		Rate=bolus programmed rate	
		Dose Rate=bolus dose rate	
		Volume Programmed=bolus volume programmed	
		Current Segment Volume Delivered=bolus volume delivered since last DELIV_START	
		Cumulative Volume Delivered=bolus volume programmed	
		Volume Remaining=0	
		Time Remaining=0	

Clinical Scenario	PCD-10 Event	Parameters	Discussion
	MDC_EVT_PUMP_DELIV_	Pump Delivery Info Parameters:	
	START	Infusing Status=pump-status-infusing	
		Current Pump Fluid Flow=continuous rate	
		Pump Active Sources=pump-source-info-*	
		Active Source Parameters (primary or secondary:  Current Delivery Status=pump-delivery-	
		status-delivering	
		Program Delivery Mode=pump-program- delivery-mode-continuous	
		Source Channel Label=vendor-specific	
		Rate=continuous rate	
		Dose Rate=continuous dose rate	
		Volume Programmed=continuous volume programmed	
		Current Segment Volume Delivered=0	
		Cumulative Volume Delivered=sum of "Current Segment Volume Delivered" values across all segments for the continuous delivery and any boluses	
		Volume Remaining=continuous volume remaining	
		Time Remaining=based upon Volume Remaining and Rate	

Clinical PCD-10 Event	Parameters	Discussion
Multi-step start, followed by multi-step transition, followed by multi-step stop  MDC_EVT_PUMP_DELIV_ START  In the state of transition of tra	Pump Delivery Info Parameters: Infusing Status=pump-status-infusing Current Pump Fluid Flow=programmed rate for step 1 Pump Active Sources=pump-source-info-*  Active Source Parameters: Current Delivery Status=pump-delivery- status-delivering Program Delivery Mode=pump-program- delivery-mode-multi-step Source Channel Label=vendor-specific Rate=programmed rate for step 1 Dose Rate=programmed dose rate for step 1 Volume Programmed=volume programmed for step 1 Current Segment Volume Delivered=0 Cumulative Volume Delivered=0 Volume Remaining=volume programmed for step 1 Time Remaining=based upon Volume Remaining and Rate	The transition is handled like a rate change

Clinical Scenario	PCD-10 Event	Parameters	Discussion
	MDC_EVT_PUMP_DELIV_	Pump Delivery Info Parameters:	
	STOP	Infusing Status=pump reported status	
		Current Pump Fluid Flow=pump reported rate for step 1	
		Pump Active Sources=pump-source-info-*	
		Active Source Parameters:	
		Current Delivery Status=pump-delivery- status-transitioning	
		Program Delivery Mode=pump-program- delivery-mode-multi-step	
		Source Channel Label=vendor-specific	
		Rate=programmed rate for step 1	
		Dose Rate=programmed dose rate for step 1	
		Volume Programmed=volume programmed for step 1	
		Current Segment Volume Delivered=volume delivered since last DELIV_START	
		Cumulative Volume Delivered=sum of "Current Segment Volume Delivered" values across all segments for the delivery, including the one just completed	
		Volume Remaining=0	
		Time Remaining=0	

Clinical Scenario	PCD-10 Event	Parameters	Discussion
	MDC_EVT_PUMP_DELIV_	Pump Delivery Info Parameters:	
	START	Infusing Status=pump-status-infusing	
		Current Pump Fluid Flow=programmed rate for step 2	
		Pump Active Sources=pump-source-info-*	
		Active Source Parameters:	
		Current Delivery Status=pump-delivery- status-delivering	
		Program Delivery Mode=pump-program- delivery-mode-multi-step	
		Source Channel Label=vendor-specific	
		Rate=programmed rate for step 2	
		Dose Rate=programmed dose rate for step 2	
		Volume Programmed=volume programmed for step 2	
		Current Segment Volume Delivered=0	
		Cumulative Volume Delivered=sum of "Current Segment Volume Delivered" values across all segments for the delivery prior to this one	
		Volume Remaining=volume programmed for step 2	
		Time Remaining=based upon Volume Remaining and Rate	

Clinical Scenario	PCD-10 Event	Parameters	Discussion
	MDC_EVT_PUMP_DELIV_	Pump Delivery Info Parameters:	
	STOP	Infusing Status=pump-status-not-infusing	
		Current Pump Fluid Flow=0	
		Pump Active Sources=pump-source-info-*	
		Active Source Parameters:	
		Current Delivery Status=pump-delivery- not-delivering	
		Pump Not Delivering Reason=either pump- stopped-by-clinician or pump-stopped-not- specified	
		Program Delivery Mode=pump-program- delivery-mode-multi-step	
		Source Channel Label=vendor-specific	
		Rate=programmed rate for current step	
		Dose Rate=programmed dose rate for current step	
		Volume Programmed=volume programmed for current step	
		Current Segment Volume Delivered=volume delivered since last DELIV_START	
		Cumulative Volume Delivered=sum of "Current Segment Volume Delivered" values across all segments for the delivery, including the one just completed	
		Volume Remaining=volume remaining	
		Time Remaining=based upon Volume Remaining and Rate	

Clinical Scenario	PCD-10 Event	Parameters	Discussion
Intermittent	MDC_EVT_PUMP_DELIV_	Pump Delivery Info Parameters:	
step start,	START	Infusing Status=pump-status-infusing	
followed by intermittent step stop		Current Pump Fluid Flow=programmed rate for step n	
		Pump Active Sources=pump-source-info-*	
		Active Source Parameters:	
		Current Delivery Status=pump-delivery- status-delivering	
		Program Delivery Mode=pump-program- delivery-mode-multi-dosing	
		Source Channel Label=vendor-specific	
		Rate=programmed rate for step n	
		Dose Rate=programmed dose rate for step n	
		Volume Programmed=volume programmed for step n	
		Current Segment Volume Delivered=0	
		Cumulative Volume Delivered=sum of "Current Segment Volume Delivered" values across all segments for the delivery prior to this one	
		Volume Remaining=volume programmed for step n	
		Time Remaining=based upon Volume Remaining and Rate	

Clinical Scenario	PCD-10 Event	Parameters	Discussion
	MDC_EVT_PUMP_DELIV_	Pump Delivery Info Parameters:	
	STOP	Infusing Status=pump-status-not-infusing	
		Current Pump Fluid Flow=0	
		Pump Active Sources=pump-source-info-*	
		Active Source Parameters:	
		Current Delivery Status=pump-delivery- status-not-delivering	
		Pump Not Delivering Reason=either pump- stopped-between-doses or pump-stopped- not-specified	
		Program Delivery Mode=pump-program- delivery-mode-multi-dosing	
		Source Channel Label=vendor-specific	
		Rate=programmed rate for current step	
		Dose Rate=programmed dose rate for current step	
		Volume Programmed=volume programmed for current step	
		Current Segment Volume Delivered=volume delivered since last DELIV_START	
		Cumulative Volume Delivered=sum of "Current Segment Volume Delivered" values across all segments for the delivery, including the one just completed	
		Volume Remaining=0	
		Time Remaining=0	

Clinical Scenario	PCD-10 Event	Parameters	Discussion
Loading dose	MDC_EVT_PUMP_DELIV_	Pump Delivery Info Parameters:	
start, followed	START	Infusing Status=pump-status-infusing	
by loading dose end, followed by		Current Pump Fluid Flow=loading dose programmed rate	
start of continuous (this assumes		Pump Active Sources=pump-source-info- loading	
the pump will start at the continuous		Source Parameters (primary or secondary):	
rate once the loading dose		Cumulative Volume Delivered=0	
VTBI is		Active Source Parameters (Loading Dose):	
achieved) (NOTE: the		Current Delivery Status=pump-delivery- status-delivering	
associated with the		Program Delivery Mode=pump-program- delivery-mode-continuous	
completion of		Source Channel Label=vendor-specific	
the continuous		Rate= loading dose programmed rate	
infusion after the bolus		Dose Rate= loading dose dose rate	
completes is not shown)		Volume Programmed= loading dose volume programmed	
		Current Segment Volume Delivered=0	
		Cumulative Volume Delivered=0	
		Volume Remaining= loading dose volume programmed	
		Time Remaining=based upon Volume Remaining and Rate	

Clinical Scenario	PCD-10 Event	Parameters	Discussion
	MDC_EVT_PUMP_DELIV_	Pump Delivery Info Parameters:	
	STOP	Infusing Status=pump reported status	
		Current Pump Fluid Flow=pump reported rate	
		Pump Active Sources=pump-source-info- loading	
		Source Parameters (primary or secondary):	
		Cumulative Volume Delivered=sum of "Current Segment Volume Delivered" values across all segments for the loading dose, including the one just completed	
		Active Source Parameters (Loading Dose):	
		Current Delivery Status=pump-delivery- status-transitioning	
		Program Delivery Mode=pump-program- delivery-mode-continuous	
		Source Channel Label=vendor-specific	
		Rate= loading dose programmed rate	
		Dose Rate= loading dose dose rate	
		Volume Programmed= loading dose volume programmed	
		Current Segment Volume Delivered=loading dose volume delivered since last DELIV_START	
		Cumulative Volume Delivered=sum of "Current Segment Volume Delivered" values across all segments for the loading dose, including the one just completed	
		Volume Remaining=0	
		Time Remaining=0	

Clinical Scenario	PCD-10 Event	Parameters	Discussion
	MDC_EVT_PUMP_DELIV_	Pump Delivery Info Parameters:	
	START	Infusing Status=pump-status-infusing	
		Current Pump Fluid Flow=continuous rate	
		Pump Active Sources=pump-source-info-*	
		Active Source Parameters (primary or secondary):	
		Current Delivery Status=pump-delivery- status-delivering	
		Program Delivery Mode=pump-program- delivery-mode-continuous	
		Source Channel Label=vendor-specific	
		Rate=continuous rate	
		Dose Rate=continuous dose rate	
		Volume Programmed=continuous volume programmed	
		Current Segment Volume Delivered=0	
		Cumulative Volume Delivered=sum of "Current Segment Volume Delivered" values across all segments for the loading dose	
		Volume Remaining=continuous volume remaining	
		Time Remaining=based upon Volume Remaining and Rate	
Infusion Stopped Due to Alarm			Same as "Pause a running infusion" scenario, except that Pump Not Delivering Reason=either pump- stopped-alarming or pump-stopped-not- specified
Auto-restart after alarm resolved			e.g., occlusion resolved or AIL
resorved			Same as "Start/restart an infusion" scenario
Nurse restart after alarm resolved			Same as "Start/restart an infusion" scenario

Clinical Scenario	PCD-10 Event	Parameters	Discussion
Nurse changes VTBI			e.g., bag change, hourly check, etc.
			Same as "Pause a running infusion" case followed by "Start/restart an infusion" case
Ramp/taper	MDC_EVT_PUMP_DELIV_	Pump Delivery Info Parameters:	
start, followed by ramp/taper	START	Infusing Status=pump-status-infusing	
rate change, followed by		Current Pump Fluid Flow=programmed rate for step 1	
ramp/taper stop		Pump Active Sources=pump-source-info-*	
		Active Source Parameters:	
		Current Delivery Status=pump-delivery- status-delivering	
		Program Delivery Mode=pump-program- delivery-mode-ramp-taper	
		Source Channel Label=vendor-specific	
		Rate=programmed rate for step 1	
		Dose Rate=programmed dose rate for step 1	
		Volume Programmed=volume programmed for entire ramp/taper delivery	
		Current Segment Volume Delivered=0	
		Cumulative Volume Delivered=0	
		Volume Remaining=volume programmed for entire ramp/taper delivery	
		Time Remaining=based upon Volume Remaining and Rate	

Clinical Scenario	PCD-10 Event	Parameters	Discussion
	MDC_EVT_PUMP_DELIV_	Pump Delivery Info Parameters:	
	STOP	Infusing Status=pump reported status	
		Current Pump Fluid Flow=pump reported rate for step 1	
		Pump Active Sources=pump-source-info-*	
		Active Source Parameters:	
		Current Delivery Status=pump-delivery- status-transitioning	
		Program Delivery Mode=pump-program- delivery-mode-ramp-taper	
		Source Channel Label=vendor-specific	
		Rate=programmed rate for step 1	
		Dose Rate=programmed dose rate for step 1	
		Volume Programmed=volume programmed for entire ramp/taper delivery	
		Current Segment Volume Delivered=volume delivered since last DELIV_START	
		Cumulative Volume Delivered=sum of "Current Segment Volume Delivered" values across all segments for the delivery, including the one just completed	
		Volume Remaining=volume remaining for entire ramp/taper delivery	
		Time Remaining=based upon Volume Remaining and Rate	

Clinical Scenario	PCD-10 Event	Parameters	Discussion
	MDC_EVT_PUMP_DELIV_	based uponPump Delivery Info Parameters:	
	START	Infusing Status=pump-status-infusing	
		Current Pump Fluid Flow=programmed rate for step 2	
		Pump Active Sources=pump-source-info-*	
		Active Source Parameters:	
		Current Delivery Status=pump-delivery- status-delivering	
		Program Delivery Mode=pump-program- delivery-mode-ramp-taper	
		Source Channel Label=vendor-specific	
		Rate=programmed rate for step 2	
		Dose Rate=programmed dose rate for step 2	
		Volume Programmed=volume programmed for entire ramp/taper delivery	
		Current Segment Volume Delivered=0	
		Cumulative Volume Delivered=sum of "Current Segment Volume Delivered" values across all segments for the delivery prior to this one	
		Volume Remaining=volume remaining for entire ramp/taper delivery	
		Time Remaining=based upon Volume Remaining and Rate	

Clinical Scenario	PCD-10 Event	Parameters	Discussion
	MDC_EVT_PUMP_DELIV_	Pump Delivery Info Parameters:	
	STOP	Infusing Status=pump-status-not-infusing	
		Current Pump Fluid Flow=0	
		Pump Active Sources=pump-source-info-*	
		Active Source Parameters:	
		Current Delivery Status=pump-delivery- status-not-delivering	
		Pump Not Delivering Reason=either pump- stopped-by-clinician or pump-stopped-not- specified	
		Program Delivery Mode=pump-program- delivery-mode-ramp-taper	
		Source Channel Label=vendor-specific	
		Rate=programmed rate for step 2	
		Dose Rate=programmed dose rate for step 2	
		Volume Programmed=volume programmed for entire ramp/taper delivery	
		Current Segment Volume Delivered=volume delivered since last DELIV_START	
		Cumulative Volume Delivered=sum of "Current Segment Volume Delivered" values across all segments for the delivery, including the one just completed	
		Volume Remaining= volume remaining for entire ramp/taper delivery	
		Time Remaining= based upon Volume Remaining and Rate	
Patient ID Change	MDC_EVT_PATIENT_ID_ CHANGE	New Patient ID=PID.3	
New Weight	MDC_EVT_PATIENT_	Weight=New Patient Weight, or	e.g., when weight
or New Height or New BSA	PARAMETER_CHANGE	Body Surface Area=New Patient BSA, or	changed during an active weight-based
(same patient)		Height=New Patient Height	infusion

Clinical Scenario	PCD-10 Event	Parameters	Discussion
Switch to	MDC_EVT_PUMP_DELIV_	Pump Delivery Info Parameters:	The library-based
library-based infusion	STOP	Infusing Status=pump-status-not-infusing	infusion is considered a new delivery
(NOTE:		Current Pump Fluid Flow=0	a new derivery
events associated		Pump Active Sources=pump-source-info-*	
with the start of the non-		Active Source Parameters:	
library infusion and		Current Delivery Status=pump-delivery- status-not-delivering	
the completion of the library- based infusion are not shown)		Pump Not Delivering Reason=either pump- stopped-by-clinician or pump-stopped-not- specified	
are not snown)		Program Delivery Mode=pump-program-delivery-mode-*	
		Source Channel Label=vendor-specific	
		Rate=rate of non-library infusion	
		Dose Rate= dose rate of non-library infusion	
		Volume Programmed=volume programmed for non-library infusion	
		Current Segment Volume Delivered=volume delivered since last DELIV_START	
		Cumulative Volume Delivered=sum of "Current Segment Volume Delivered" values across all segments for the non-library delivery, including the one just completed	
		Volume Remaining=volume remaining of non-library infusion	
		Time Remaining=based upon Volume Remaining and Rate	

Clinical Scenario	PCD-10 Event	Parameters	Discussion
	MDC_EVT_PUMP_DELIV_ START	Pump Delivery Info Parameters:	
		Infusing Status=pump-status-infusing	
		Current Pump Fluid Flow=programmed rate of library-based infusion	
		Pump Active Sources=pump-source-info-*	
		Active Source Parameters:	
		Current Delivery Status=pump-delivery- status-delivering	
		Program Delivery Mode=pump-program- delivery-mode-*	
		Source Channel Label=vendor-specific	
		Rate=rate of library-based infusion	
		Dose Rate=dose rate of library-based infusion	
		Volume Programmed=volume programmed for library-based infusion	
		Current Segment Volume Delivered=0	
		Cumulative Volume Delivered=0	
		Volume Remaining=volume programmed for library-based infusion	
		Time Remaining=based upon Volume Remaining and Rate	

Clinical Scenario	PCD-10 Event	Parameters	Discussion
Switch from	MDC_EVT_PUMP_DELIV_	Pump Delivery Info Parameters:	
library-based	STOP	Infusing Status=pump-status-not-infusing	
infusion		Current Pump Fluid Flow=0	
(NOTE: events associated		Pump Active Sources=pump-source-info-*	
with the start of the library-		Active Source Parameters:	
based infusion and the		Current Delivery Status=pump-delivery- status-not-delivering	
completion of the non- library-based infusion are		Pump Not Delivering Reason=either pump- stopped-by-clinician or pump-stopped-not- specified	
not shown)		Program Delivery Mode=pump-program-delivery-mode-*	
		Source Channel Label=vendor-specific	
		Rate=rate of library infusion	
		Dose Rate= dose rate of library infusion	
		Volume Programmed=volume programmed for library infusion	
		Current Segment Volume Delivered=volume delivered since last DELIV_START	
		Cumulative Volume Delivered=sum of "Current Segment Volume Delivered" values across all segments for the library delivery, including the one just completed	
		Volume Remaining=volume remaining of library infusion	
		Time Remaining=based upon Volume Remaining and Rate	

Clinical Scenario	PCD-10 Event	Parameters	Discussion
	MDC_EVT_PUMP_DELIV_ START	Pump Delivery Info Parameters:	
		Infusing Status=pump-status-infusing	
		Current Pump Fluid Flow=programmed rate of non-library-based infusion	
		Pump Active Sources=pump-source-info-*	
		Active Source Parameters:	
		Current Delivery Status=pump-delivery- status-delivering	
		Program Delivery Mode=pump-program-delivery-mode-*	
		Source Channel Label=vendor-specific	
		Rate=rate of non-library-based infusion	
		Dose Rate=dose rate of non-library-based infusion	
		Volume Programmed=volume programmed for non-library-based infusion	
		Current Segment Volume Delivered=0	
		Cumulative Volume Delivered=0	
		Volume Remaining=volume programmed for non-library-based infusion	
		Time Remaining=based upon Volume Remaining and Rate	

## 470 X.1.2.2 Infusion Event Sample Message

## **Delivery Start Event**

(Note: Code assignments for MDC terms shown below with a code value of "0" are pending as of publication date.)

	MSH ^~\& PAT_DEVICE_PUMPVENDOR^9999990000000000000000EUI-64 PUMPVENDOR DOC_VENDOR DOC_VENDOR 20151015132107-
475	0500  ORU^R42^ORU_R01 6358051206735492253 P 2.6   AL NE  ASCII en^English^ISO639  IHE_PCD_010^IHE PCD^
	1.3.6.1.4.1.19376.1.6.4.10^ISO
	PID   HO2009002^^^IHE^PI  Hon^Charles^^^^^L Brooks^^^^^L 19610201000000-0600 M
	PV1  I 3 West ICU^3002^1
	OBR 1 AB12345^PCD-03 CD12345^HL7^ACDE48234567ABCD^EUI-64 2222^Dopamine   20151015132106-0500
480	OBX 1  70049^MDC_DEV_PUMP_INFUS_LVP_MDS^MDC 1.0.0.0       X     N0002  E0002 <sup></sup> 001221000000000000-EUI-64
	OBX 2 ST 184517^MDC_PUMP_DRUG_LIBRARY_VERSION^MDC 1.0.0.1 DL1      R
	OBX 3 CWE 0^MDC_ATTR_EVT_COND^MDC 1.0.0.2 197288^MDC_EVT_PUMP_DELIV_START^MDC     R
	OBX 4 ST 0^MDC_ATTR_EVT_SOURCE^MDC 1.0.0.3 1.1.2.0      R
405	OBX 5  70050^MDC_DEV_PUMP_INFUS_LVP_VMD^MDC 1.1.0.0       X
485	OBX 6  0^MDC_DEV_PUMP_DELIVERY_INFO^MDC 1.1.1.0       X
	OBX 7 CWE 184519^MDC_PUMP_INFUSING_STATUS^MDC 1.1.1.1 ^pump-status-infusing      R
	OBX 8 NM 0^MDC_FLOW_FLUID_PUMP_CURRENT^MDC 1.1.1.2 15.4 265266^MDC_DIM_MILLI_L_PER_HR^MDC^mL/h^mL/h^UCUM
	R
490	OBX 9 CWE 0^MDC_DEV_PUMP_ACTIVE_SOURCES^MDC 1.1.1.3 ^pump-source-info-primary      R
490	OBX 10  0^MDC_DEV_PUMP_INFUSATE_SOURCE_PRIMARY^MDC 1.1.2.0      X
	OBX 11 CWE 0^MDC_DEV_PUMP_CURRENT_DELIVERY_STATUS^MDC 1.1.2.1 ^pump-delivery-status-delivering      R OBX 12 CWE 0^MDC_DEV_PUMP_PROGRAM_DELIVERY_MODE^MDC 1.1.2.2 ^pump-program-delivery-mode-continuous      R
	OBX[12]CWe U MDC_DEV_PUMP_PROGRAM_DELIVER1_MODE MDC[1.1.2.2] pump-program-delivery-mode-continuous[[[[[]]]]] OBX[13]ST[0^MDC_DEV_PUMP_SOURCE_CHANNEL_LABEL^MDC[1.1.2.3]Primary[[[[[]]]]]
	OBX[13]310 MIDC_DEV_FOMF_3OURCE_CHANNEL_LABEL MIDC[1.1.2.3]F1MINJIJIJIN  OBX[14]NM[157784^MDC_FLOW_FLUID_PUMP^MDC[1.1.2.4 15.4 265266^MDC_DIM_MILLI_L_PER_HR^MDC^mL/h^mL/h^UCUM]]]] R
495	OBX[15]NM[157704 MIDC_LEOW_LEOID_LOWN MIDC[1.1.2.5]5.00]265619^MDC_DIM_MICRO_G_PER_KG_PER_MIN^MDC^ug/kg/min^ug/kg/min^
175	UCUM    R
	OBX 16 NM 157884^MDC_VOL_FLUID_TBI^MDC 1.1.2.6 250.0 263762^MDC_DIM_MILLI_L^MDC^mL^mL^UCUM     R
	OBX 17 NM 157993^MDC_VOL_FLUID_DELIV_TOTAL^MDC 1.1.2.7 0.0 263762^MDC_DIM_MILLI_L^MDC^mL^mL^UCUM     R
	OBX 18 NM 157872^MDC_VOL_FLUID_TBI_REMAIN^MDC 1.1.2.8 250.0 263762^MDC_DIM_MILLI_L^MDC^mL^mL^UCUM     R
500	OBX 19 NM 157916^MDC_TIME_PD_REMAIN^MDC 1.1.2.9 974 264352^MDC_DIM_MIN^MDC^min^min^UCUM     R
	OBX 20 ST 184514^MDC_DRUG_NAME_LABEL^MDC 1.1.2.10 Dopamine      R
	OBX 21 NM 157760^MDC_CONC_DRUG^MDC 1.1.2.11 1.6 264306^MDC_DIM_MILLI_G_PER_ML^MDC^mg/mL^mg/mL^UCUM     R
	OBX 22 ST 184516^MDC_PUMP_DRUG_LIBRARY_CARE_AREA^MDC 1.1.2.12 Crit Care      R
	OBX 23 NM 68063^MDC_ATTR_PT_WEIGHT^MDC 1.1.2.13 82.0 263875^MDC_DIM_KILO_G^MDC^kg^kg^UCUM     R

505